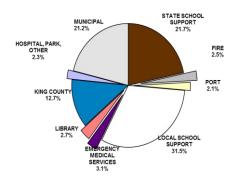
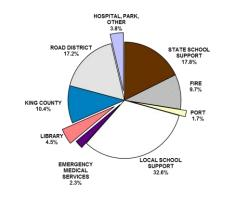
2011 **PROPERTY TAXES LEVIED IN MUNICIPALITIES**



Tax dollars

State School Support	\$660,003,924
Local School Support	957,383,061
Municipal	644,804,466
Road District	
King County	387,223,595
Port	64,747,627
Emergency Medical Services	86,864,981
Fire	75,150,054
Library	94,508,935
Hospital	35,250,845
Park and Recreation	1,882,265
Water	
Sewer	
Flood Zone	31,774,945
Ferry	1,043,648
Cemetery	
Total	\$3,040,638,346

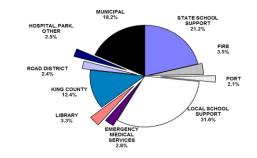
2011 **PROPERTY TAXES LEVIED IN UNINCORPORATED** AREAS



State School Support	\$89,337,497
Local School Support	163,370,812
Municipal	
Road District	86,110,612
King County	52,411,500
Port	8,765,260
Emergency Medical Services	11,757,752
Fire	48,437,600
Library	22,330,258
Hospital	11,974,963
Park and Recreation	2,520,415
Water	
Sewer	
Flood Zone	4,301,459
Ferry	141,275
Cemetery	103,909
Total	\$501,563,312

Tax dollars

2011 **PROPERTY TAXES LEVIED IN KING COUNTY**



State School Support	\$749,341,420
Local School Support	1,120,753,873
Municipal	644,804,466
Road District	86,110,612
King County	439,635,095
Port	73,512,887
Emergency Medical Services	98,622,733
Fire	123,587,654
Library	116,839,192
Hospital	47,225,808
Park and Recreation	4,402,680
Water	
Sewer	
Flood Zone	36,076,405
Ferry	1,184,924
Cemetery	103,909
Total	\$3,542,201,658

Tax dollars