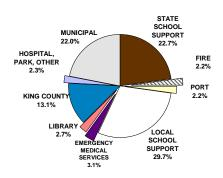
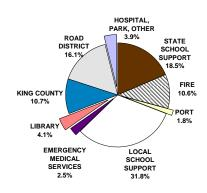
2010 PROPERTY TAXES LEVIED IN MUNICIPALITIES



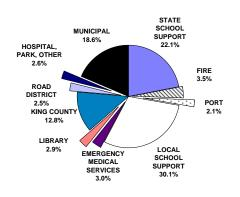
Tax dollars State School Support \$659,187,908 Local School Support 863,379,031 Municipal 638,157,661 Road District King County 380,978,726 Port 64,056,247 **Emergency Medical Services** 88,994,120 63,541,490 76,967,539 Library Hospital 34,115,941 Park and Recreation 572,384 Water Sewer Flood Zone 31,183,692 Ferry 1,033,114 Cemetery Total \$2,902,167,853

2010 PROPERTY TAXES LEVIED IN UNINCORPORATED AREAS



| | Tax dollars |
|----------------------------|---------------|
| State School Support | \$97,223,289 |
| Local School Support | 167,461,973 |
| Municipal | |
| Road District | 84,683,529 |
| King County | 56,184,934 |
| Port | 9,448,352 |
| Emergency Medical Services | 13,125,185 |
| Fire | 55,616,454 |
| Library | 21,369,202 |
| Hospital | 13,482,351 |
| Park and Recreation | 2,348,016 |
| Water | |
| Sewer | |
| Flood Zone | 4.599,632 |
| Ferry | 152,462 |
| Cemetery | 102,003 |
| Total | \$525,797,382 |

2010 PROPERTY TAXES LEVIED IN KING COUNTY



| | Tax dollars |
|----------------------------|-----------------|
| State School Support | \$756,411,197 |
| Local School Support | 1,030.841,004 |
| Municipal | 638,157,661 |
| Road District | 84,683,529 |
| King County | 437,163,660 |
| Port | 73,504,599 |
| Emergency Medical Services | 102,119,305 |
| Fire | 119,157,944 |
| Library | 98,336,741 |
| Hospital | 47,598,292 |
| Park and Recreation | 2,920,400 |
| Water | |
| Sewer | |
| Flood Zone | 35,783,324 |
| Ferry | 1,185,576 |
| Cemetery | 102,003 |
| Total | \$3,427,965,235 |