King County Superior Court Quarterly Statistical Report

First Quarter 2014

Department of Judicial Administration Prepared by: Shiquan Liao, Ph.D., Statistician

Release Date: April 20, 2014

Report #: QTR-2014-1

Table 1. Year-to-Date Filing Activity

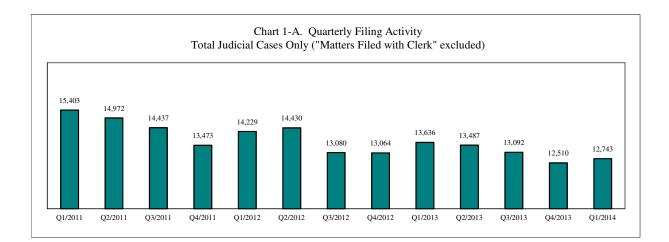
King County Superior Court

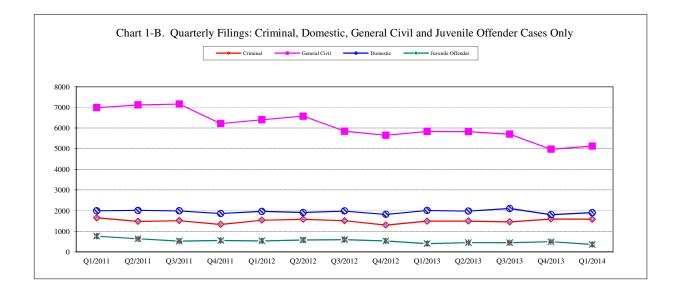
			ear-to-Date al Filing Ac	tivity (1)			14 change "increase")	% of 2014 Total	
Reporting Category	2010	2011	2012	2013	2014	Cases	Percentage	Filing (2)	
Total (incl. RALJ)									
Year-to-Date Filing	15137	15403	14229	13636	12743	-893	-8.5%		
Annual Filing	59798	58337	54834	52755					
Criminal (excl. RALJ)									
Year-to-Date Filing	1638	1655	1538	1490	1587	+97	+6.5%	12.5%	
Annual Filing	6691	5986	5942	6045					
General Civil (excl. Asbestos)									
Year-to-Date Filing	6825	6984	6400	5834	5122	-712	-12.2%	40.2%	
Annual Filing	27603	27499	24477	22347					
Asbestos Cases (civil) (3)									
Year-to-Date Filing	5	9	7	19	9	-10	-52.6%	0.1%	
Annual Filing	29	43	36	63					
Domestic									
Year-to-Date Filing	2034	1993	1961	2011	1903	-108	-5.4%	14.9%	
Annual Filing	7850	7865	7678	7897					
Probate									
Year-to-Date Filing	1275	1490	1405	1606	1501	-105	-6.5%	11.8%	
Annual Filing	5203	5417	5492	5844					
Guardianship									
Year-to-Date Filing	221	204	204	210	245	+35	+16.7%	1.9%	
Annual Filing	893	837	879	884	210	100	1101770	119 /0	
Adoption									
Year-to-Date Filing	173	163	119	115	121	+6	+5.2%	0.9%	
Annual Filing	686	688	511	483	121	10	13.270	0.970	
Paternity	000	000	511	105					
Year-to-Date Filing	332	264	334	246	197	-49	-19.9%	1.5%	
Annual Filing	1189	1039	1161	931	177	-42	-17.770	1.570	
Mental Illness	1107	1055	1101	751					
Year-to-Date Filing	730	827	888	820	876	+56	+6.8%	6.9%	
Annual Filing	3059	3506	3591	3678	870	+50	+0.0 //	0.970	
Juvenile DEP/TER	3039	3300	5591	3078					
Year-to-Date Filing	280	288	255	246	302	+56	+22.8%	2.4%	
Annual Filing	1038	1060	1050	1137	502	+30	+22.8%	2.4%	
	1038	1000	1050	1137					
Juvenile ARY/CHINS/OTHER	108	89	70	55	76	+21	+38.2%	0.6%	
Year-to-Date Filing Annual Filing	347	303	242	168	70	+21	+38.2%	0.0%	
	547	303	242	108					
Juvenile Truancy	505	(0)(451	522	200	142	26.90	2 101	
Year-to-Date Filing	595 1614	606 1350	451 1271	533 1236	390	-143	-26.8%	3.1%	
Annual Filing	1014	1550	12/1	1230					
Juvenile Offender	0.62	7(2	520	405	2(2	10	10.40	2.00	
Year-to-Date Filing	862	762	538	405	363	-42	-10.4%	2.8%	
Annual Filing	3967	3356	2496	2249					
Criminal RALJ		<i></i>	47	10	12	2		0.27	
Year-to-Date Filing	41	54	47	40	43	+3	+7.5%	0.3%	
Annual Filing	176	191	192	181					
Civil RALJ						-		· ·	
Year-to-Date Filing	18	15	12	6	8	+2	+33.3%	0.1%	
Annual Filing	64	57	63	53					
Matters Filed with Clerk ⁽⁴⁾									
Year-to-Date Filing	3782	3741	3825	3698	3818	+120	+3.2%		
Annual Filing	15586	14799	15046	13763					

(1) New filings only (based on filing date), excluding re-opened cases (unable to count), and reflecting all documents received by 04/15/2014.

(2) New filings of each reporting category as percentage of "Year-to-Date Filing".

(3) "Matters Filed with Clerk" and "Additional Filings with Clerk" are not included in the "Total".





* Note: "General Civil" is specifically defined in this report. The category of "General Civil" does <u>not</u> include the following case types: domestic, probate, guardianship, adoption, paternity, mental illness, juvenile cases (dependency, at-risk youth, child-in-need of service, civil RALJ, and tax filings that don't require judicial resources ("matters filed with clerk"). Please check the Appendix for the cause codes in the "General Civil" category.

Table 1-A. Post-Resolution Modifications (Domestic and Paternity Cases)

2012Q1 2012Q2 2012Q3 2012Q4 Year 2012 Case Location DMOD DTBA Total Туре KNT Domestic Paternity KNT Total SEA Domestic Paternity SEA Total KNT/SEA Total 2013Q1 2013Q2 2013Q3 2013Q4 Year 2013 Case DMOD DTBA Total DMOD DTBA DMOD DTBA DMOD DTBA DMOD DTBA Location Total Total Total Total Туре KNT Domestic Paternity KNT Total SEA Domestic <u>1</u>1 Paternity SEA Total KNT/SEA Total 2014Q1 2014Q2 2014Q3 2014Q4 Year 2014 Case DMOD DTBA DMOD DTBA DMOD DTBA DMOD DTBA DMOD DTBA Location Total Total Total Total Total Туре KNT Domestic Paternity KNT Total SEA Domestic Paternity SEA Total KNT/SEA Total

Based on Tracks Opened After Original Resolution Date

* DMOD = parenting plan modification track; DTBA = support modification track.

Table 2. Number of Cases Resolved and Resolution Category (%)

King County Superior Court

Reporting Category	Q2/12	Q3/12	Q4/12	Q1/13	Q2/13	Q3/13	Q4/13	Q1/14*
Total Resolutions (excl. "Matters Filed with Clerk")	15255	13962	13730	14048	14104	13836	13052	13126
Criminal (excl. RALJ): # Resolved	1477	1365	1423	1539	1388	1524	1364	1475
Resolved by Jury Trial	3.5%	3.0%	3.1%	3.8%	4.3%	3.3%	3.7%	3.9%
Resolved by Non-Jury Trial	0.6%	0.7%	1.1%	1.5%	1.2%	1.8%	1.2%	1.0%
Resolved by Guilty Plea	80.0%	79.9%	82.3%	78.8%	79.7%	79.9%	78.5%	78.9%
Dismissal	15.8%	16.0%	13.2%	15.4%	14.7%	14.8%	16.3%	16.0%
Others	0.1%	0.4%	0.4%	0.5%	0.1%	0.3%	0.3%	0.3%
General Civil: # Resolved	7295	6473	6274	6503	6402	6054	5478	5751
Resolved by Jury Trial	0.6%	0.5%	0.4%	0.5%	0.6%	0.6%	0.5%	0.4%
Resolved by Non-Jury Trial	0.3%	0.4%	0.4%	0.5%	0.4%	0.3%	0.4%	0.6%
Summary Judgment	2.3%	1.9%	1.8%	1.7%	1.8%	1.7%	1.9%	1.8%
Default/ Uncontested	44.5%	40.5%	41.5%	41.3%	41.9%	39.9%	36.6%	35.8%
Arbitration	2.1%	2.1%	2.6%	2.6%	2.4%	2.7%	2.6%	2.4%
Settlement/Dismissal	46.6%	50.9%	50.0%	49.8%	49.3%	51.3%	54.5%	51.5%
Closure by Clerk	2.9%	3.0%	2.2%	2.9%	2.5%	2.3%	2.5%	3.0%
Others	0.9%	0.8%	1.1%	0.9%	1.1%	1.2%	1.1%	4.5%
Asbestos Cases (civil): # Resolved	11	36	31	15	20	9	4	26
Resolved by Jury Trial	0.0%	0.0%	0.0%	6.7%	5.0%	0.0%	0.0%	0.0%
Resolved by Non-Jury Trial	0.0%	0.0%	0.0%	0.0%	0.0%	0.0%	0.0%	0.0%
Summary Judgment	0.0%	0.0%	0.0%	0.0%	5.0%	0.0%	0.0%	3.9%
Default/ Uncontested	0.0%	2.8%	0.0%	6.7%	5.0%	22.2%	0.0%	7.7%
Arbitration	0.0%	0.0%	0.0%	0.0%	0.0%	0.0%	0.0%	0.0%
Settlement/Dismissal	100%	16.7%	100%	53.3%	60.0%	77.8%	100%	80.8%
Closure by Clerk Others	$0.0\% \\ 0.0\%$	$\begin{array}{c} 80.6\% \\ 0.0\% \end{array}$	$0.0\% \\ 0.0\%$	33.3% 0.0%	20.0% 5.0%	$0.0\% \\ 0.0\%$	$0.0\% \\ 0.0\%$	$0.0\% \\ 0.0\%$
	1947	1929		1928	1965	2055	2023	1933
Domestic: # Resolved	-		2081					
Resolved by Trial	4.3%	4.2%	4.9%	4.5%	4.5%	3.8%	4.0%	4.2%
Default/ Uncontested	7.7%	9.5%	10.0%	9.1%	8.3%	11.1%	8.7%	8.6%
Settlement /Dismissal	86.4% 1.3%	84.8% 1.1%	84.5% 0.5%	84.9% 1.2%	86.3% 0.5%	84.7% 0.3%	$rac{86.4\%}{0.4\%}$	86.3% 0.5%
Closure by Clerk Others	0.3%	0.4%	0.3%	0.4%	0.3%	0.3%	0.4%	0.5%
	1438	1266	1336	1547	1580	1319	1333	1441
Probate: # Resolved								
Personal Rep. Appointed	72.3%	70.5%	72.8%	72.9%	66.3%	70.7%	74.6%	73.6%
Dismissal Clasura hu Clark	2.5% 0.1%	$2.0\% \\ 0.0\%$	$2.0\% \\ 0.0\%$	$1.8\% \\ 0.0\%$	5.0% 3.5%	$2.4\% \\ 0.0\%$	$1.5\% \\ 0.0\%$	1.5% 0.0%
Closure by Clerk Others	0.1% 25.0%	27.6%	25.3%	0.0% 25.4%	5.3% 25.2%	0.0% 27.0%	23.9%	0.0% 24.8%
	23.070 246	27.070	23.370	176	23.2 %	27.07/	23.970	24.870
L								
Guardian Appointed Dismissal	51.6% 48.0%	62.2% 36.9%	58.0% 42.0%	50.0% 50.0%	49.1% 50.0%	54.7% 44.8%	52.3% 47.7%	53.3% 46.3%
Closure by Clerk	48.0%	0.0%	42.0%	0.0%	0.0%	44.8% 0.0%	47.7%	40.3%
Others	0.0%	0.0%	0.0%	0.0%	0.0%	0.0%	0.0%	0.5%
	118	113	190	95	123	146	155	87
Adoption: # Resolved Resolved by Trial	0.9%	0.0%	0.0%					
Uncontested	0.9%	0.0% 3.5%	0.0% 0.0%	0.0% 9.5%	$0.8\% \\ 1.6\%$	0.7% 3.4%	$0.0\% \\ 0.7\%$	0.0% 10.3%
Settlement /Dismissal	0.9% 96.6%	5.5% 96.5%	0.0% 100%	9.3% 90.5%	95.9%	95.2%	0.7% 98.7%	10.3% 88.5%
Closure by Clerk	1.7%	0.0%	0.0%	0.0%	1.6%	0.0%	0.0%	1.2%
Others	0.0%	0.0%	0.0%	0.0%	0.0%	0.0%	0.7%	0.0%
Paternity: # Resolved	285	275	230	265	247	242	234	264
Resolved by Trial	0.0%	0.7%	0.4%	0.4%	0.8%	0.8%	1.7%	0.4%
Summary Judgment	34.7%	40.4%	49.1%	48.3%	51.4%	42.2%	49.2%	48.9%
Default/ Uncontested	29.8%	25.1%	25.2%	22.6%	23.5%	33.1%	23.9%	25.8%
Settlement/Dismissal	34.7%	33.8%	25.2%	28.7%	23.9%	24.0%	25.2%	24.6%
Closure by Clerk	0.7%	0.0%	0.0%	0.0%	0.4%	0.0%	0.0%	0.4%
Others	0.0%	0.0%	0.0%	0.0%	0.0%	0.0%	0.0%	0.0%

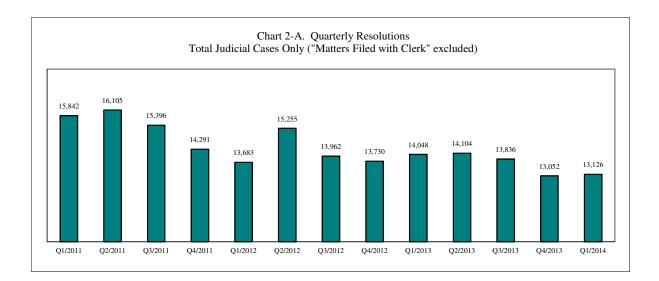
Reflecting all documents received by 04/15/2014.

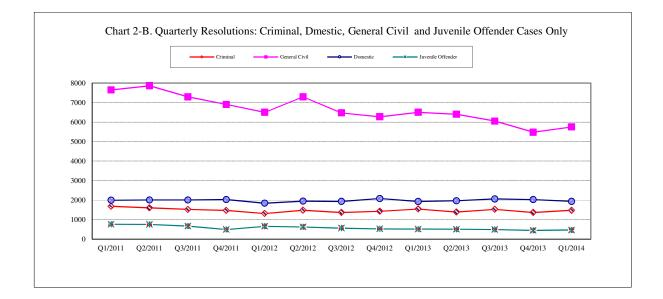
Table 2 (cont.). Number of Cases	Resolved and Resolution Category (%)
----------------------------------	--------------------------------------

King County Superior Court

Reporting Ca	itegory	Q2/12	Q3/12	Q4/12	Q1/13	Q2/13	Q3/13	Q4/13	Q1/14*
Mental Illness:	# Resolved	1078	996	844	754	893	1113	1125	859
Court Decision to Commit		57.7%	62.0%	68.3%	70.9%	70.1%	55.0%	55.2%	66.5%
Closed by Court		0.0%	0.0%	0.0%	0.0%	0.0%	0.0%	0.0%	0.2%
Dismissal		12.8%	18.8%	24.5%	22.2%	21.3%	21.5%	20.5%	21.0%
Others		29.5%	19.3%	7.2%	7.0%	8.6%	23.5%	24.3%	12.3%
Juv. DEP/TER:	# Resolved	259	273	282	294	411	251	231	298
Finding of Dependency		69.9%	62.3%	68.4%	69.7%	76.6%	74.5%	65.4%	72.2%
Dismissal		29.7%	37.7%	30.5%	29.9%	21.2%	23.5%	32.9%	27.2%
Others		0.4%	0.0%	1.1%	0.3%	2.2%	2.0%	1.7%	0.7%
Juv. ARY/CHINS/OTH	IER:# Resolved	77	56	42	62	69	45	50	68
Approve of Petition		32.5%	51.8%	50.0%	45.2%	60.9%	60.0%	56.0%	64.7%
Dismissal		66.2%	48.2%	50.0%	54.8%	37.7%	37.8%	42.0%	35.3%
Others		1.3%	0.0%	0.0%	0.0%	1.5%	2.2%	2.0%	0.0%
Juvenile Truancy:	# Resolved	347	328	192	302	226	296	336	189
Approve of Petition		15.9%	0.0%	18.8%	36.4%	40.3%	0.3%	13.4%	48.7%
Dismissal		83.9%	100%	81.3%	63.6%	59.7%	99.7%	86.6%	51.3%
Others		0.3%	0.0%	0.0%	0.0%	0.0%	0.0%	0.0%	0.0%
Juvenile Offender:	# Resolved	619	561	522	511	501	491	441	465
Resolved by Trial (Fact Fin	ding)	5.3%	3.9%	6.3%	12.0%	11.2%	6.1%	7.5%	3.9%
Resolved by Guilty Plea		42.8%	42.1%	40.8%	40.9%	36.7%	35.2%	39.5%	41.3%
Dismissal		31.7%	35.8%	37.9%	27.2%	28.5%	41.6%	32.4%	35.5%
Deferred Disposition (DDS		17.1%	15.3%	12.8%	16.6%	16.6%	14.3%	16.1%	16.8%
Others (including Deferred	Prosecution)	3.1%	3.9%	2.1%	3.3%	7.0%	0.0%	4.5%	2.6%
Criminal RALJ:	# Resolved	46	46	51	38	45	46	54	41
RALJ Decision		76.1%	56.5%	51.0%	60.5%	66.7%	58.7%	63.0%	73.2%
Dismissal		21.7%	34.8%	29.4%	34.2%	31.1%	39.1%	33.3%	24.4%
Others		2.2%	8.7%	19.6%	5.3%	2.2%	2.2%	3.7%	2.4%
Civil RALJ:	# Resolved	12	23	17	19	22	13	6	15
RALJ Decision		41.7%	52.2%	30.8%	15.8%	50.0%	61.5%	50.0%	40.0%
Dismissal		50.0%	34.8%	69.2%	84.2%	50.0%	38.5%	50.0%	46.7%
Others		8.3%	13.0%	0.0%	0.0%	0.0%	0.0%	0.0%	13.3%

* Reflecting all documents received by 04/15/2014.





* Note: "General Civil" is specifically defined in this report. The category of "General Civil" does <u>not</u> include the following case types: domestic, probate, guardianship, adoption, paternity, mental illness, juvenile cases (dependency, at-risk youth, child-in-need of service), civil RALJ, and tax filings that don't require judicial resources ("matters filed with clerk"). Please check the Appendix for the cause codes in the "General Civil" category.

Table 3. Age of Resolved Cases King County Superior Court

			Ag	ge of Cases a	at Resolution	1		
Reporting Category	Q2/12	Q3/12	Q4/12	Q1/13	Q2/13	Q3/13	Q4/13	Q1/14*
Criminal (excl. RALJ)							-	
Age (days)								
50% Cases Resolved by Day	98	106	112	120	110	116	117	118
90% Cases Resolved by Day	370	373	309	346	398	371	359	378
Comparison with Court Standard of								
90% in 4 months	58%	56%	54%	50%	54%	52%	51%	51%
98% in 6 months	73%	72%	73%	69%	69%	69%	69%	69%
100% in 9 months	84%	85%	87%	84%	82%	84%	84%	83%
General Civil ⁽¹⁾								
Age (days)								
50% Cases Resolved by Day	26	27	29	28	27	29	38	42
90% Cases Resolved by Day	498	514	504	512	515	496	484	520
Comparison with Court Standard of								
90% in 12 months	85%	84%	83%	80%	83%	83%	83%	81%
98% in 18 months	93%	92%	92%	92%	92%	93%	93%	91%
100% in 24 months	98%	97%	98%	98%	97%	97%	97%	96%
Domestic								
Age (days)								
50% Cases Resolved by Day	175	169	170	181	164	150	155	175
90% Cases Resolved by Day	378	385	391	387	380	371	379	373
Comparison with Court Standard of								
90% in 8 months	64%	64%	64%	63%	66%	67%	66%	62%
98% in 10 months	73%	72%	73%	71%	75%	84%	75%	73%
100% in 14 months	92%	93%	97%	92%	92%	94%	94%	94%
Probate								
Age (days)								
50% Cases Resolved by Day	0	0	0	0	0	0	0	0
90% Cases Resolved by Day	6	9	4	4	311	7	6	5
Comparison with Court Standard of								
90% in 8 months	98%	99%	98%	98%	89%	98%	99%	99%
98% in 18 months	99%	100%	99%	100%	91%	100%	100%	100%
100% in 36 months	100%	100%	99%	100%	94%	100%	100%	100%
Guardianship								
Age (days)								
50% Cases Resolved by Day	57	65	57	61	59	63	63	66
90% Cases Resolved by Day	207	158	166	259	342	247	172	223
Comparison with Court Standard of								
90% in 8 months	92%	90%	93%	90%	87%	90%	91%	93%
98% in 18 months	97%	97%	98%	94%	97%	97%	100%	100%
100% in 36 months	99%	99%	100%	99%	99%	98%	100%	100%
Adoption								
Age (days)								
50% Cases Resolved by Day	89	81	52	93	108	65	49	45
90% Cases Resolved by Day	270	253	206	700	863	591	215	185
Comparison with Court Standard of								
90% in 8 months	64%	88%	92%	69%	74%	74%	92%	92%
98% in 10 months	71%	93%	93%	75%	76%	75%	95%	92%
100% in 14 months	98%	97%	94%	81%	77%	78%	95%	95%
Paternity								
Age (days)								
50% Cases Resolved by Day	111	152	155	173	180	165	181	190
90% Cases Resolved by Day	285	271	272	273	296	271	300	273
Comparison with Court Standard of								
90% in 8 months	87%	82%	84%	80%	79%	63%	74%	76%
98% in 10 months	93%	93%	93%	93%	91%	76%	91%	95%
100% in 14 months	98%	99%	98%	100%	98%	98%	97%	98%

Table 3 (cont.) Age of Resolved Cases

King County Superior Court

			Age	e of Cases	at Resolution	on									
Reporting Category	Q2/12	Q3/12	Q4/12	Q1/13	Q2/13	Q3/13	Q4/13	Q1/14*							
Mental Illness**															
Age (days)															
50% Cases Resolved by Day	4	3	3	2	3	4	4	3							
90% Cases Resolved by Day	1553	182	10	9	9	333	287	10							
Juvenile DEP/TER															
Age (days)															
50% Cases Resolved by Day	98	94	104	93	188	84	101	141							
90% Cases Resolved by Day	391	432	839	487	821	218	296	446							
Comparison with Court Standard of															
90% in 8 months	84%	80%	81%	77%	56%	93%	89%	80%							
98% in 10 months	88%	83%	84%	83%	59%	94%	92%	83%							
100% in 14 months	90%	90%	86%	88%	72%	95%	94%	87%							
Juv ARY/CHINS/OTHER															
Age (days)															
50% Cases Resolved by Day	28	44	73	55	41	39	44	48							
90% Cases Resolved by Day	232	245	282	238	692	235	112	1058							
Comparison with Court Standard of															
90% in 8 months	82%	88%	85%	90%	82%	91%	94%	83%							
98% in 10 months	94%	99%	89%	93%	85%	91%	94%	86%							
100% in 14 months	99%	100%	95%	98%	87%	96%	98%	86%							
Juvenile Truancy**															
Age (days)															
50% Cases Resolved by Day	22	68	27	32	22	25	67	39							
90% Cases Resolved by Day	65	158	198	85	60	100	177	150							
Juvenile Offender															
Age (days)															
50% Cases Resolved by Day	64	69	73	83	73	78	77	71							
90% Cases Resolved by Day	173	175	258	221	243	223	217	195							
Comparison with Court Standard of															
90% in 4 months	82%	78%	75%	69%	70%	69%	71%	76%							
98% in 6 months	90%	85%	86%	85%	81%	84%	83%	88%							
100% in 9 months	94%	95%	93%	94%	91%	93%	94%	95%							
Criminal RALJ															
Age (days)															
50% Cases Resolved by Day	267	258	254	258	283	275	286	264							
90% Cases Resolved by Day	428	603	382	413	433	447	467	371							
Civil RALJ															
Age (days)															
50% Cases Resolved by Day	179	234	202	171	266	165	176	157							
90% Cases Resolved by Day	364	1018	1030	704	373	400	199	246							

* Reflecting all documents received by 04/15/2014. ** No standard yet.

Table 4. Active Pending Caseload Statistics

King County Superior Court

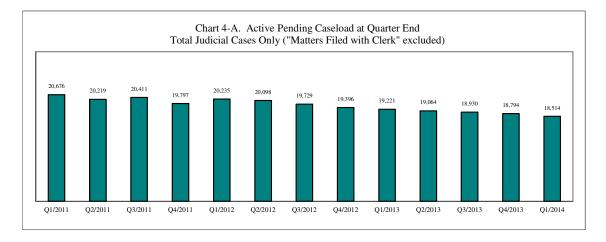
Reporting Categor	y	Q2/12	Q3/12	Q4/12	Q1/13	Q2/13	Q3/13	Q4/13	Q1/14*
Total (incl. RALJ)	*		<u>`</u>					<u>``</u>	~
Previous Pending	(+)	20235	20098	19729	19396	19221	19064	18930	18749
New Filing	(+)	14430	13080	13064	13636	13487	13092	12510	12743
Resolved	(-)	15255	13962	13730	14048	14104	13836	13052	13126
End Pending	. ,	20098	19729	19396	19221	19064	18930	18794	18514
Resolution Rate**		1.057	1.067	1.051	1.030	1.048	1.057	1.043	1.023
Criminal (excl. RALJ)									
Previous Pending	(+)	2715	2798	2860	2780	2673	2828	2752	2865
New Filing	(+)	1585	1513	1305	1490	1495	1460	1599	1587
Resolved	(-)	1477	1365	1423	1539	1388	1524	1364	1475
End Pending		2798	2860	2780	2673	2828	2752	2865	2883
Resolution Rate**		0.932	0.902	1.090	1.033	0.928	1.044	0.853	0.929
General Civil									
Previous Pending	(+)	9243	8912	8611	8431	8112	7914	8003	8003
New Filing	(+)	6576	5844	5650	5834	5827	5701	4974	5122
Resolved	(-)	7295	6473	6274	6503	6402	6054	5478	5751
End Pending		8912	8611	8431	8112	7914	8005	7844	7518
Resolution Rate**		1.109	1.108	1.110	1.115	1.099	1.062	1.101	1.123
Asbestos Cases (civil) (1)									
Previous Pending	(+)	81	81	71	76	81	80	81	92
New Filing	(+)	9	8	7	19	18	10	14	9
Resolved	(-)	11	36	31	15	20	9	4	26
End Pending		81	71	76	81	80	81	92	77
Resolution Rate**		1.212	4.500	4.429	0.789	1.111	0.900	0.286	2.889
Domestic		1.5.5.5		1.627	1150	15.00	1500	4450	1100
Previous Pending	(+)	4556	4544	4637	4458	4562	4580	4650	4486
New Filing	(+)	1913	1982	1818	2011	1979	2103	1803	1903
Resolved	(-)	1947	1929	2081	1928	1965	2055	2023	1933
End Pending		4544	4637	4458	4562	4580	4650	4486	4499
Resolution Rate**		1.018	0.973	1.145	0.959	0.998	0.977	1.122	1.016
Probate Previous Pending	(1)	579	631	655	615	696	588	650	768
New Filing	(+) (+)	1453	1262	1365	1606	1444	1352	1429	1501
Resolved	(+) (-)	1433	1262	1305	1547	1580	1352	1333	1301
End Pending	(-)	631	655	615	696	588	650	768	850
Resolution Rate**		0.990	1.003	0.979	0.963	1.094	0.976	0.933	0.960
Guardianship									
Previous Pending	(+)	276	277	274	248	279	302	310	303
New Filing	(+)	247	216	215	210	234	237	209	245
Resolved	(-)	246	222	219	176	212	232	218	214
End Pending	()	277	274	248	279	302	310	303	334
Resolution Rate**		0.996	1.028	1.019	0.838	0.906	0.979	1.043	0.873
Adoption									
Previous Pending	(+)	226	230	240	199	222	200	187	187
New Filing	(+)	122	120	149	115	101	133	134	121
Resolved	(-)	118	113	190	95	123	146	155	87
End Pending		230	240	199	222	200	187	166	200
Resolution Rate**		0.967	0.942	1.275	0.826	1.218	1.098	1.157	0.719
Paternity									
Previous Pending	(+)	456	468	448	500	479	506	500	446
New Filing	(+)	299	255	273	246	273	235	177	197
Resolved	(-)	285	275	230	265	247	242	234	264
End Pending		468	448	500	479	506	500	446	384
Resolution Rate**		0.953	1.078	0.842	1.077	0.905	1.030	1.322	1.340

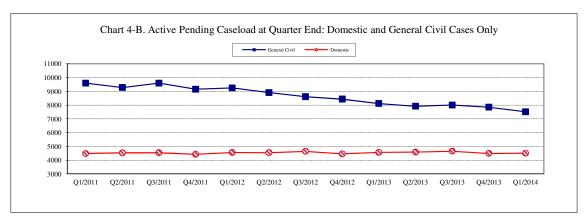
* Reflecting all documents received by 04/15/2014. ** A value of "Resolution Rate" less than one indicates the resolution pace is slower than the filing pace.

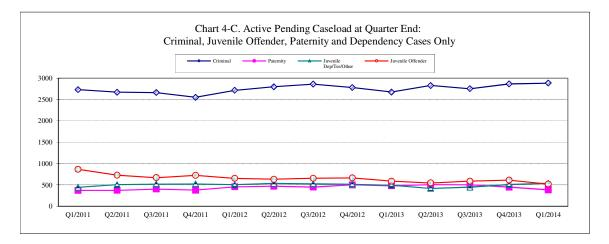
Table 4 (cont.) Active Pending Caseload Statistics King County Superior Court

Reporting Cate	egory	Q2/12	Q3/12	Q4/12	Q1/13	Q2/13	Q3/13	Q4/13	Q1/14*
Mental Illness									
Previous Pending	(+)	540	350	281	311	378	390	294	104
New Filing	(+)	883	926	894	820	904	1019	935	876
Resolved	(-)	1078	996	844	754	893	1113	1125	859
End Pending		350	281	311	378	390	294	104	119
Resolution Rate**		1.221	1.076	0.944	0.920	0.988	1.092	1.203	0.981
Juvenile DEP/TER									
Previous Pending	(+)	503	534	523	516	492	419	447	507
New Filing	(+)	271	235	289	246	302	273	282	302
Resolved	(-)	259	273	282	294	411	251	231	298
End Pending		534	523	516	492	419	447	507	537
Resolution Rate**		0.956	1.162	0.976	1.195	1.361	0.920	0.819	0.987
Juv ARY/CHINS/O'	ГНER								
Previous Pending	(+)	91	98	89	104	101	75	86	94
New Filing	(+)	77	43	52	55	37	51	58	76
Resolved	(-)	77	56	42	62	69	45	50	68
End Pending		98	89	104	101	75	86	94	105
Resolution Rate**		1.000	1.302	0.808	1.127	1.865	0.880	0.862	0.895
Juvenile Truancy									
Previous Pending	(+)	145	364	208	308	382	467	210	326
New Filing	(+)	355	19	446	533	361	10	331	390
Resolved	(-)	347	328	192	302	226	296	336	189
End Pending		364	208	308	382	467	210	326	315
Resolution Rate**		0.977	17.263	0.430	0.567	0.626	29.600	1.015	0.485
Juvenile Offender									
Previous Pending	(+)	653	631	655	663	588	546	587	612
New Filing	(+)	576	595	532	405	452	449	497	363
Resolved	(-)	619	561	522	511	501	491	441	465
End Pending		631	655	663	588	546	587	612	518
Resolution Rate**		1.075	0.943	0.981	1.262	1.108	1.094	0.887	1.281
Criminal RALJ									
Previous Pending	(+)	132	136	134	142	144	147	147	143
New Filing	(+)	47	43	55	40	48	44	48	43
Resolved	(-)	46	46	51	38	45	46	54	41
End Pending		136	134	142	144	147	147	143	146
Resolution Rate**		0.979	1.070	0.927	0.950	0.938	1.045	1.125	0.953
Civil RALJ									
Previous Pending	(+)	39	44	43	45	32	22	24	38
New Filing	(+)	17	19	14	6	12	15	20	8
Resolved	(-)	12	23	13	19	22	13	6	15
End Pending		44	43	45	32	22	24	38	29
Resolution Rate**		0.706	1.211	0.929	3.167	1.833	0.867	0.300	1.875

* Reflecting all documents received by 04/15/2014. ** A value of "Resolution Rate" less than one indicates the resolution pace is slower than the filing pace.







* Note: "General Civil" is specifically defined in this report. The category of "General Civil" does <u>not</u> include the following case types: domestic, probate, guardianship, adoption, paternity, mental illness, juvenile cases (dependency, at-risk youth, child-in-need of service), civil RALJ, and tax filings that don't require judicial resources ("matters filed with clerk"). Please check the Appendix for the cause codes in the "General Civil" category.

Table 5. Age of Pending Cases

King County Superior Court

	Age of Pending Cases and # of Cases in Each Age Interval								
Reporting Category	Q2/12	Q3/12	Q4/12	Q1/13	Q2/13	Q3/13	Q4/13	Q1/14*	
Criminal (excl. RALJ): # of Cases	2798	2860	2780	2673	2828	2752	2865	2883	
Age (days)									
Median (50 percentile)	104	110	126	116	111	117	111	110	
95 percentile	691	692	706	695	703	745	771	750	
# of Cases in Age Interval									
0 - 60 days (0 - 2 months)	928	844	760	833	889	861	867	966	
61 - 120 days (3 - 4 months)	619	676	590	546	599	568	650	581	
121 - 180 days (5 - 6 months)	362	405	422	315	382	373	366	378	
181 - 270 days (7 - 9 months)	269	330	363	324	296	346	333	328	
> 270 days (> 9 months)	620	605	645	655	662	604	649	630	
General Civil: # of Cases	8912	8611	8431	8112	7914	8005	7844	7518	
Age (days)									
Median (50 percentile)	172	188	189	179	168	165	174	172	
95 percentile	594	601	641	637	633	634	658	594	
# of Cases in Age Interval									
0 - 120 days (0 - 4 months)	3538	3148	3108	3112	3212	3230	3018	2984	
121 - 240 days (5 - 8 months)	1846	2020	1804	1710	1606	1829	1796	1965	
241 - 360 days (9 - 12 months)	1366	1327	1332	1238	1216	1151	1250	1239	
361 - 540 days (13 - 18 months)	1524	1473	1410	1333	1235	1138	1083	1089	
541 - 720 days (19 - 24 months)	422	405	487	419	373	357	378	305	
> 720 days (> 24 months)	216	238	290	300	272	300	319	206	
Asbestos Cases (civil) ⁽¹⁾ : # of Cases	81	71	76	81	80	81	92	77	
Age (days)									
Median (50 percentile)	563	410	524	388	280	264	296	351	
95 percentile	1984	1747	3168	3244	3342	2441	2533	778	
# of Cases in Age Interval									
0 - 120 days (0 - 4 months)	12	11	7	20	26	17	18	10	
121 - 240 days (5 - 8 months)	5	14	10	10	10	21	13	15	
241 - 360 days (9 - 12 months)	12	8	11	8	12	9	23	14	
361 - 540 days (13 - 18 months)	11	11	11	11	11	13	14	25	
541 - 720 days (19 - 24 months)	7	6	7	6	2	5	8	7	
> 720 days (> 24 months)	34	21	30	26	19	16	16	6	
Domestic: # of Cases	4544	4637	4458	4562	4580	4650	4486	4499	
Age (days)	110	100	125	117	116	110	107	120	
Median (50 percentile)	118	122	125	117	116 508	112	127	130	
95 percentile # of Cases in Age Interval	475	516	528	502	508	517	527	557	
0 - 120 days (0 - 4 months)	2275	2313	2158	2327	2361	2443	2181	2182	
121 - 240 days (5 - 8 months)	1193	1274	1185	1218	1128	1207	1214	1241	
241 - 360 days ($9 - 12$ months)	648	605	675	589	688	568	644	595	
361 - 540 days ($9 - 12$ months)	236	239	227	221	198	215	229	248	
> 540 days ($> 18 months$)	192	206	213	207	205	213	218	233	
Probate: # of Cases	631	655	615	<u>696</u>	588	650	768	850	
	031	055	015	070	200	050	700	050	
Age (days) Median (50 percentile)	608	605	697	559	403	415	382	418	
95 percentile	2218	605 2243	2335	559 2371	403 1970	415 2021	382 2063	418 2085	
# of Cases in Age Interval	2218	2243	2333	23/1	1970	2021	2003	2085	
0 - 120 days (0 - 4 months)	122	93	109	144	133	142	192	173	
121 - 240 days (5 - 8 months)	70	93 85	67	74	92	84	93	173	
	65	83 68	59	64	92 52	84 74	83	82	
241 - 360 days = (0 - 12 months)									
241 - 360 days (9 - 12 months) 361 - 540 days (13 - 18 months)	51	64	47	60	70	81	89	112	

Reflecting all documents received by 04/15/2014.

Table 5 (cont.). Age of Pending Cases

King County Superior Court

			Age of P	Pending Ca	ses and # o	f Cases in	Each Age l	Interval	
Reporting Cat	tegory	Q2/12	Q3/12	Q4/12	Q1/13	Q2/13	Q3/13	Q4/13	Q1/14*
Guardianship:	# of Cases	277	274	248	279	302	310	303	334
Age (days)									
Median (50 percentile)		62	73	69	73	65	76	103	83
95 percentile		538	605	543	560	474	489	575	580
# of Cases in Age Interval	4	106	170	157	170	100	100	177	100
	months) months)	186 25	169 37	157 36	172 49	199 41	190 50	166 52	198 43
	2 months)	23 31	22	21	49 24	30	30 37	32	43 30
	18 months)	22	28	21	19	18	21	31	43
2	8 months)	13	18	13	15	10	12	19	20
Adoption:	# of Cases	230	240	199	222	200	187	166	200
Age (days)									
Median (50 percentile)		145	172	271	216	151	137	155	159
95 percentile		1220	1282	1706	1393	1467	1383	1629	1526
# of Cases in Age Interval									
	months)	107	90	55	88	90	89	72	86
	months)	35	51	34	30	23	36	23	38
	2 months)	18	21	28	24	19	14	20	14
	18 months) 8 months)	25 45	20 58	21 61	27 53	28 40	19 29	19 32	24 38
	,	45 468	448	500	479	506	<u> </u>	<u> </u>	384
Paternity:	# of Cases	400	440	500	4/9	500	500	440	304
Age (days) Madian (50 paraantila)		85	95	92	102	87	106	119	91
Median (50 percentile) 95 percentile		263	235	251	294	279	305	279	320
# of Cases in Age Interval		205	235	231	294	219	305	219	520
	months)	320	291	303	262	327	309	230	237
	months)	116	138	165	176	135	147	179	112
2	2 months)	25	12	25	32	35	30	24	22
	18 months)	5	6	5	8	7	12	11	9
> 540 days (> 18	8 months)	2	1	2	1	2	2	2	4
Mental Illness:	# of Cases	350	281	311	378	390	294	104	119
Age (days)									
Median (50 percentile)		186	97	104	172	256	259	197	70
95 percentile		1334	1512	1595	1595	1680	1877	2196	546
# of Cases in Age Interval		150	1(2	101	127	70	04	47	((
	months) months)	150 42	163 27	181 93	137 134	79 95	94 37	47 12	66 10
	months)	158	27 91	93 37	107	216	163	45	43
	,	534	523	516	492	419	447	507	537
Juv DEP/TER:	# of Cases	554	525	510	492	419	44/	307	557
Age (days) Median (50 percentile)		108	150	113	135	66	77	98	88
95 percentile		878	949	1026	1116	558	610	597	593
# of Cases in Age Interval		070	,,,,	1020	1110	550	010	577	575
_	2 months)	185	137	169	155	197	182	205	213
3	4 months)	100	93	103	72	103	93	100	109
121 - 180 days (5 - 6	6 months)	46	67	39	61	37	71	65	72
181 - 270 days (7 - 9	9 months)	44	46	50	41	33	35	45	59
,	months)	159	180	155	163	49	66	92	84
Juv. ARY/CHINS/OTI	HER: # of Cases	98	89	104	101	75	86	94	105
Age (days)		-	_	_		_			
Median (50 percentile)		206	333	209	276	577	413	376	162
95 percentile		2313	2405	2444	2534	2678	2717	2809	2850
# of Cases in Age Interval	months	20	10	24	26	10	10	26	20
0 - 60 days (0 - 2	2 months)	29 11	19 10	24 17	26 7	13 5	19 12	26 9	29
61 120 days (2							17	9	15
61 - 120 days (3 - 4 121 - 180 days (5 - 6	/								11
121 - 180 days (5 - 6	6 months) 9 months)	6	7 6	5 11	6 11	4 5	1 4	43	11 5

* Reflecting all documents received by 04/15/2014.

Table 5 (cont.). Age of Pending Cases

King County Superior Court

			Age of P	ending Cas	ses and # of	f Cases in H	Each Age I	nterval	
Reporting	g Category	Q2/12	Q3/12	Q4/12	Q1/13	Q2/13	Q3/13	Q4/13	Q1/14*
Juvenile Truancy	: # of Cases	364	208	308	382	467	210	326	315
Age (days)									
Median (50 perc	entile)	69	158	67	26	68	494	167	154
95 percentile		440	606	588	673	620	971	948	1041
# of Cases in Age Inter	rval								
0 - 60 days	(0 - 2 months)	128	11	151	226	182	11	139	105
61 - 120 days	(3 - 4 months)	193	16	18	19	126	6	21	41
121 - 180 days	(5 - 6 months)	1	129	0	17	21	28	3	17
181 - 270 days	(7 - 9 months)	11	21	93	1	23	32	20	4
> 270 days	(>9 months)	31	31	46	119	115	133	143	148
Juvenile Offender	:: # of Cases	631	655	663	588	546	587	612	518
Age (days)									
Median (50 perc	entile)	59	63	77	80	76	81	74	97
95 percentile		738	800	552	681	508	545	517	581
# of Cases in Age Inter	rval								
0 - 60 days	(0 - 2 months)	320	312	265	250	219	231	267	180
61 - 120 days	(3 - 4 months)	129	155	194	114	145	151	133	121
121 - 180 days	(5 - 6 months)	49	51	81	76	51	67	79	63
181 - 270 days	(7 - 9 months)	40	25	43	63	55	47	45	59
> 270 days	(>9 months)	93	112	80	85	76	91	88	95
Criminal RALJ:	# of Cases	136	134	142	144	147	147	143	146
Age (days)									
Median (50 perce	entile)	144	139	147	160	157	144	141	147
95 percentile		510	371	400	420	392	384	391	400
# of Cases in Age Inter									
0 - 60 days	(0 - 2 months)	36	29	27	26	34	34	34	31
61 - 120 days	(3 - 4 months)	19	29	30	29	27	24	24	33
121 - 180 days	(5 - 6 months)	35	25	28	30	24	30	28	23
181 - 270 days	(7 - 9 months)	24	33	35	30	33	28	32	31
> 270 days	(>9 months)	22	18	22	29	29	31	25	28
Civil RALJ:	# of Cases	44	43	45	32	22	24	38	29
Age (days)									
Median (50 perce	entile)	147	102	134	192	88	58	84	111
95 percentile		961	837	431	376	375	231	323	334
# of Cases in Age Inter									
0 - 60 days	(0 - 2 months)	9	12	8	5	5	12	12	7
61 - 120 days	(3 - 4 months)	11	12	11	3	9	5	14	10
121 - 180 days	(5 - 6 months)	6	6	13	8	3	5	8	7
181 - 270 days	(7 - 9 months)	7	6	7	7	2	1	2	2
> 270 days	(>9 months)	11	7	6	9	3	1	2	3

* Reflecting all documents received by 04/15/2014.

Table 6. Seattle vs. Regional Justice Center (KNT): Filing, Resolution, Pending Caseload (%)

King County Superior Court

	Q1	/13	Q2	/13	Q3	/13	Q4	/13	Q1	/14
	SEA	KNT	SEA	KNT	SEA	KNT	SEA	KNT	SEA	KNT
Filings Total	64%	36%	65%	35%	66%	34%	67%	33%	63%	37%
(excl. filings with clerk)										
Criminal (excl. RALJ)	55%	45%	55%	45%	60%	40%	60%	40%	52%	48%
General Civil (excl. RALJ)	57%	43%	59%	41%	58%	42%	58%	42%	57%	43%
Domestic	63%	37%	62%	38%	65%	35%	63%	37%	64%	36%
Probate	78%	22%	79%	21%	77%	23%	80%	20%	74%	26%
Guardianship	65%	45%	60%	40%	65%	35%	65%	35%	63%	37%
Adoption	71%	29%	76%	24%	63%	37%	74%	26%	83%	17%
Paternity	52%	48%	45%	55%	49%	51%	41%	59%	49%	51%
Mental Illness	100%		100%		100%		100%		100%	
Juv. DEP/TER/Other	63%	37%	58%	42%	48%	52%	44%	56%	44%	56%
Juvenile ARY/CHINS	46%	54%	41%	59%	37%	63%	52%	48%	46%	54%
Juvenile Truancy	34%	66%	43%	57%	90%	10%	47%	53%	48%	52%
Juvenile Offender	100%		100%		100%		100%		100%	
Criminal RALJ	90%	10%	92%	8%	91%	9%	92%	8%	91%	9%
Civil RALJ	83%	17%	75%	25%	87%	13%	100%		100%	
Resolution Total	64%	36%	65%	35%	64%	36%	66%	34%	65%	35%
(excl. filings with clerk)						/ -				
Criminal (excl. RALJ)	56%	44%	56%	44%	54%	46%	59%	41%	58%	42%
General Civil (excl. RALJ)	57%	43%	59%	41%	57%	43%	59%	41%	60%	40%
Domestic	63%	37%	63%	37%	59%	41%	63%	37%	63%	37%
Probate	78%	22%	79%	21%	76%	24%	79%	21%	73%	27%
Guardianship	60%	40%	60%	40%	63%	37%	60%	40%	68%	32%
Adoption	72%	28%	74%	26%	67%	33%	69%	31%	83%	17%
Paternity	56%	44%	44%	20% 56%	40%	60%	45%	55%	45%	55%
Mental Illness	100%		100%		100%		100%		100%	
Juv. DEP/TER/Other	49%	51%	65%	35%	53%	47%	55%	45%	49%	51%
Juvenile ARY/CHINS	39%	61%	42%	58%	40%	60%	48%	52%	53%	47%
Juvenile Truancy	39%	61%	29%	71%	43%	57%	38%	62%	47%	53%
Juvenile Offender	100%		100%		100%		100%		100%	
Criminal RALJ	87%	13%	98%	2%	96%	4%	91%	9%	93%	7%
Civil RALJ	100%		82%	18%	77%	23%	83%	17%	87%	13%
	66%	34%	65%	35%	67%	33%	66%	34%	65%	35%
Pending Total (excl. filings with clerk)	00%	54 /0	05%	33 /0	01%	33 /0	00%	54 /0	05%	33 /0
Criminal (excl. RALJ)	49%	51%	50%	50%	52%	48%	54%	46%	51%	49%
General Civil (excl. RALJ)	49%	31%	70%	30%	69%	31%	69%	31%	67%	33%
Domestic	61%	39%	60%	40%	63%	37%	62%	38%	62%	38%
Probate	84%	16%	83%	17%	84%	16%	83%	17%	84%	16%
Guardianship	63%	37%	63%	37%	63%	37%	67%	33%	63%	37%
Adoption	76%	24%	03 <i>%</i> 77%	23%	75%	25%	80%	20%	80%	20%
Paternity	47%	24% 53%	47%	23% 53%	51%	49%	80% 50%	20% 50%	53%	20% 47%
Mental Illness	100%		100%		100%	49%	100%		100%	4770
Juv. DEP/TER/Other	69%	31%	61%	39%	56%	44%	49%	51%	45%	55%
Juvenile ARY/CHINS	09% 71%	29%	83%	39% 17%	30% 73%	44 <i>%</i> 27%	49% 72%	28%	43% 66%	33% 34%
			83% 53%							
Juvenile Truancy	55% 100%	45%		47%	70%	30%	60%	40%	62%	38%
Juvenile Offender	100%		100%		100%		100%		100%	
Criminal RALJ	94%	6%	92%	8%	91%	9%	91%	9% 80	90%	10%
Civil RALJ	81%	19%	77%	23%	83%	17%	92%	8%	97%	3%

Reflecting all documents received by 04/15/2014.

Category	Q3/11	Q4/11	Q1/12	Q2/12	Q3/12	Q4/12	Q1/13	Q2/13	Q3/13	Q4/13	Q1/14
Grand Total	850	1157	869	1173	1304	864	814	1182	1391	2546	1450
Judge FTE Equivalent ⁽³⁾	1.9	2.6	1.9	2.6	2.9	1.9	1.8	2.6	3.1	5.7	3.2
By Work Type											
On Trial/Hearings	552	856	367	747	695	302	408	418	561	1069	708
On Preparation	151	250	231	247	320	164	193	273	291	367	474
Other or Unspecified Activity	147	51	272	179	289	397	213	491	539	1121	268
By Case Type											
Criminal	0	14	17	28	38	17	0	19	12	283	123
Civil	487	501	266	543	468	336	395	488	531	927	444
Domestic	220	409	426	424	532	298	311	505	568	1060	656
Probate	0	0	0	0	0	0	0	0	0	0	0
Guardianship	0	0	0	0	0	0	0	0	0	0	0
Adoption	0	0	0	0	0	0	0	0	0	0	0
Paternity	0	0	0	0	0	0	0	0	0	0	0
Mental Illness	0	0	0	0	0	0	0	0	0	0	0
Juv. DEP/TER/Other	79	178	138	137	194	79	85	117	181	157	187
Juvenile Truancy	24	0	0	16	0	30	11	13	29	58	7
Juvenile Offender	39	54	23	25	74	7	12	41	69	61	33
Other or Unspecified	0	0	0	0	0	98	0	0	0	0	0
By Calendar Type											
Criminal Plea	0	14	17	28	25	17	0	19	3	274	123
Criminal Trial	0	0	0	0	13	0	0	0	0	0	0
Civil Trial	83	20	25	70	49	0	83	59	0	120	52
Individual Calendar	0	0	0	0	0	0	0	0	0	0	0
Family Law	227	405	426	432	532	298	323	523	611	1118	659
Ex Parte	312	206	133	255	332	255	157	42	394	556	207
Mental Illness	45	262	108	159	86	88	155	219	124	218	171
Juv. DEP/TER/Other	95	192	131	137	179	75	85	112	181	165	187
Juvenile CHINS/ARY	0	0	0	0	0	0	0	0	0	0	0
Juvenile Truancy	30	0	7	9	15	4	0	0	0	0	4
Juvenile Offender	39	44	23	25	74	30	12	41	78	83	38
Other or Unspecified	21	0	0	0	0	98	0	0	0	0	10
By Reason											
Congestion	159	306	125	174	86	66	155	304	668	1519	342
Medical Coverage	114	134	73	81	199	102	201	153	89	8	91
Vacation	314	603	451	524	571	421	307	324	502	809	563
Training	227	85	191	324	154	84	58	323	129	200	453
Judicial Conference	0	0	0	51	25	0	4	0	0	0	0
Others	36	27	29	15	270	192	89	79	2	10	0

Table 7. Quarterly Utilization of Pro Tem Judges/Commissioners⁽¹⁾

(1) This table is based on the time sheet for compensation

(2) Judge FTE Equivalent = # of hours / [7.5 hours/day * 20 days/month * 3 months] = # of hours/450.

The statistics on Pro Tem judge/commissioner use provide information on the external help the court has obtained in order to handle the workload. The data are collected on the time sheet for compensation (therefore it does not include unpaid volunteering or visiting judges/commissioners). The database on Pro Tem judges/commissioners is managed by the Administrative Services Department (ASD) of King County Superior Court. The Pro Tem total hours presented in this section are provided quarterly by ASD.

Table 8.	Family Law Activity
----------	---------------------

	1		1				1		1		1		1	
	3RD Q	FR, 2012	4TH Q	TR, 2012	1ST QT	R, 2013	2ND QT	FR, 2013	3RD Q	FR, 2013	4TH Q	TR, 2013	1ST Q	TR, 2014
SEATTLE	HRGS	ORDS	HRGS	ORDS	HRGS	ORDS	HRGS	ORDS	HRGS	ORDS	HRGS	ORDS	HRGS	ORDS
FAM.LAW	677	2241	410	2103	354	1883	473	1888	481	2227	458	2043	409	1984
DAILY AVG.	11	37	7	34	6	31	8	31	8	37	8	33	7	33
PATERNITY	386	1776	62	1668	55	1571	40	1434	42	1506	49	1207	97	1437
DAILY AVG.	6	29	1	27	1	26	1	24	1	25	1	20	2	24
DOM. VIOL.	285	557	183	526	204	513	238	481	250	534	211	439	252	512
DAILY AVG.	5	9	3	9	3	8	4	8	4	9	3	7	4	8
	3RD Q	FR, 2012	4TH Q	TR, 2012	1ST QT	R, 2013	2ND QT	FR, 2013	3RD Q	FR, 2013	4TH Q	TR, 2013	1ST Q	TR, 2014
KENT	HRGS	HRGS	HRGS	ORDS	HRGS	ORDS	HRGS	ORDS	HRGS	ORDS	HRGS	ORDS	HRGS	ORDS
FAM.LAW	620	1655	713	1714	730	1845	451	1635	436	1793	449	1733	382	1685
DAILY AVG.	10	27	12	28	12	30	7	27	7	29	7	28	6	28
PATERNITY	392	1313	376	1183	366	1157	144	1154	82	1227	62	1088	61	1196
DAILY AVG.	6	22	6	19	6	19	2	19	1	20	1	18	1	20
DOM. VIOL.	455	543	433	516	393	489	370	443	429	546	363	532	332	501
DAILY AVG.	7	9	7	8	6	8	6	7	7	9	6	9	5	8
	3RD Q	FR, 2012	4TH Q	TR, 2012	1ST QT	R, 2013	2ND QT	FR, 2013	3RD Q	TR, 2013	4TH Q	TR, 2013	1ST Q	TR, 2014
	HRGS	ORDS	HRGS	ORDS	HRGS	ORDS	HRGS	ORDS	HRGS	ORDS	HRGS	ORDS	HRGS	ORDS
GRAND														
TOTAL	2815	8085	2177	7710	2102	7458	1716	7035	1720	7833	1592	7042	1533	7315
OVERALL														
DAILY AVG.	46	133	36	126	34	122	28	115	28	128	26	115	25	120

The statistics on family law and Ex Parte activity are obtained directly from SCOMIS using the appropriate docket codes.

									1ST QTR, 2014		
SEATTLE	1ST QTR, 2013		2ND QT	2ND QTR, 2013		R, 2013	4TH QT	R, 2013	1ST QT	R, 2014	
	HRGS	ORDS	HRGS	ORDS	HRGS	ORDS	HRGS	ORDS	HRGS	ORDS	
ADOP/PAT	48	206	66	276	62	299	104	322	62	216	
DOM. VIOL.	6	343	5	371	5	388	9	338	9	373	
OTH. CIVIL	311	511	349	562	370	631	323	573	247	531	
DOMESTIC	727	2137	718	2256	731	2284	662	2146	532	1761	
PROB/GDN	1355	2489	1437	2420	1258	2134	1336	2430	1220	2257	
SUBTOTAL	2447	5686	2575	5885	2426	5736	2434	5809	2070	5138	
DAILY AVG.	40	93	42	96	40	94	40	95	34	84	
SEATTLE VIA											
CLERK	1ST QT	R, 2013	2ND QT	R, 2013	3RD QT	R, 2013	4TH QT	R, 2013	1ST QTR, 2014		
(starting Jan 2009)		ORDS		ORDS		ORDS		ORDS		ORDS	
ADOP/PAT		109		107		101		151		108	
DOM. VIOL.		6		9		4		5		1	
OTH. CIVIL		5581		5310		5343		4997		4871	
DOMESTIC		1183		1401		1401		1397		1325	
PROB/GDN		718		792		805		792		749	
SUBTOTAL		7597		7619		7654		7342		7054	
DAILY AVG.		125		125		125		120		116	
SEATTLE	1ST QT	R, 2013	2ND QT	R, 2013	3RD QT	R, 2013	4TH QT	R, 2013	1ST QT	R, 2014	
MAIL-IN		ORDS		ORDS		ORDS		ORDS		ORDS	
ADOP/PAT		1		3		4		0		2	
DOM. VIOL.		1		0		0		0		0	
OTH. CIVIL		135		130		167		125		159	
DOMESTIC		22		31		35		37		35	
PROB/GDN		85		74		118		65		79	
SUBTOTAL		244		238		324		227		275	
DAILY AVG.		4		4		5		4		5	

Note: Ex Parte via Clerk started in January 2009.

Table 9 (cont). Ex Parte Activity

KENT	1ST QTR, 2013		2ND QTR, 2013		3RD QTR, 2013		4TH QT	R, 2013	1ST QTR, 2014	
	HRGS	ORDS	HRGS	ORDS	HRGS	ORDS	HRGS	ORDS	HRGS	ORDS
ADOP/PAT	22	72	36	121	46	140	48	155	21	82
DOM. VIOL.	3	403	5	433	1	457	4	376	2	444
OTH. CIVIL	295	483	285	514	322	546	263	449	300	466
DOMESTIC	359	1297	370	1331	463	1620	395	1366	330	1281
PROB/GDN	406	854	421	856	457	822	468	894	444	912
SUBTOTAL	1085	3109	1117	3255	1289	3585	1178	3240	1097	3185
DAILY AVG.	18	51	18	53	21	59	19	53	18	52

KENT VIA CLERK	1ST QTR, 2013		2ND QT	R, 2013	3RD QT	R, 2013	4TH QT	R, 2013	1ST QTR, 2014	
(starting Jan 2009)		ORDS		ORDS		ORDS		ORDS		ORDS
ADOP/PAT		60		40		64		39		40
DOM. VIOL.		3		0		0		3		2
OTH. CIVIL		3376		3109		3254		3020		2813
DOMESTIC		471		509		484		479		460
PROB/GDN		266		249		256		259		293
SUBTOTAL		4176		3907		4058		3800		3608
DAILY AVG.		68		64		67		62		59
KENT	1ST QT	R, 2013	2ND QTR, 2013		3RD QT	R, 2013	4TH QT	R, 2013	1ST QT	R, 2014
MAIL-IN		ORDS		ORDS		ORDS		ORDS		ORDS
ADOP/PAT		0		0		1		0		0
DOM. VIOL.		0		0		0		0		0
OTH. CIVIL		26		43		34		25		25
DOMESTIC		19		12		11		12		14
PROB/GDN		26		37		36		27		22
SUBTOTAL		71		92		82		64		61
DAILY AVG.		1		2		1		1		1

ALL SEATTLE	1ST QTR, 2013		1ST QTR, 2013 2ND QTR, 2013		3RD QTR, 2013		4TH QT	R, 2013	1ST QTR, 2014	
AND KENT	HRGS	ORDS	HRGS	ORDS	HRGS	ORDS	HRGS	ORDS	HRGS	ORDS
GRAND										
TOTAL	3532	20884	3692	20997	3715	21440	3612	20483	3167	19322
DAILY										
AVERAGE	57.9	342.4	60.5	344.2	60.9	351.5	59.2	335.8	51.9	316.8

Note: Ex Parte via Clerk started in January 2009.

General Definition

Active Status

A case is active if it is not on suspense status (see Suspense Status).

Case

A case is defined as a filing with an assigned case number (or a case number plus a defendant connection code in pre-1990 criminal filings).

Completion

A case is completed when dispositive document is filed with the court following resolution.

Jury Trial

A hearing is reported as a jury trial if the jury is impaneled.

New Case

A new case is an original filing with new case number assigned.

Non-Jury Trial

A hearing is reported as a non-jury trial if an opening statement is made, waived, or reserved. A juvenile fact finding hearings is reported as a non-jury trial.

Pending Case

A case is defined as pending if it is unresolved and active (not in suspense).

Reactivated Case

A case returns to active status from suspense status during the reporting period.

Re-opened Cases

A case is re-opened if it has been previously completed but returns to the court for supplement or change of the original case resolution. A re-opened case does not have a new case number. Only resolved cases can be "re-opened". (Note: measurement not available as of July 1996. SCOMIS capacity may exist after conversion to DB2 in the future).

Resolution

A case is resolved if all issues in the complaint are fully adjudicated.

Suspended Case

A case is placed in suspense status from active status during the reporting period.

Suspense Status

A case is on suspense status if it is on warrant, appeal, stay, mediation, arbitration ("Deferred Prosecution" is not a suspense status, but is treated as a resolution).

Trial

A hearing set before a judge or jury in which all the issues in the case are meant to be resolved . A trial normally includes opening statements to the court or jury stating what the evidence will show, introduction of witnesses and exhibits for direct and cross examination, final arguments to the court or jury in which counsel argue both the evidence and the law, and judgment by the court or jury stating what the facts of the case are and what law applies to the facts. In a jury case, it also includes the selection of the jury. A trial can be held for one or more cases. A single trial may be held to adjudicate more than one case (as defined above).

Post-resolution Modifications

In this report, we also report the post-resolution modifications for case type 3 (domestic) and 5 (paternity). These numbers are based on the tracks (DMOD and DTBA) opened after the original resolution date (i.e., if the track beginning date is after the resolution date).

Section I. Filing Activity

Additional Filings with Clerk

Filings with clerk without assigning a SCOMIS case number. This reporting category consists of search warrants, wire taps, extradition, oaths and orders pertaining to Pro Tem judge/commissioners/Court

Reporters/Bailiffs, and other "non-case" filings as recorded under 12050 system.

Annual Filings

Total number of new case filings during the calendar year (January 1 to December 31).

Adoption Cases

This reporting category includes the following "cause-ofaction" codes within SCOMIS case type 5:

Relinquishment (REL) Termination of Parent/Child Relationship (TER) Adoption (ADP) Miscellaneous (MSC) Name Change - Confidential (CHN) Initial Pre-Placement Report Filed with Clerk (PPR)

General Civil Cases

"General Civil" cases include all civil matters other than Domestic, Probate, Guardianship, Adoption, Paternity and appeals from courts of limited jurisdiction and "Matters Filed with Clerk". "Genera civil" cases include small claims as identified by the "Small Claim Track". This reporting category includes the following "cause-of-action" codes within SCOMIS case type 2:

Administrative Law Review (ALR) Change of Name - Non-Confidential (CHN) Collection (COL) Commercial (COM) Condemnation (CON) Domestic Violence Protection (DVP) Emancipation of Minor (EOM) Foreclosure (FOR) Civil Harassment (HAR) Injunction (INJ) Other Malpractice (MAL) Medical Malpractice (MED) Meretricious Relationship (MER) Malicious Harassment (MHA) Miscellaneous (MSC) Minor Settlement (MST) - as of 10/1/96, under Guardianship Petition of Civil Commitment- Sexual Predator (PCC) Property Fairness (PFA)

Personal Injury (PIN) Property Damage (PRP) Quiet Title (QTI) Small Claims (LCA/LCI on "Small Claim Track") Seizure of Property from the Commission of a Crime (SPC) Seizure of Property Resulting from a Crime (SPR) Tort Motor Vehicle (TMV) Tort Other (TTO) Unlawful Detainer (UND) Wrongful Death (WDE) Writ of Habeas Corpus (WHC) Miscellaneous Writ (WMW) Writ of Mandamus (WRM) Writ of Restitution (WRR) Writ of Review (WRV)

Civil RALJ Cases

Civil appeals from courts of limited jurisdiction (excluding small claims as identified by the "Small Claim Track"). Civil RALJ includes the following "cause-of-action" reporting categories:

Lower Court Appeal - Civil and "Not a Small Claim" Lower Court Appeal - Infraction and "Not a Small Claim"

Note: The Civil RALJ cases are determined based on both SCOMIS "cause-of-action" code (LCA and LCI) within SCOMIS case type 2 and the "Small Claim Track".

Criminal Cases (excl. RALJ)

Adult criminal cases, excluding appeals from courts of limited jurisdiction. This reporting category includes the following crime categories within SCOMIS case type 1:

Homicide Sex Crime Robbery Assault Theft/Burglary Motor Vehicle Theft Controlled Substance Other Felony Others (Misdemeanor, Non-charge Case)

Criminal RALJ Cases

Criminal appeals from courts of limited jurisdiction. This reporting category includes all SCOMIS case type 1 cases that have an appeal from lower court field of "Yes".

Domestic Cases

This reporting category includes the following "cause-ofaction" codes within SCOMIS case type 3: Annulment – Invalidity (INV) Child Custody (CUS)

Dissolution With Children Of The Marriage (DIC) Dissolution With No Children Of The Marriage (DIN) Dissolution of Domestic Partnership – With Children (DPC) Dissolution of Domestic Partnership – With No Children (DPN) Foreign Judgment (FJU) Invalidity – Domestic Partnership (INP) Mandatory Wage Assignment (MWA) Miscellaneous (MSC) Modification (MOD) Modification – Support Only (MDS) Out-Of-State Child Custody (OSC) Parenting Plan / Child Support (PPS) Reciprocal, Respondent In-County (RIC) Reciprocal, Respondent Out-of-County (ROC) Legal Separation (SEP) Legal Separation – Domestic Partnership (SPD)

Guardianship Cases

This reporting category includes the following "cause-ofaction" codes within SCOMIS case type 4: Guardianship/Estate (G/E) Guardianship (GND) Limited Guardianship (LGD) Minor Settlement (MST)

Juvenile ARY/CHINS Cases

Juvenile dependency cases, excluding truancy cases and DEP cause code. This reporting category includes following "cause-of-action" codes within SCOMIS case type 7: Alternative Residential Placement (ARP) At-Risk Youth (ARY) Child in Need of Service (CNS)

Juvenile Dependency Cases

This reporting category includes following "cause-of-action" codes within SCOMIS case type 7: Dependency (DEP) Termination (TER) Developmental Disbility (DDP) Guardianship Foster Children (GFC) Reinstatement of Parental Rights (RPR) Extension of Foster Care (EFC) Relative Visitation (RVS)

Juvenile Offender Cases

This reporting category includes the following crime categories in SCOMIS case type 8:

Homicide Sex Crime Robbery Assault Theft/Burglary Motor Vehicle Theft Controlled Substance Other Felony Others (Misdemeanor, Non-charge Case)

Juvenile Truancy Cases

Mandatory truancy filings started on 10/01/1995. This reporting category includes the following "cause-of-action" code within SCOMIS case type 7: Truancy (TRU)

Matters Filed with Clerk

Filings with clerk (case numbers assigned), but requiring little or no judicial action. This reporting category includes the following "cause-of-action" codes within SCOMIS case type 2:

Abstract of Judgment (ABJ) Foreign Judgment (FJU) Tax Warrant (TAX) Transcripts of Judgment (TRJ)

Mental Illness Cases

This reporting category includes all "cause-of-action" codes within SCOMIS case type 6: Alcoholic Treatment (ALT)

Mental Illness - Adult (MI) Mental Illness - Juvenile (MIJ)

Paternity Cases

This reporting category includes the following "cause-ofaction" codes within SCOMIS case type 5: Modification (MOD) Paternity (PAT) Paternity/URESA/UIFSA (PUR)

Probate Cases

This reporting category includes the following "cause-ofaction" codes within SCOMIS case type 4: Absentee (ABS) Disclaimer (DSC) Estate (EST) Foreign Will (FNW) Miscellaneous (MSC) Non-Probate Notice to Creditors (NNC) Will Only (WLL)

Total Cases

New cases with case numbers assigned, excluding "Matters Filed with Clerk" and "Additional Filings with Clerk".

Year-to-Date Filings

Total number of new filings since the beginning of calendar year (January 1) to the end of reporting period.

Section II. Resolution Category

Adoption - Resolved by Trial

Court Decision after Non-Jury Trial (CDAT)

Adoption - Uncontested

Consolidated Case (CONS) Uncontested Resolution (UNDS)

Adoption - Settlement/Dismissal

Closed by Court Order after a Hearing (CLCO) Dismissal without Trial (DSM) Dismissal after Non-Jury Trial Commencement (DAT) Settled after Non-Jury Trial Commencement (SAT) Settled by Parties/Agreed Judgment (STPR)

Adoption - Closure by Clerk

Dismissal/Closure by Clerk (DSCK)

Adoption - Others

Change of Venue/Jurisdiction (CHV) Other Non-specified Resolutions

Civil - Resolved by Jury Trial Jury Verdict after Trial (JVAT)

Civil - Resolved by Non-Jury Trial Court Decision after Non-Jury Trial (CDAT)

Civil - Summary Judgment Summary Judgment (SMJG)

Civil - Default/Uncontested Consolidated Case (CONS) Default Judgment (DFJG) Uncontested Resolution (UNDS)

Civil - Arbitration Settle by Arbitration (ARBA)

Civil - Settlement/Dismissal

Closed by Court Order after a Hearing (CLCO) Dismissal after Non-Jury Trial (DAT) Dismissal after Jury Trial (DJT) Dismissal (DSM) Settled after Non-Jury Trial Commencement (SAT) Settled after Jury Trial Commencement (SJT) Settled by Parties/Agreed Judgment (STPR)

Civil - Closure by Clerk

Dismissal/Closure by Clerk (DSCK)

Civil - Others

Transferred to Federal bankruptcy Court (BANK) Change of Venue/Jurisdiction (CHV) Other Non-specified Resolutions

Civil RALJ - RALJ Decision

Court Decision to Affirm Appeal/review (CDTA) Court Decision to Modify Appeal/Review (CDTM) Court Decision to Reverse Appeal/review (CDTR)

Civil RALJ - Dismissal

Dismissal and Remand of Appeal/Review (DSRM)

Civil RALJ - Others

Other Non-specified Resolutions

Comparison with Court Standard

Percentage of cases actually falling within the Court's standard benchmark.

Court Standard

Benchmarks set by a state advisory committee and adopted by the court indicating percentage of cases to be resolved at certain age (in months, 1 month = 30 days as used in the Advisory Case Processing Time Standard as published in the Court Rule).

Court standard is based on timelines as suggested by State Advisory Committee. For a case type with no time standard, the standard for a similar case type is adopted if appropriate.

Criminal: 90% by 4 months, 98% by 6 months, 100% by 9 months.

Civil: 90% by 12 months, 98% by 18 months, 100% by 24 months.

Domestic: 90% by 8 months, 98% by 10 months, 100% by 14 months.

Probate/Guardianship: 90% by 8 months, 98% by 18 months, 100% by 36 months.

Adoption/Paternity: 90% by 8 months, 98% by 10 months, 100% by 14 months.

Mental Illness/Juvenile Truancy: No standard yet. Juvenile Dependency: 90% by 8 months, 98% by 10 months, 100% by 14 months. Juvenile Offender: 90% by 4 months, 98% by 6 months, 100% by 9 months. Criminal RALJ/Civil RALJ: 90% by 4 months, 98% by 5

Criminal - Resolved by Jury Trial

months, 100% by 6 months.

Acquittal by Jury (AQJV) Convicted - Jury Verdict after Trial (CVJV)

Criminal - Resolved by Non-Jury Trial

Acquittal by Court (AQCT) Convicted - Court Decision after Non-Jury Trial (CVCT)

Criminal - Resolved by Guilty Plea

Guilty Plea (GP) Guilty Plea after Non-Jury Trial Commencement (GPAT) Guilty Plea after Jury Trial Commencement (GPJT)

Criminal - Dismissal

Dismissal after Non-Jury Trial Commencement (DAT) Dismissal after Jury Trial Commencement (DJT) Dismissal (DSM)

Criminal - Others

Change of Venue (CHV) Consolidated Case (CONS) Continued Order of Prosecution with Completion (CTOP)* Deferred Prosecution (DFPD) Dismissal/Closure by Clerk (DSCK) Governor's warrant (GW) Not Guilty by Reason of Insanity (NGRI) Uncontested Resolution (UNDS) Waiver of Extradition (WE) Other Non-specified Resolutions

* Note: For adult criminal cases, "CTOP" does not necessarily constitute resolution. An adult criminal case with a "CTOP" as resolution code is counted as a resolved case only if a completion code exists along with the "CTOP". If the resolution code is CTOP and there is no completion code, then the case is treated as unresolved. The primary reason for combining "CTOP" with a completion code is to determine resolution for drug court cases (CTOP is entered in the SCOMIS resolution field as soon as a defendant enrolls in Drug Court). This rule on "CTOP" applies to adult criminal cases only.

Criminal RALJ - RALJ Decision Court Decision to Affirm Appeal/review (CDTA)

Court Decision to Modify Appeal/Review (CDTM) Court Decision to Reverse Appeal/review (CDTR)

Criminal RALJ - Dismissal Dismissal and Remand of Appeal/Review (DSRM)

Criminal RALJ - Others Other Non-specified Resolutions

Domestic - Resolved by Trial Court Decision after Non-Jury Trial (CDAT)

Domestic - Default/Uncontested Consolidated Case (CONS) Default Judgment (DFJG)

Uncontested Resolution (UNDS)

Domestic - Settlement/Dismissal

Settled by Arbitration (ARBA) Closed by Court Order after a Hearing (CLCO) Dismissal after Non-Jury Trial Commencement (DAT) Dismissal (DSM) Settled after Non-Jury Trial Commencement (SAT) Settled by Parties/Agreed Judgment (STPR)

Domestic - Closure by Clerk Dismissal/Closure by Clerk (DSCK)

Domestic - Others Change of Venue/Jurisdiction (CHV) Summary Judgment (SMJG) Other Non-specified Resolutions

Guardianship - Guardian Appointed Guardian Appointed (PRGA)

Guardianship - Dismissal Closed by Court Order after a Hearing (CLCO) Dismissal (DSM)

Guardianship - Closure by Clerk Dismissal/Closure by Clerk (DSCK)

Guardianship - Others

Change of Venue/Jurisdiction (CHV) Consolidated Case (CONS) Uncontested Resolution (UNDS) Other Non-specified Resolutions

Juvenile Dependency - Finding of Dependency Approved Petition (APP)

Juvenile Dependency - Dismissal Dismissal (DSM)

Juvenile Dependency - Others

Change of Venue/Jurisdiction (CHV) Consolidated Case (CONS) Transfer of Jurisdiction (TRJU) Other Non-specified Resolutions

Juvenile Offender - Resolved by Trial

Acquittal by Court (AQCT) Convicted - Court Decision after Adjudictory Hearing (CVCT)

Juvenile Offender - Resolved by Guilty Plea

Guilty Plea before Adjudictory Hearing Commencement (GP) Guilty Plea after Adjudictory Hearing Commencement (GPAT)

Juvenile Offender - Dismissal

Dismissal after Adjudictory Hearing Commencement (DAT) Dismissal (DSM)

Juvenile Offender - Others

Change of venue (CHV) Dismissal/Closure by Clerk (DSCK) Consolidated Case (CONS)

Continued Prosecution (CTOP) Decline of Jurisdiction (DECL) Uncontested Resolution (UNDS) Other Non-specified Resolutions

Juvenile Truancy - Finding of Truancy Approved Petition (APP)

Juvenile Truancy - Dismissal Dismissal (DSM)

Juvenile Truancy - Others Change of Venue (CHV) Consolidated Case (CONS) Transfer of Jurisdiction (TRJU) Other Non-specified Resolutions

Mental Illness - Court Decision to Commit Court Decision to Commit (CDTC)

Mental Illness - Closed by Court Closed by Court (CLCO)

Mental Illness - Dismissal Dismissal (DSM)

Mental Illness - Others Change of Venue/Jurisdiction (CHV) Uncontested Resolution (UNDS) Other Non-specified Resolutions

Paternity - Resolved by Trial Court Decision after Non-Jury Trial (CDAT)

Paternity - Summary Judgment Summary Judgment (SMJG)

Paternity - Default/Uncontested

Consolidated Case (CONS) Default Judgment (DFJG) Uncontested Resolution (UNDS)

Paternity - Settlement/Dismissal

Settled by Arbitration (ARBA) Closed by Court Order after a Hearing (CLCO) Dismissal after Non-Jury Trial Commencement (DAT) Dismissal (DSM) Settled after Non-Jury Trial Commencement (SAT) Settled by Partied/Agreed Judgment (STPR)

Paternity - Closure by Clerk Dismissal/Closure by Clerk (DSCK)

Paternity - Others

Change of Venue (CHV) Other Non-specified Resolutions

Percentile

Percent of cases resolved at a given age. For example, if resolved cases had a 98 percentile of 12 months, it means that 98% of the cases were resolved within the age of 12 months, or conversely 2% of the cases were resolved after 12 months, not counting suspense time.

Probate - Personal Representative Appointed

Non-Intervention Probate (NIP) Personal Representative Appointed (PRGA)

Probate - Dismissal

Closed by Court Order after a Hearing (CLCO) Dismissal (DSM)

Probate - Closure by Clerk Dismissal/Closure by Clerk (DSCK)

Probate - Others

Change of Venue (CHV) Consolidated Case (CONS) Uncontested Resolution (UNDS) Other Non-specified Resolutions

Section III. Pending Caseload

Adjustment

Adjustment made because of vacating of resolutions, or change in suspense status between two reporting period.

End Pending

Total number of pending cases at the end of reporting period.

Previous Pending

Total number of pending cases at the beginning of reporting period.

Resolution Rate

Resolution rate is defined as the ratio of number of resolutions to number of new filings (i.e., number of resolutions divided by number of new filings) during the reporting period. The resolution rate measures the relative pace of resolution in relation to the pace of new filings. A resolution rate of greater than 1 indicates the number of resolutions exceeds the number of new filings.

On-review Status

Cases that have been resolved (post-resolution) but still need court resources for periodic review and other remaining outstanding issues.

Probate (EST), Paternity (PAT) and Dependency (DEP): Resolved and not completed (paternity or dependency established, but outstanding issues remain).

Guardianship (GDN,LGD,G/E): Resolved and on tracks of G1,G2,G3,GE or GD; Minor Settlement (MST): Resolved with a future hearing date.

Section IV. Age of Pending Cases

Case Age

The age of a case is the time (number of days) since the filing date, less any suspense time if applicable.

Median Age

The median age is the time that 50% of the cases are under and 50% are above the given age. For example, if pending cases have a median age of 12 months, it means that 50% of the pending cases are within the age of 12 months, and 50%of pending cases are over 12 months. The median age is more robust to cases with extreme age values than the average age.

Suspense Time

Time (days) that a case is on suspense status before its resolution. If a case has more than one suspense between filing and resolution, the suspense time is the total from all suspenses. Time on suspense status after resolution (e.g., appeals) is not counted.

Backlogged Cases

Active pending cases with an age exceeding the courtadopted time standard for each specific case type (recommended by the State Advisory Committee, see definition for *Court Standard*).