# King County Superior Court Juvenile Offender Statistical Report

# January 2018

Department of Judicial Administration Prepared by: Shiquan Liao, Ph.D., Statistician

Release date: February 20, 2018

Report #: JO-2018-01

# Terminology

## **Age of Pending Case**

Time (days) from filing to resolution, less suspense time if applicable.

#### Age of Resolved Case

Time (days) from filing to resolution, less suspense time if applicable.

#### Filing

A juvenile offender case filed at the King County Superior Court with a new case number assigned.

#### Median Age

Half cases are less and half cases are more (the 50 percentile).

#### Pending Case

A case is defined as pending if it is unresolved and not on suspense status.

#### **Pending Caseload**

Number of pending cases at the end of reporting period.

#### Resolution

A case is resolved if all issues in the complaint are fully adjudicated.

# **Resolution Category**

Four resolution categories are used to report resolution of criminal cases: Fact-findings (CVCT, AQCT), guilty plea (GP, GPAT), dismissal (DSM, DAT), and other (all other resolution codes).

#### **Suspended Case**

A case is placed in suspense status (removing from active) during the reporting period.

### **Suspense Status**

A case is said to be on suspense status if it is on warrant or appeal.

#### Suspense Time

Time (days) a case is on suspense status.

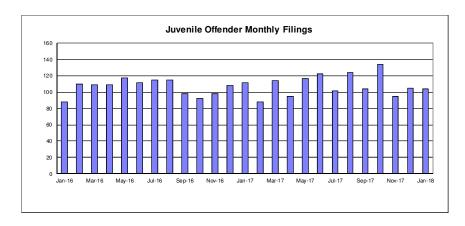
#### **DDSP – Deferred Dispositions**

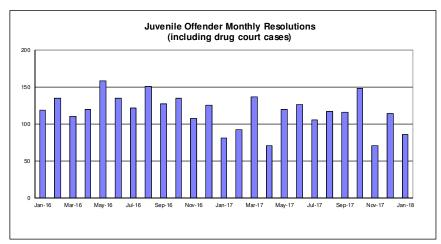
Entered – A case listed as entered means that a youth has stipulated to the facts in support of the charge and is considered adjudicated per RCW 13.4-0.127 however the court defers imposition of the disposition based on conditions being met.

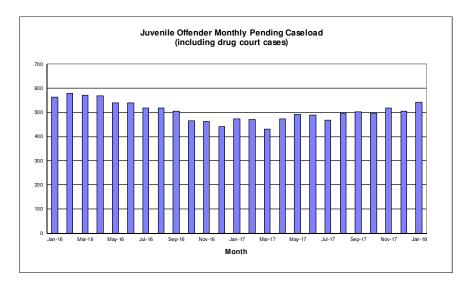
Completed by Dismissal – The youth complied with all terms of the deferred disposition conditions and the case is dismissed and charges vacated.

Completed by Order of Disposition – The youth did NOT comply with all terms of the deferred disposition and is sentenced.

Figure 1. Number of Juvenile Offender Filings, Resolutions and Pending Caseload by Month







Deferred Dispositions (DDSP) are included in the resolution commencing June 2011. Pending caseload does not include deferred disposition cases.

Table 1. Monthly Juvenile Offender New Filings

	Jan	Feb	Mar	Apr	May	Jun	Jul	Aug	Sep	Oct	Nov	Dec	Adj (3)	Monthly Average	Annual Total
All Cases 2016 2017 2018 (1)	88 111 104	110 88	109 114	109 95	117 116	111 122	115 101	115 124	98 104	92 134	98 95	108 105	(+25) (+15)	108 110	1295 1324
Felony 2016 2017 2018 (1)	42 63 56	57 42	60 67	44 52	74 75	57 52	50 68	62 76	52 55	52 84	49 51	46 49	(+18) (+12)	55 62	663 746
Misdemeanor 2016 2017 2018 (1)	41 44 42	46 42	41 39	58 41	37 36	53 61	56 28	52 43	38 39	34 40	42 42	57 53	(+6) (+3)	47 43	562 511
Other <sup>(2)</sup> 2016 2017 2018 <sup>(1)</sup>	5 4 6	7 4	8 8	6 2	6 5	1 9	9 5	1 5	8 10	6 10	7 2	5 3	(+1) (0)	6	70 67
Detention Hearings <sup>(4)</sup> 2016 2017 2018 <sup>(1)</sup>	35 20 14	37 29	28 19	20 29	27 17	23 27	21 22	18 22	18 17	19 20	25 14	15 12	(-48) (-61)	20 16	238 187

Table 2-A. Monthly Juvenile Offender Resolutions

	Jan	Feb	Mar	Apr	May	Jun	Jul	Aug	Sep	Oct	Nov	Dec	Adj (3)	Monthly Average	Annual Total
All Cases															
2016	119	135	110	120	158	135	122	151	127	141	107	125	(-143)	117	1401
2017	81	92	137	71	120	126	106	117	116	148	71	114	(-120)	98	1179
2018 (1)	86														
Felony															
2016	55	62	49	53	63	67	48	70	47	62	49	60	(-116)	47	569
2017	44	43	67	36	53	70	65	69	53	72	34	61	(-111)	46	556
2018 (1)	52														
Misdemeanor															
2016	53	65	53	51	74	62	50	78	57	44	51	51	(-33)	55	656
2017	32	38	56	26	61	47	35	43	39	61	31	46	(-10)	42	505
2018 (1)	29												` ′		
Other (2)															
2016	6	8	8	5	9	1	9	3	8	7	7	7	(+1)	7	79
2017	4	4	8	1	5	6	5	4	10	10	1	4	(+5)	6	67
2018 (1)	5												` ′		
Drug Court															
2016	5	0	0	11	12	5	15	0	15	28	0	7	(+5)	8	97
2017	1	7	6	8	1	3	1	1	14	5	5	3	(-4)	4	51
2018 (1)	0												` ´		

 $<sup>(1) \</sup>quad \text{Statistics for current month are based on all documents received by } \textbf{02/15/2018.}$ 

Drug Court cases are reported separately starting April 2001. Deferred Disposition (DDSP) is included in the resolution commencing June 2011.

<sup>(2) &</sup>quot;Other" includes "non-offenses, i.e., violations" and "TSV – Transferred for Supervision".

<sup>(3) &</sup>quot;Adj" = Year-end adjustment.

<sup>(4)</sup> Detention hearings may not resulted in charges filed. These are the "Detention Hearings" filed and closed. If charges are filed later under the same case number, then the case is reopened with a new filing date and is counted

Table 2-B. Monthly Juvenile Offender Pleas and Plea by Time of Occurrence King County Superior Court

		Jan	Feb	Mar	Apr	May	Jun	Jul	Aug	Sep	Oct	Nov	Dec
2015 Total # of Pleas *		55	33	61	43	63	42	46	38	44	38	39	49
Between Filing and Case Scheduling:	No. %	3 4%	1 3%	4 7%	9 21%	16 25%	15 36%	20 43%	18 47%	20 45%	25 66%	28 72%	32 65%
At Case Scheduling:	No.	47 87%	23 70%	53 87%	31 72%	41 65%	20 48%	24 52%	12 32%	23 52%	10 26%	9 23%	9 18%
Between Case Scheduling and F.F:	No. %	1 2%	2 6%	1 2%	1 2%	0 0%	3 7%	0 0%	4 11%	1 2%	2 5%	0 0%	1 2%
At Fact-finding: **	No. %	4 7%	7 21%	3 5%	2 5%	6 10%	4 10%	2 4%	4 11%	0 0%	1 3%	2 5%	7 14%
2016 Total # of Pleas *		42	55	39	36	58	56	40	54	43	46	38	39
Between Filing and Case Scheduling:	No. %	20 48%	15 27%	5 13%	4 11%	4 7%	6 11%	3 8%	5 9%	3 7%	3 7%	2 5%	7 18%
At Case Scheduling:	No.	16 38%	32 58%	30 77%	26 72%	47 81%	46 52%	35 87%	35 65%	36 84%	37 80%	32 84%	31 79%
Between Case Scheduling and F.F:	No. %	1 2%	5 9%	2 5%	3 8%	$0 \\ 0\%$	2 4%	$0 \\ 0\%$	4 7%	1 2%	3 7%	$0 \\ 0\%$	$0 \\ 0\%$
At Fact-finding: **	No. %	5 12%	3 5%	2 5%	3 8%	7 12%	2 4%	2 5%	10 19%	3 7%	3 7%	4 11%	1 3%
2017 Total # of Pleas *		30	26	53	20	41	51	49	43	36	57	24	42
Between Filing and Case Scheduling:	No. %	4 13%	6 23%	1 2%	1 5%	1 3%	0 0%	2 4%	1 2%	1 3%	4 7%	0 0%	0 0%
At Case Scheduling:	No.	22 73%	25 % 20 77%	49 92%	19 95%	34 83%	45 88%	4% 45 92%	39 91%	32 89%	50 88%	20 83%	37 88%
Between Case Scheduling and F.F:	No. %	0 0%	0 0%	1 2%	0 0%	5 12%	4 8%	1 2%	0	0 0%	0 0%	0 0%	5 12%
At Fact-finding: **	No. %	4 13%	0 0%	2 4%	0 0%	1 3%	2 4%	1 2%	3 7%	3 8%	3 5%	4 17%	0
2018 (1) Total # of Pleas *		35											
Between Filing and Case Scheduling:	No. %	2 6%											
At Case Scheduling:	No.	31 89%											
Between Case Scheduling and F.F:	No. %	0 0 0%											
At Fact-finding: **	% No. %	0% 2 6%											

<sup>(1)</sup> Statistics for current month are based on all documents received by 02/15/2018.

The following is the re-group of the guilty plea point of occurrence as presented in Table 2-B above:

<sup>(\*)</sup> Total number of pleas = number of guilty pleas entered in the month. This number may be slightly different than the number of GP resolutions during the same

<sup>&</sup>quot;Between Filing and Case Scheduling" = # "After Filing" + # "Between Filing and Case Setting" + # "Between Filing and Fact-finding".

"At Scheduling" = # "At Case Setting" + # "After Case Setting".

"Between Case Scheduling and F.F." = # "Between Case Setting and Fact-finding".

<sup>&</sup>quot;At Fact-finding" = # "At Fact-finding" + # "After fact-finding".

Table 2-C. Monthly Juvenile Offender Resolution Category King County Superior Court

	Jan	Feb	Mar	Apr	May	Jun	Jul	Aug	Sep	Oct	Nov	Dec	Annual (2)
All Cases													
2017 # of Resolutions	80	85	131	63	119	123	105	116	102	143	66	111	1128
Resolved by F.F. (%)	3%	0%	0%	3%	0%	1%	1%	1%	2%	0%	0%	0%	1%
Resolved by G.P. (%)	38%	31%	41%	32%	35%	42%	47%	37%	35%	40%	36%	38%	43%
Dismissed (%)	34%	44%	36%	37%	48%	33%	32%	35%	39%	40%	44%	48%	44%
Deferred Disposition (%)	21%	21%	18%	24%	13%	20%	15%	24%	14%	13%	18%	11%	6%
Other Resolutions (%)	5%	5%	6%	5%	4%	5%	5%	3%	10%	7%	2%	4%	6%
2018 (1) # of Resolutions	86												
Resolved by F.F. (%)	0%												
Resolved by G.P. (%)	41%												
Dismissed (%)	35%												
Deferred Disposition (%)	19%												
Other Resolutions (%)	6%												
Felony													
2017 # of Resolutions	44	43	67	36	53	70	65	69	53	72	34	61	556
Resolved by F.F. (%)	2%	0%	0%	3%	0%	0%	2%	1%	2%	0%	0%	0%	1%
Resolved by G.P. (%)	50%	44%	55%	44%	57%	50%	59%	41%	43%	58%	17%	49%	63%
Dismissed (%)	11%	19%	18%	17%	28%	19%	17%	22%	32%	21%	24%	31%	25%
Deferred Disposition (%)	36%	37%	27%	31%	15%	31%	23%	36%	23%	21%	56%	20%	10%
Other Resolutions (%)	0%	0%	0%	6%	0%	0%	0%	0%	0%	0%	3%	0%	0%
2018 (1) # of Resolutions	52												
Resolved by F.F. (%)	0%												
Resolved by G.P. (%)	54%												
Dismissed (%)	19%												
Deferred Disposition (%)	27%												
Other Resolutions (%)	0%												
Misdemeanor													
2017 # of Resolutions	32	38	56	26	61	47	35	43	39	61	31	46	505
Resolved by F.F. (%)	3%	0%	0%	0%	0%	2%	0%	0%	3%	0%	0%	0%	1%
Resolved by G.P. (%)	25%	18%	29%	15%	18%	34%	31%	35%	33%	25%	19%	26%	27%
Dismissed (%)	69%	76%	63%	65%	69%	60%	66%	58%	59%	69%	68%	74%	70%
Deferred Disposition (%)	3%	5%	9%	15%	13%	4%	3%	7%	5%	7%	10%	0%	2%
Other Resolutions (%)	0%	0%	0%	4%	0%	0%	0%	0%	0%	0%	3%	0%	0%
2018 (1) # of Resolutions	29												
Resolved by F.F. (%)	0%												
Resolved by G.P. (%)	24%												
Dismissed (%)	69%												
Deferred Disposition (%)	7%												
Other Resolutions (%)	0%												

 $<sup>(1) \</sup>quad \text{Statistics for current month are based on all documents received by } \textbf{02/15/2018.}$ 

#### Resolution categories:

F.F. = Convicted by Court (CVCT) or Acquittal by Court (AQCT);

G.P. = Guilty Plea before Adjudicatory Hearing (GP) or Guilty Plea after Adjudicatory Hearing Commencement (GPAT); Dismissed = Dismissal before Adjudicatory Hearing (DSM) or Dismissal after Adjudicatory Hearing Commencement (DAT); Other Resolutions = Uncontested (UNDS) or Change of Venue (CHV) or Declination of Jurisdiction (DECL) or Consolidated Case (CONS).

Drug Court cases are excluded starting April 2001. Disposition (DDSP) is included in the resolution commencing June 2011.

<sup>(2)</sup> Annual statistics are after the year-end adjustment.

Table 2-D. Age (days) of Resolved Juvenile Offender Cases (\*)

\*\*Ring County Superior Court\*\*

								_			_	
Jan	Feb	Mar	Apr	May	Jun	Jul	Aug	Sep	Oct	Nov	Dec	Annual (2)
111	125	110	100	146	120	107	151	112	112	107	110	1304
114	135	110	109	140	130	107	151	112	113	107	118	1304
118	94	80	98	117	94	84	96	69	84	78	99	91
270	260	299	297	364	389	253	315	314	313	243	319	305
90	05	121	62	110	122	105	116	102	1/12	"	111	1128
ου	00	131	03	119	123	105	110	102	143	00	111	1120
91	91	88	88	76	86	80	84	74	82	93	89	81
269	228	278	322	342	256	330	270	242	276	239	364	278
86												
00												
82												
266												
55	62	49	53	63	67	48	70	47	62	49	60	569
140	106	02	120	121	00	02	100	71	06	0.1	116	104
												104 325
2,0	2.10	2,,,	5 10	371	120	303	200	511	515	271	510	323
44	43	67	36	53	70	65	69	53	72	34	61	556
91	94	93	72	104	88	80	86	86	90	104	98	90
267	218	360	322	369	256	342	261	249	358	252	246	322
52												
90												
280												
53	65	53	51	74	62	50	78	57	44	51	51	656
					127							92 271
2/8	201	300	234	207	300	100	334	340	230	133	230	2/1
32	38	56	26	61	47	35	43	39	61	31	46	505
110	0.0	02	111	60	07	05	05	01	02	75	70	02
												83 253
29												
80												
266												
	270 80 91 269 86 82 266  55 140 270 44 91 267 52 90 280  53 105 278 32 110 271 29 80	114 135  118 94 270 260  80 85  91 91 269 228  86 82 266  55 62  140 106 270 246  44 43  91 94 267 218  52 90 280  53 65  105 98 278 281  32 38  110 98 271 252  29 80	114       135       110         118       94       80         270       260       299         80       85       131         91       91       88         269       228       278         86       82       266         55       62       49         140       106       83         270       246       299         44       43       67         91       94       93         267       218       360         52       90         280         53       65       53         105       98       88         278       281       300         32       38       56         110       98       93         271       252       245         29       80	114       135       110       109         118       94       80       98         270       260       299       297         80       85       131       63         91       91       88       88         269       228       278       322         86       82       266         55       62       49       53         140       106       83       130         270       246       299       348         44       43       67       36         91       94       93       72         267       218       360       322         52       90       280         53       65       53       51         105       98       88       91         278       281       300       254         32       38       56       26         110       98       93       111         271       252       245       236         29       80	114       135       110       109       146         118       94       80       98       117         270       260       299       297       364         80       85       131       63       119         91       91       88       88       76         269       228       278       322       342         86       82       266       322       348       391         44       43       67       36       53         91       94       93       72       104         267       218       360       322       369         52       90         280         53       65       53       51       74         105       98       88       91       114         278       281       300       254       267         32       38       56       26       61         110       98       93       111       62         271       252       245       236       223         29       80	114       135       110       109       146       130         118       94       80       98       117       94         270       260       299       297       364       389         80       85       131       63       119       123         91       91       88       88       76       86         269       228       278       322       342       256         86       82       266       266       49       53       63       67         140       106       83       130       131       90       20       270       246       299       348       391       420         44       43       67       36       53       70       70       91       94       93       72       104       88       267       218       360       322       369       256         52       90       280       53       51       74       62         105       98       88       91       114       127         278       281       300       254       267       388         32       38	114       135       110       109       146       130       107         118       94       80       98       117       94       84         270       260       299       297       364       389       253         80       85       131       63       119       123       105         91       91       88       88       76       86       80         269       228       278       322       342       256       330         86       82       2266       49       53       63       67       48         140       106       83       130       131       90       92         270       246       299       348       391       420       305         44       43       67       36       53       70       65         91       94       93       72       104       88       80         267       218       360       322       369       256       342         52       90       280         105       98       88       91       114       127       90 <t< td=""><td>114         135         110         109         146         130         107         151           118         94         80         98         117         94         84         96           270         260         299         297         364         389         253         315           80         85         131         63         119         123         105         116           91         91         88         88         76         86         80         84           269         228         278         322         342         256         330         270           86         82         276         32         63         67         48         70           140         106         83         130         131         90         92         108           270         246         299         348         391         420         305         308           44         43         67         36         53         70         65         69           91         94         93         72         104         88         80         86           267</td><td>114         135         110         109         146         130         107         151         112           118         94         80         98         117         94         84         96         69           270         260         299         297         364         389         253         315         314           80         85         131         63         119         123         105         116         102           91         91         88         88         76         86         80         84         74           269         228         278         322         342         256         330         270         242           86         82         266         49         53         63         67         48         70         47           140         106         83         130         131         90         92         108         71           270         246         299         348         391         420         305         308         314           44         43         67         36         53         70         65         69         53</td><td>114         135         110         109         146         130         107         151         112         113           118         94         80         98         117         94         84         96         69         84           270         260         299         297         364         389         253         315         314         313           80         85         131         63         119         123         105         116         102         143           91         91         88         88         76         86         80         84         74         82           269         228         278         322         342         256         330         270         242         276           86         82         266         49         53         63         67         48         70         47         62           140         106         83         130         131         90         92         108         71         96           270         246         299         348         391         420         305         308         314         313     <td>  114</td><td>  114</td></td></t<>	114         135         110         109         146         130         107         151           118         94         80         98         117         94         84         96           270         260         299         297         364         389         253         315           80         85         131         63         119         123         105         116           91         91         88         88         76         86         80         84           269         228         278         322         342         256         330         270           86         82         276         32         63         67         48         70           140         106         83         130         131         90         92         108           270         246         299         348         391         420         305         308           44         43         67         36         53         70         65         69           91         94         93         72         104         88         80         86           267	114         135         110         109         146         130         107         151         112           118         94         80         98         117         94         84         96         69           270         260         299         297         364         389         253         315         314           80         85         131         63         119         123         105         116         102           91         91         88         88         76         86         80         84         74           269         228         278         322         342         256         330         270         242           86         82         266         49         53         63         67         48         70         47           140         106         83         130         131         90         92         108         71           270         246         299         348         391         420         305         308         314           44         43         67         36         53         70         65         69         53	114         135         110         109         146         130         107         151         112         113           118         94         80         98         117         94         84         96         69         84           270         260         299         297         364         389         253         315         314         313           80         85         131         63         119         123         105         116         102         143           91         91         88         88         76         86         80         84         74         82           269         228         278         322         342         256         330         270         242         276           86         82         266         49         53         63         67         48         70         47         62           140         106         83         130         131         90         92         108         71         96           270         246         299         348         391         420         305         308         314         313 <td>  114</td> <td>  114</td>	114	114

<sup>(\*)</sup> Age = time between filing and resolution. Suspense time on warrant, diversion, appeal or stay status is excluded.

From April 2001, cases in the Drug Court are excluded in Table 2-D. Drug Court cases are excluded starting April 2001. Disposition (DDSP) is included in the resolution commencing June 2011.

7

<sup>(1)</sup> Statistics for current month are based on all documents received by 02/15/2018.

<sup>(2)</sup> Annual statistics are after the year-end adjustment.

Table 2-E. Age (days) of Resolved Juvenile Offender Cases vs. Time Standard (\*)

\*\*King County Superior Court\*

	Jan	Feb	Mar	Apr	May	Jun	Jul	Aug	Sep	Oct	Nov	Dec	Annual (1)
All Cases													
2017: # of Cases Resolved	80	85	131	<i>63</i>	119	123	105	116	102	143	66	111	1128
State Standard													
% in 0 - 4 months (goal=90%)	59%	67%	61%	64%	71%	65%	68%	61%	69%	76%	62%	68%	67%
% in 0 - 6 months (goal=98%)	80%	88%	79%	80%	81%	84%	77%	83%	86%	85%	83%	85%	82%
% in 0 - 9 months (goal=100%)	95%	98%	94%	92%	92%	97%	91%	96%	96%	94%	97%	93%	94%
2018: # of Cases Resolved	86												
State Standard													
% in 0 - 4 months (goal=90%)	74%												
% in 0 - 6 months (goal=98%)	86%												
% in 0 - 9 months (goal=100%)	96%												
Felony													
2017: # of Cases Resolved	44	43	67	36	53	70	65	69	53	72	34	61	556
State Standard													
% in 0 - 4 months (goal=90%)	57%	70%	55%	72%	60%	64%	69%	58%	64%	69%	56%	64%	64%
% in 0 - 6 months (goal=98%)	82%	91%	74%	81%	66%	84%	75%	86%	87%	78%	79%	87%	80%
% in 0 - 9 months (goal=100%)	95%	98%	91%	92%	87%	97%	86%	96%	94%	90%	97%	95%	92%
2018: # of Cases Resolved	52												
State Standard													
% in 0 - 4 months (goal=90%)	69%												
% in 0 - 6 months (goal=98%)	85%												
% in 0 - 9 months (goal=100%)	94%												
Misdemeanor													
2017: # of Cases Resolved	32	38	56	26	61	47	35	43	39	61	31	46	505
State Standard													
% in 0 - 4 months (goal=90%)	56%	61%	63%	54%	79%	62%	60%	63%	67%	80%	68%	70%	67%
% in 0 - 6 months (goal=98%)	75%	85%	81%	81%	92%	81%	77%	77%	85%	90%	87%	81%	82%
% in 0 - 9 months (goal=100%)	94%	97%	96%	96%	97%	96%	100%	95%	97%	97%	97%	89%	96%
2018: # of Cases Resolved	29												
State Standard													
% in 0 - 4 months (goal=90%)	79%												
% in 0 - 6 months (goal=98%)	86%												
% in 0 - 9 months (goal=100%)	100%												

<sup>(\*)</sup> Age = time between filing and resolution. Suspense time on warrant, appeal or stay status is excluded.

Drug Court cases are excluded starting April 2001. Disposition (DDSP) is included in the resolution commencing June 2011.

<sup>(1)</sup> Annual statistics are after the year-end adjustment.

Table 3-A. Monthly Juvenile Offender Pending Caseload (\*)

King County Superior Court

	Jan	Feb	Mar	Apr	May	Jun	Jul	Aug	Sep	Oct	Nov	Dec	Monthly Average
All Cases													
2015	611	648	646	681	658	651	610	619	614	621	598	581	628
2016	563	579	571	569	539	538	517	518	504	465	462	441	522
2017	473	469	430	472	491	488	467	496	502	498	517	504	484
2018 (1)	542												
Felony													
2015	245	254	257	289	282	277	251	243	243	248	227	239	255
2016	234	231	227	224	234	227	225	227	228	226	230	210	227
2017	230	221	213	225	250	236	240	249	254	263	269	251	242
2018 (1)	260												
Misdemeanor													
2015	285	320	305	300	285	265	265	269	248	252	233	201	269
2016	195	201	193	204	171	185	189	181	164	155	144	157	178
2017	165	176	144	167	152	163	151	160	170	149	165	172	161
2018 (1)	194												
Other													
2015	1	1	2	2	2	2	2	4	4	4	9	15	4
2016	14	13	13	14	13	13	13	11	11	10	10	7	12
2017	7	7	7	8	8	10	11	12	11	11	11	11	10
2018 (1)	12												
Drug Court													
2015	80	73	82	90	89	107	92	103	119	117	129	126	101
2016	120	134	138	127	121	113	90	99	101	74	78	67	105
2017	71	65	66	72	81	79	65	75	67	75	72	70	72
2018 (1)	76												

<sup>(\*)</sup> The pending caseload is total number of active cases, excluding cases on warrant/appeal/stay status.

Table 3-B. Month-to-Month Change (%) in Juvenile Offender Pending Caseload (\*) King County Superior Court

	Jan	Feb	Mar	Apr	May	Jun	Jul	Aug	Sep	Oct	Nov	Dec
All Cases												
2015	-9.7%	+6.1%	-0.3%	+5.4%	-3.4%	-1.1%	-6.3%	+1.5%	-0.8%	+1.1%	-3.7%	-2.8%
2016	-3.1%	+2.8%	-1.4%	-0.4%	-5.3%	-0.2%	-3.9%	+0.2%	-2.7%	-7.7%	-0.6%	-4.5%
2017	+7.3%	-0.8%	-8.3%	+9.8%	+4.0%	-0.6%	-4.3%	+6.2%	+1.2%	-0.8%	+3.8%	-2.5%
2018 (1)	+7.5%											
Felony												
2015	-10.6%	+3.7%	+1.2%	+12.5%	-2.4%	-1.8%	-9.4%	-3.2%	+0.0%	+2.1%	-8.5%	+5.3%
2016	-2.1%	-1.3%	-1.7%	-1.3%	+4.5%	-3.0%	-0.9%	+0.9%	+0.4%	-0.9%	+1.8%	-8.7%
2017	+9.5%	-3.9%	-3.6%	+5.6%	+11.1%	-5.6%	+1.7%	+3.8%	+2.0%	+3.5%	+2.3%	-6.7%
2018 (1)	+3.6%											
Misdemeanor												
2015	-8.7%	+12.1%	-4.7%	-1.6%	-5.0%	-7.0%	0.0%	+1.5%	-7.8%	+1.6%	-7.5%	-13.7%
2016	-3.0%	+3.1%	-4.0%	+5.7%	-16.2%	+8.2%	+2.2%	-4.2%	-9.4%	-5.5%	-7.1%	+9.0%
2017	+5.1%	+6.7%	-18.2%	+16.0%	-9.0%	+7.2%	-7.4%	+6.0%	+6.3%	-12.4%	+10.7%	+4.2%
2018 (1)	+12.8%											

<sup>(\*)</sup> The pending caseload is total number of active cases, excluding cases on warrant/appeal/stay status.

Drug Court cases are excluded starting April 2001. Deferred disposition cases are not included in the pending caseload.

Statistics for current month are based on all documents received by 02/15/2018.
 Deferred disposition cases are not included in the pending caseload.

<sup>(1)</sup> Statistics for current month are based on all documents received by 02/15/2018.

Table 3-C. Age (days) of Pending Juvenile Offender Cases (excluding drug court cases, and suspense time subtracted)

King County Superior Court

	Jan	Feb	Mar	Apr	May	Jun	Jul	Aug	Sep	Oct	Nov	Dec
All Cases **												
2017: # of Pending Cases	402	404	364	400	410	409	402	421	435	423	445	434
Median Age (days)	74	77	69	69	72	68	68	69	74	70	72	80
# of cases within 0 - 2 mo.	170	167	166	179	179	189	186	189	179	190	192	161
# of cases within 3 - 4 mo.	108	101	81	105	110	108	104	110	130	111	121	131
# of cases within 5 - 6 mo.	58	60	53	46	48	45	52	59	60	60	68	69
# of cases within $7 - 9$ mo.	38	41	33	38	38	30	29	33	35	41	39	49
# of cases $> 9$ mo.	28	35	31	32	35	37	31	30	31	21	25	24
2018: # of Pending Cases	466											
Median Age (days)	90											
# of cases within 0 - 2 mo.	176											
# of cases within 3 - 4 mo.	122											
# of cases within 5 - 6 mo.	79											
# of cases within $7 - 9$ mo.	55											
# of cases $> 9$ mo.	34											
Felony												
2017: # of Pending Cases	230	221	213	225	250	236	240	249	254	263	269	251
Median Age (days)	76	85	66	68	65	73	69	60	68	63	70	80
# of cases within 0 - 2 mo.	96	89	98	106	114	104	108	125	108	124	120	83
# of cases within 3 - 4 mo.	61	44	45	52	65	71	66	55	76	74	76	89
# of cases within 5 - 6 mo.	35	38	27	21	30	22	35	40	36	33	41	45
# of cases within $7 - 9$ mo.	23	29	25	26	18	14	16	14	18	23	24	26
# of cases > 9 mo.	15	21	18	20	23	25	15	15	16	9	8	8
2018: # of Pending Cases	260											
Median Age (days)	94											
# of cases within 0 - 2 mo.	92											
# of cases within 3 - 4 mo.	77											
# of cases within 5 - 6 mo.	48											
# of cases within 7 – 9 mo.	28											
# of cases > 9 mo.	15											
Misdemeanor												
2017: # of Pending Cases	165	176	144	167	152	163	151	160	170	149	165	172
Median Age (days)	69	69	71	69	80	50	61	73	74	80	72	73
# of cases within 0 - 2 mo.	74	78	68	71	63	83	75	62	74	65	72	73 78
# of cases within 3 - 4 mo.	47	57	36	53	45	35	36	53	51	36	45	42
# of cases within 5 - 4 mo. # of cases within 5 - 6 mo.	23	22	26	25	18	23	17	33 17	22	25	24	22
# of cases within 7 – 9 mo.	15	12	8	12	20	16	13	19	17	17	14	20
# of cases > 9 mo.	6	7	6	6	6	6	10	9	9	6	11	10
2018: # of Pending Cases	194											
Median Age (days)	73											
# of cases within 0 - 2 mo.	83											
# of cases within 3 - 4 mo.	45											
# of cases within 5 - 6 mo.	31											
# of cases within 7 – 9 mo.	13											
# of cases > 9 mo.	12											

<sup>(\*)</sup> Age = time between filing and the end of the month. Suspense time on warrant, appeal or stay status is excluded. From April 2001, cases in the Drug Court are excluded in Table 3-C.

<sup>\*\*</sup> Drug Court cases are excluded starting April 2001. Deferred disposition cases are not included in the pending caseload.

Table 3-D. Statistics on Deferred Disposition (DDSP) and Drug Court King County Superior Court

	03/17	04/17	05/17	06/17	07/17	08/17	09/17	10/17	11/17	12/17	01/18
DDSP											
Entered	23	15	16	24	16	28	14	19	12	12	12
Completed by Dismissal*	15	11	18	21	16	23	16	12	11	8	8
Completed by Order of Disposition**	3	4	4	2	6	6	0	5	2	7	7
Completed Total	18	15	22	23	22	29	16	17	13	15	15
Pending Completion	191	187	186	190	178	185	180	189	189	192	192
Drug Court											
Referred	38	28	19	33	13	8	3	2	3	1	1
Enrolled (opt-in)	5	4	5	1	2	2	0	15	1	5	5
Resolved	6	8	1	3	1	1	14	5	5	3	3
Active in Drug Court	66	72	81	24	65	75	67	75	72	70	70

<sup>\*</sup> completed by docket code "ORDSMWP" and "ORDSDD". \*\* completed by docket codes "ORD" and "ORRDDS".

<sup>\*\*\*</sup> at the time of this report.

Table 4. Number of Post-sentencing (completion) Hearings

\*King County Superior Court\*

Month	Adjudication Hearing	Financial Review Hearing	Motion Hearing	Review Hearing	Sentence Violation Hearing	Month Total
07/2015	1	5	17	9	40	72
08/2015	0	1	15	7	33	56
09/2015	0	2	11	9	18	40
10/2015	0	0	11	7	42	60
11/2015	0	0	11	3	25	39
12/2015	0	4	8	4	23	39
01/2016	0	0	11	1	25	37
02/2016	0	1	17	3	27	48
03/2016	0	2	18	3	15	38
04/2016	0	6	16	6	24	52
05/2016	0	0	10	2	24	36
06/2015	1	1	15	5	25	47
07/2016	0	3	13	3	14	33
08/2016	0	2	5	1	20	28
09/2016	0	3	11	2	12	28
10/2016	0	1	11	1	23	36
11/2016	0	3	11	5	16	35
12/2016	0	2	15	7	12	36
01/2017	0	0	12	9	13	34
02/2017	0	2	6	3	22	33
03/2017	2	2	20	7	22	53
04/2017	0	0	8	6	19	33
05/2017	0	7	11	4	17	39
06/2017	0	0	21	6	27	54
07/2017	0	1	13	3	17	34
08/2017	0	6	11	3	17	37
09/2017	0	2	26	7	13	48
10/2017	0	1	7	9	14	31
11/2017	0	0	5	7	16	28
12/2017	0	2	10	4	9	25
01/2018	0	1	6	4	17	28

