





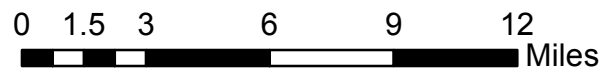
Percent of Homeowners without Mortgages Who Pay More Than 30% of Income for Housing, by Health Reporting Area, King County, 5 -year Average 2007-2011

Legend

Percent

-  19.5% - 26.3%
-  14.5% - 19.4%
-  11.3% - 14.4%
-  8.9% - 11.2%

King County average: 16.2%



Percent = For homeowners without mortgages for whom housing costs can be determined, the percent paying 30% or more of household income for housing

Source: US Census Bureau, American Community Survey 2007-2011, Table B25091
 Produced by: Public Health-Seattle & King County
 Assessment, Policy Development & Evaluation
 4/11/2013

