

## STD Case Counts Table 1: King County STD morbidity<sup>§</sup> 2016Q3 YTD 2017Q3 YTD Gonorrhea (GC) GC: MSM\* **Urethral GC** Rectal GC Pharyngeal GC GC: Women^ GC: MSW^+ Chlamydia (CT) CT: MSM **Urethral CT** Rectal CT CT: Women^ CT: MSW^ Syphilis‡ Primary and secondary Early latent Late + unk duration Early syphilis: MSM Early syphilis: Women E syphilis: MSW Congenital syphilis § 54 cases of GC, CT & syphilis reported in transgender persons in YTD 2017

## **Trends in STD Morbidity**

^ Genital tract infection

‡ Total cases (all stages)

Men who have sex with men

Men who have sex with women

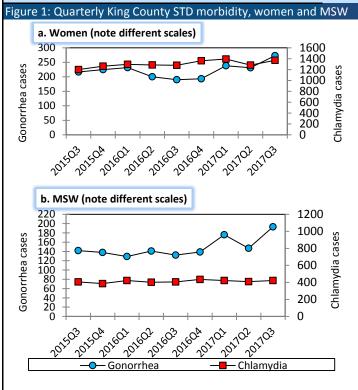
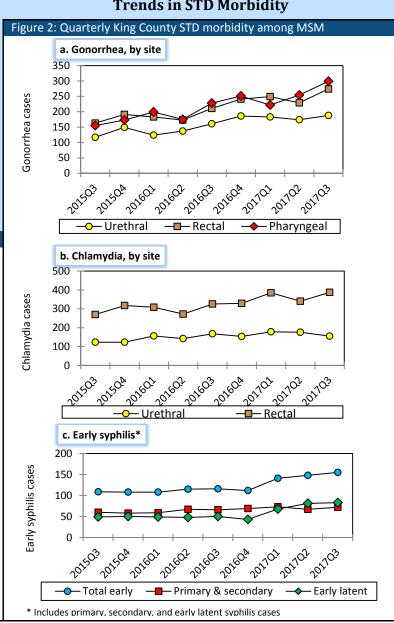


Table 2: King County newly diagnosed HIV cases*							
		2016		2017			
	2016Q2	YTD	2017Q2	YTD			
Total^	53	113	56	107			
MSM	32	76	39	65			
Women	8	13	10	25			
MSW	4	10	0	3			
Transgender**	1	1	0	0			

<sup>\*</sup> Data shown for prior quarter due to reporting delay

## Trends in STD Morbidity

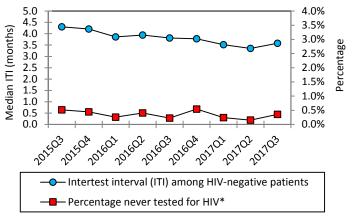


<sup>^</sup> Column may not equal total due to missing sexual preference data

<sup>\*\*</sup>Transgender identity relies on review of information documented in medical records and obtained through Partner Services Interviews. Data presented here are a potential undercount



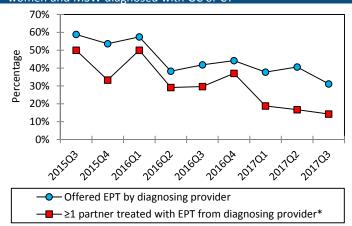
Figure 3: HIV testing among PHSKC STD Clinic patients, MSM (note different scales)



<sup>\*</sup> Denominator includes patients who reported never testing or negative/unknown results

HIV testing should be performed annually on low-risk MSM and quarterly on high-risk MSM<sup>a</sup>.

Figure 5: Expedited Partner Therapy (EPT) among King County women and MSW diagnosed with GC or CT



All women and MSW diagnosed with gonorrhea or chlamydia should be offerred EPT by their diagnosing provider.

## Footnotes:

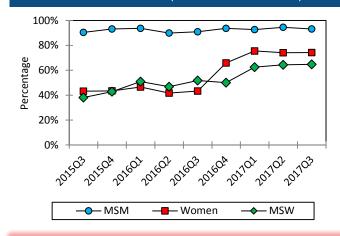
<sup>a</sup>High-risk = MSM with any one of the following in the prior year: diagnosis of a bacterial STD, methamphetamine or popper use, ≥10 sex partners (anal or oral), or unprotected anal sex with a partner of unknown or discordant HIV status Low-risk = sexually active MSM who do not meet high-risk criteria

<sup>b</sup>Strengthening the U.S. Response to Resistant Gonorrhea Surveillance (SURRG), source of antibiotic susceptibility data, is supported by the Centers for Disease Control and Prevention

<sup>c</sup>Alert values:

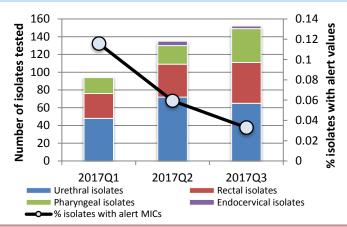
Ceftriaxone MIC  $\geq 0.125 \ \mu g/ml$ Cefixime MIC  $\geq 0.25 \ \mu g/ml$ Azithromycin MIC  $\geq 2.0 \ \mu g/ml$ 

Figure 4: Percentage of King County residents with a bacterial STD tested for HIV (excludes HIV+ residents)



Anyone diagnosed with a bacterial STD should be tested for HIV.

Figure 6: Percentage of SURRG<sup>b</sup> isolates with alert values for cephalosporins or azithromycin (note scales)



Alert value = Minimum Inhibitory Concentration (MIC, lowest antibiotic concentration needed to halt bacterial growth) is higher than preset thresholds<sup>c</sup>. Alert value MICs represent decreased susceptibility to an antibotic but may not represent resistance.

Table 3: SURRG isolates with alert values for cephalosporins or azithromycin

eepitalesperitis of aziametriyetti					
_	201	2017Q3		YTD	
Unique cases tested	135 111 19 4 1		345 279 52 10 4		
MSM					
MSW					
Women					
Transgender					
-	Azi	Ceph	Azi	Ceph	
Total alert isolates*	4	0	22	0	
14614	-	•	4.0	_	

		AZI	cepn	AZI	cepn
ŀ	Total alert isolates*	4	0	22	0
	MSM	3	0	18	0
	MSW	0	0	3	0
	Women	1	0	1	0
	Transgender	0	0	0	0

\* Column may not equal total due to missing sexual preference data