### Area 015 Map

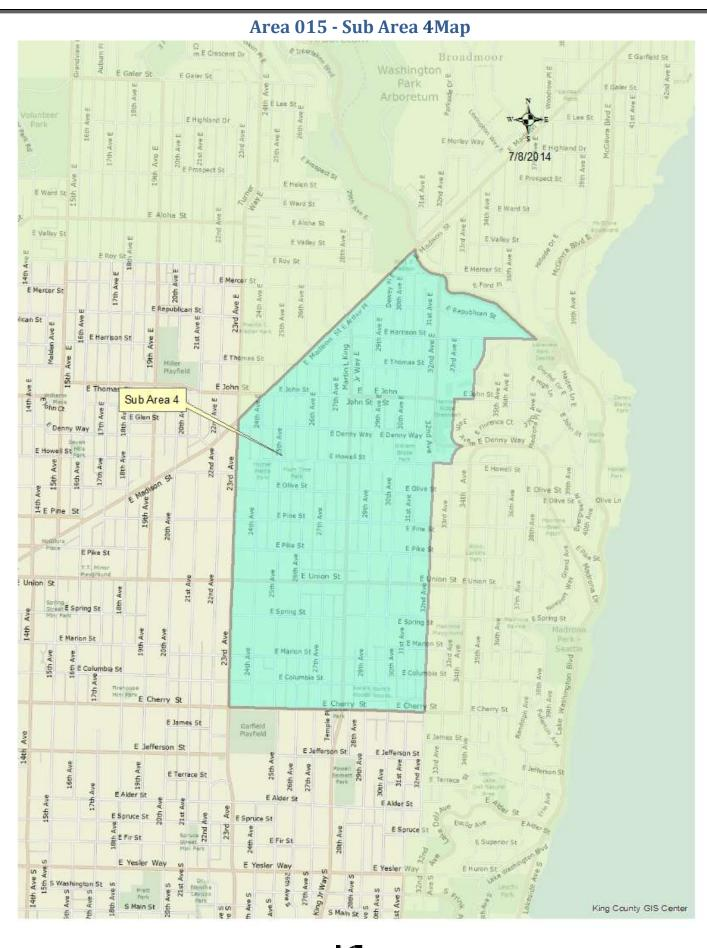


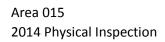
All maps in this document are subject to the following disclaimen: The information included on this map has been compiled by King County staff from a variety of sources and is subject to change without notice. King County makes no representations or warranties, express or implied, as to accuracy, completeness, timeliness, or rights to the use of such information. King County, shall not be liable for any general, special, indirect, incidental, or consequential damages including, but not limited to, lost revenues or lost profits resulting from the use or misuse of the information contained on this map. Any sale of this map or information on this map is prohibited except by written permission of King County. Scale Unknown.

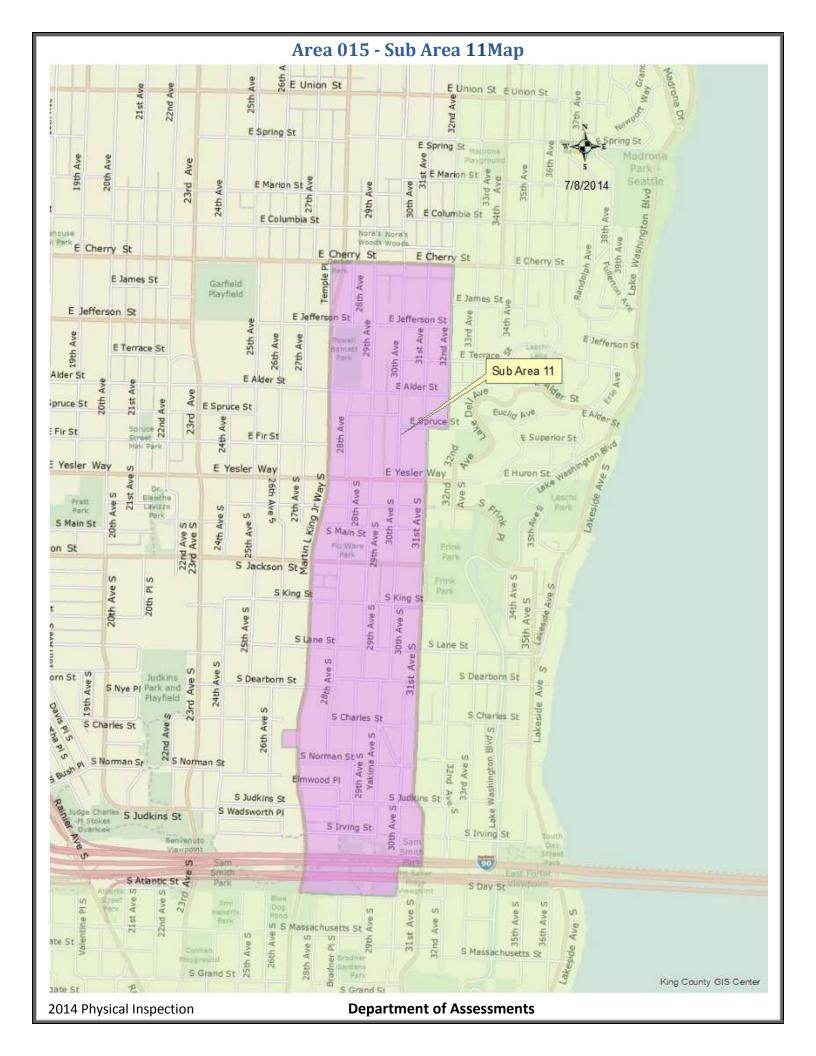
Area 015 2014 Physical Inspection

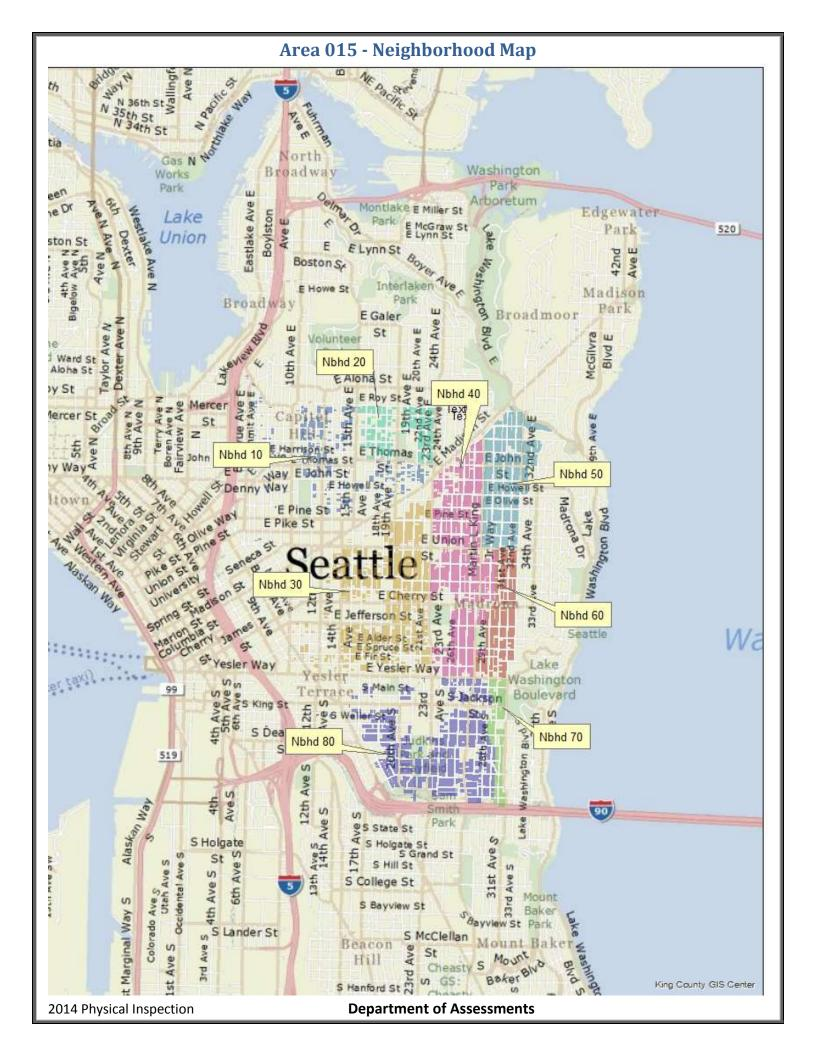


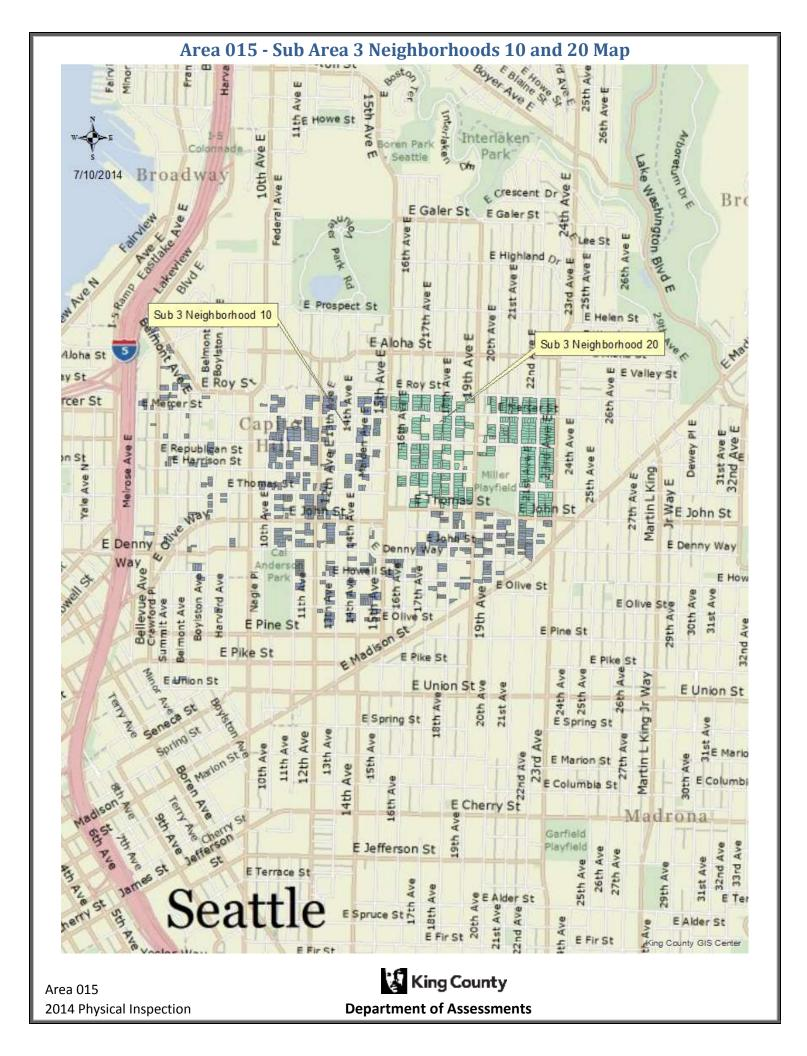


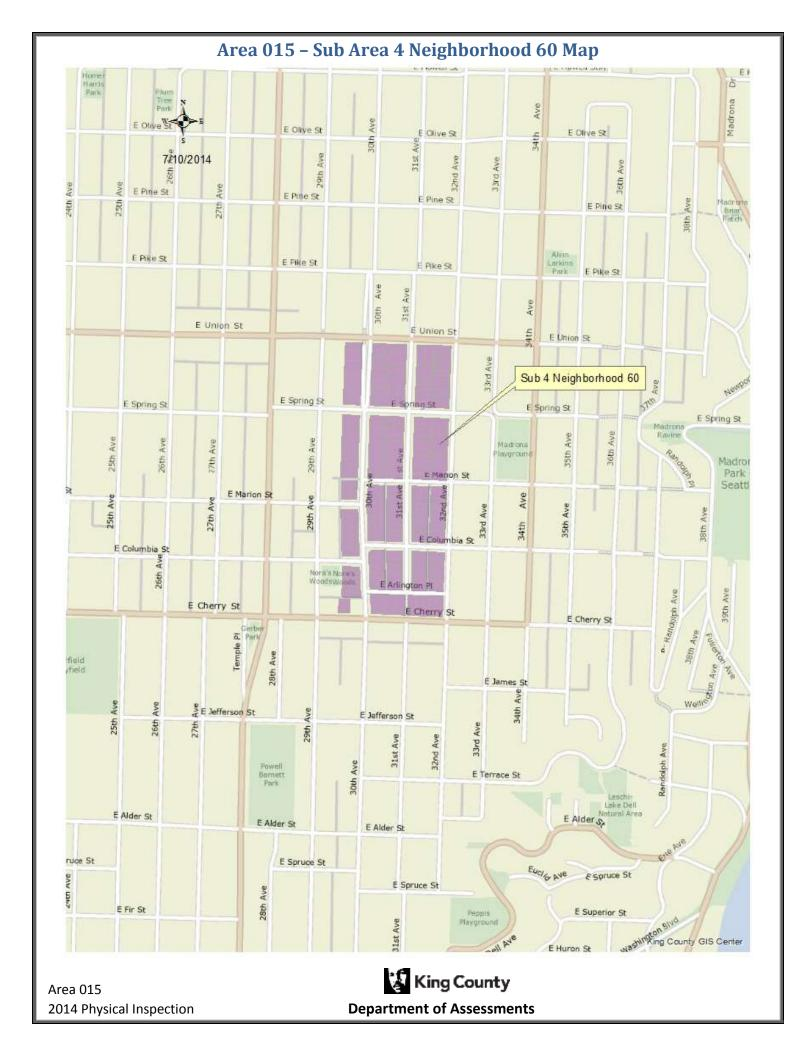












## **Area 015 Housing Profile**



Grade 5/ Year Built 1904/ Total Living Area 1010 Account Number 422690-0245



Grade 7/Year Built 1902/Total Living Area 1,680 Account Number 225450-1100



Grade 9/Year Built 2008/Total Living Area 1,720
Account Number 982670-1386



Grade 6/ Year Built 1904/ Total Living Area 880 Account Number 225450-1450



Grade 8/Year Built 2008/Total Living Area 1,320 Account Number 723460-0898



Grade 10/Year Built 1904/Total Living Area 4,390 Account Number 125020-1405

Area 015 2014 Physical Inspection



# **Glossary for Improved Sales**

# **Condition: Relative to Age and Grade**

1= Poor Many repairs needed. Showing serious deterioration

2= Fair Some repairs needed immediately. Much deferred maintenance.

3= Average Depending upon age of improvement; normal amount of upkeep for the age

of the home.

4= Good Condition above the norm for the age of the home. Indicates extra attention

and care has been taken to maintain

5= Very Good Excellent maintenance and updating on home. Not a total renovation.

#### **Residential Building Grades**

Grades 1 - 3	Falls short of minimum building standards. Normally cabin or inferior structure.
Grade 4	Generally older low quality construction. Does not meet code.
Grade 5	Lower construction costs and workmanship. Small, simple design.
Grade 6	Lowest grade currently meeting building codes. Low quality materials, simple designs.
Grade 7	Average grade of construction and design. Commonly seen in plats and older subdivisions.
Grade 8	Just above average in construction and design. Usually better materials in both the exterior and interior finishes.
Grade 9	Better architectural design, with extra exterior and interior design and quality.
Grade 10	Homes of this quality generally have high quality features. Finish work is better, and more design quality is seen in the floor plans and larger square footage.
Grade 11	Custom design and higher quality finish work, with added amenities of solid woods, bathroom fixtures and more luxurious options.
Grade 12	Custom design and excellent builders. All materials are of the highest quality and all conveniences are present.
Grade 13	Generally custom designed and built. Approaching the Mansion level. Large amount of highest quality cabinet work, wood trim and marble; large entries.

