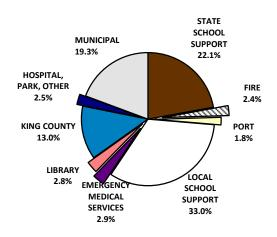
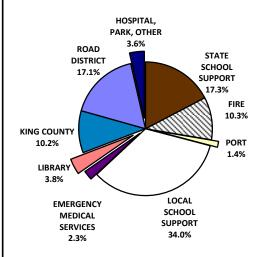
2015 PROPERTY TAXES LEVIED IN MUNICIPALITIES



	Tax dollars
State School Support	\$800,895,222
Local School Support	1,196,083,847
Municipal	700,016,627
Road District	
King County	470,342,679
Port	66,189,735
Emergency Medical Services	105,876,858
Fire	86,621,453
Library	103,100,243
Hospital	38,312,087
Park and Recreation	2,946,766
Water	
Sewer	
Flood Zone	48,575,222
Ferry	1,072,194
Cemetery	
Total	\$3,620,032,934

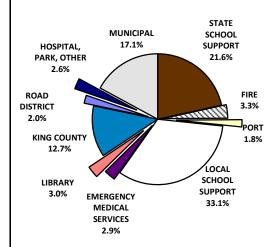
2015

PROPERTY TAXES LEVIED IN UNINCORPORATED AREAS



	Tax dollars
0 0.1 . 10	poo 120 566
State School Support	\$82,438,566
Local School Support	161,474,802
Municipal	
Road District	81,183,491
King County	48,417,999
Port	6,814,113
Emergency Medical Services	10,902,728
Fire	49,050,578
Library	18,291,201
Hospital	9,309,552
Park and Recreation	2,447,538
Water	
Sewer	
Flood Zone	5,000,913
Ferry	110,380
Cemetery	109,309
Total	\$475,551,171

2015 PROPERTY TAXES LEVIED IN KING COUNTY



	Tax dollars
State School Support	\$883,333,788
Local School Support	1,357,558,650
Municipal	700,016,627
Road District	81,183,491
King County	518,760,679
Port	73,003,848
Emergency Medical Services	116,779,587
Fire	135,672,032
Library	121,391,444
Hospital	47,621,639
Park and Recreation	5,394,304
Water	
Sewer	
Flood Zone	53,576,135
Ferry	1,182,574
Cemetery	109,309
Total	\$4,095,584,105