
Special Election

### **April 28, 2015**

Official Final



### County

#### **King County**

Ballots counted: 293,373

\*Registered voters: 1,185,271

24.75%

### **Proposition No. 1**


Approved	191,532	65.41%
Rejected	101,268	34.59%

<sup>\*</sup> Reflects the voter registration count as of election day, April 28, 2015

Special Election

### **April 28, 2015**

Official Final



# City

#### City of Sammamish

Ballots counted: 6,972

\*Registered voters: 28,655

24.33%

### **Advisory Proposition No. 2**


For provision	3,830	55.46%
Against provision	3,076	44.54%

<sup>\*</sup> Reflects the voter registration count as of election day, April 28, 2015

Special Election

### **April 28, 2015**

Official Final



### **Transportation**

**Covington Transportation Benefit District** 

Ballots counted: 2,669

\*Registered voters: 10,566

25.26%

Proposition No. 1
-------------------

Yes	1,281	48.07%


No 1,384 51.93%

<sup>\*</sup> Reflects the voter registration count as of election day, April 28, 2015

Special Election

### **April 28, 2015**

Official Final



#### School

#### **Enumclaw School District No. 216**

Ballots counted: 6,530

\*Registered voters: 16,328

39.99%

### **Proposition No. 1**


Approved	3,913	60.05%
Rejected	2,603	39.95%

<sup>\*</sup> Reflects the voter registration count as of election day, April 28, 2015

Special Election

#### **April 28, 2015**

Official Final



### **Special Purpose District**

South King Fire & Rescue

Ballots counted: 18,288

\*Registered voters: 72,699

25.16%

**Proposition No. 1** 

Approved 10,494 57.55%

Rejected 7,741 42.45%

Vashon-Maury Island Park and Recreation District

Ballots counted: 3,485

\*Registered voters: 8,250

42.24%

**Proposition No. 1** 

Yes 2,108 60.63%


No 1,369 39.37%

<sup>\*</sup> Reflects the voter registration count as of election day, April 28, 2015

Special Election

### **April 28, 2015**

Official Final



# **Special Purpose District**

#### **Proposed Klahanie Annexation Area**

Ballots counted: 2,879
\*Registered voters: 6,220

46.29%

### **Proposition No. 1**

For annexation	2,467	86.05%
Against annexation	400	13.95%

<sup>\*</sup> Reflects the voter registration count as of election day, April 28, 2015