King County Superior Court Quarterly Statistical Report

First Quarter 2012

Department of Judicial Administration Prepared by: Shiquan Liao, Ph.D., Statistician

Release Date: April 20, 2012

Report #: QTR-2012-1

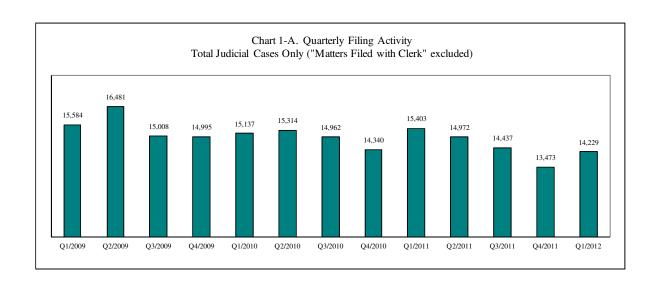
Table 1. Year-to-Date Filing Activity

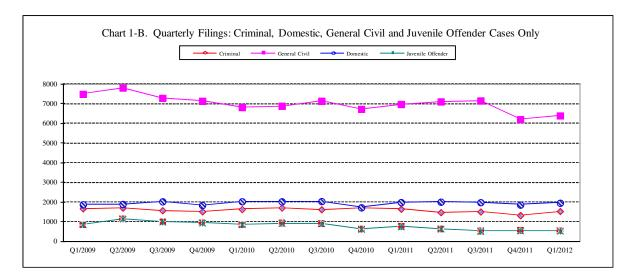
			ate (Jan 1 to				12 change "increase")	% of 2012 Total
Reporting Category	2008	2009	2010	2011	2012	Cases	Percentage	Filing (2)
Total (incl. RALJ) Year-to-Date Filing Annual Filing	15504 62018	15584 62148	15137 59798	15403 58337	14229	-1174	-7.6%	
Criminal (excl. RALJ)					1520	115	7.1 %	10.00
Year-to-Date Filing Annual Filing	2298 8667	1675 6498	1638 6691	1655 5986	1538	-117	-7.1%	10.8%
General Civil (excl. Asbestos) Year-to-Date Filing Annual Filing	6397 27509	7499 29789	6825 27603	6984 27499	6400	-584	-8.4%	45.0%
Asbestos Cases (civil) ⁽³⁾ Year-to-Date Filing Annual Filing	12 68	5 32	5 29	9 43	7	-2	-22.2%	0.0%
Domestic Year-to-Date Filing Annual Filing	1785 7254	1880 7673	2034 7850	1993 7865	1961	-32	-1.6%	13.8%
Probate Year-to-Date Filing Annual Filing	1525 5373	1270 5110	1275 5203	1490 5417	1405	-85	-6.0%	9.9%
Guardianship Year-to-Date Filing Annual Filing	212 901	228 841	221 893	204 837	204	+0	0.0%	1.4%
Adoption Year-to-Date Filing Annual Filing	196 772	177 685	173 686	163 688	119	-44	-27.0%	0.8%
Paternity Year-to-Date Filing Annual Filing	303 1147	237 1233	332 1189	264 1039	334	+70	+26.5%	2.3%
Mental Illness Year-to-Date Filing Annual Filing	613 2420	644 2727	730 3059	827 3506	888	+61	+7.4%	6.2%
Juvenile Dependency Year-to-Date Filing Annual Filing	227 888	250 903	280 1038	288 1060	255	-33	-11.5%	1.8%
Juvenile ARY/CHINS Year-to-Date Filing Annual Filing	124 417	89 341	108 347	89 303	70	-19	-21.3%	0.5%
Juvenile Truancy Year-to-Date Filing Annual Filing	840 2512	714 2083	595 1614	606 1350	451	-155	-25.6%	3.2%
Juvenile Offender Year-to-Date Filing Annual Filing	899 3803	865 3967	862 3356	762 2496	538	-224	-29.4%	3.8%
Criminal RALJ Year-to-Date Filing Annual Filing	54 214	35 180	41 176	54 191	47	-7	-13.0%	0.3%
Civil RALJ Year-to-Date Filing Annual Filing	19 73	16 86	18 64	15 57	12	-3	-20.0%	0.1%
Matters Filed with Clerk (4)								
Year-to-Date Filing Annual Filing	3214 13881	3569 14662	3782 15586	3741 14799	3825	+84	+2.2%	

⁽¹⁾ New filings only (based on filing date), excluding re-opened cases (unable to count), and reflecting all documents received by 04/15/2012.

⁽²⁾ New filings of each reporting category as percentage of "Year-to-Date Filing".

^{(3) &}quot;Matters Filed with Clerk" and "Additional Filings with Clerk" are not included in the "Total".





^{*} Note: "General Civil" is specifically defined in this report. The category of "General Civil" does <u>not</u> include the following case types: domestic, probate, guardianship, adoption, paternity, mental illness, juvenile cases (dependency, at-risk youth, child-in-need of service, civil RALJ, and tax filings that don't require judicial resources ("matters filed with clerk"). Please check the Appendix for the cause codes in the "General Civil" category.

Table 1-A. Post-Resolution Modifications (Domestic and Paternity Cases)

Based on Tracks Opened After Original Resolution Date

			2010Q1			2010Q2			2010Q3			2010Q4			Year 2010	
Location	Case Type	DMOD	DTBA	Total	DMOD	DTBA	Total	DMOD	DTBA	Total	DMOD	DTBA	Total	DMOD	DTBA	Total
KNT	Domestic	134	75	209	155	86	241	153	69	222	117	53	170	559	283	842
	Paternity	20	20	40	11	19	30	24	13	37	20	10	30	75	62	137
KNT Total		154	95	249	166	105	271	177	82	259	137	63	200	634	345	979
SEA	Domestic	116	79	195	142	105	247	133	71	204	116	77	193	507	332	839
	Paternity	16	13	29	16	23	39	22	19	41	17	20	37	71	75	146
SEA Total		132	92	224	158	128	286	155	90	245	133	97	230	578	407	985
KNT/SEA Total		286	187	473	324	233	557	332	172	504	270	160	430	1212	752	1964
			2011Q1			2011Q2			2011Q3			2011Q4			Year 2011	
Location	Case Type	DMOD	DTBA	Total	DMOD	DTBA	Total	DMOD	DTBA	Total	DMOD	DTBA	Total	DMOD	DTBA	Total
KNT	Domestic	151	65	216	165	76	241	135	54	189	150	67	217	601	262	863
	Paternity	22	6	28	23	10	33	20	3	23	18	3	21	83	22	105
KNT Total		173	71	244	188	86	274	155	57	212	168	70	238	684	284	968
SEA	Domestic	118	75	193	151	106	257	143	75	218	155	76	231	567	332	899
	Paternity	19	19	38	17	23	40	19	30	49	7	17	24	62	89	151
SEA Total		137	94	231	168	129	297	162	105	267	162	93	255	629	421	1050
KNT/SEA Total		310	165	475	356	215	571	317	162	479	330	163	493	1313	705	2018
			2012Q1			2012Q2			2012Q3			2012Q4			Year 2012	
Location	Case Type	DMOD	DTBA	Total	DMOD	DTBA	Total	DMOD	DTBA	Total	DMOD	DTBA	Total	DMOD	DTBA	Total
KNT	Domestic	183	55	238										183	55	238
	Paternity	15	4	19										15	4	19
KNT Total		198	59	257										198	59	257
SEA	Domestic	153	68	221										153	68	221
	Paternity	6	18	24										6	18	24
SEA Total		159	86	245										159	86	245
KNT/SEA Total		357	145	502										357	145	502
* DMOD = pa	renting plan m	odification tra	ack; DTBA =	support mo	dification tra	ck.										

Table 2. Number of Cases Resolved and Resolution Category (%)

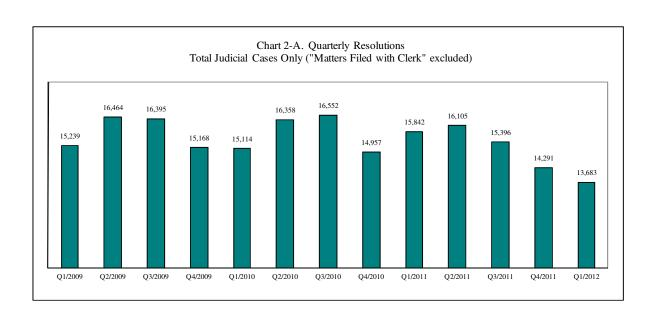
Reporting Category	Q2/10	Q3/10	Q4/10	Q1/11	Q2/11	Q3/11	Q4/11	Q1/12*
Total Resolutions	1 / 2 = 0				4 40 = 0	4==0.4		
(excl. "Matters Filed with Clerk")	16358	16552	14957	15842	16070	15396	14291	13683
Criminal (excl. RALJ): # Resolved	1649	1712	1500	1680	1599	1522	1466	1309
Resolved by Jury Trial	3.9%	4.1%	4.2%	4.8%	3.8%	4.6%	4.1%	5.0%
Resolved by Non-Jury Trial	2.8%	1.5%	1.2%	1.6%	1.3%	1.1%	0.6%	1.0%
Resolved by Guilty Plea	77.2%	79.4%	80.4%	76.3%	78.4%	78.1%	78.4%	78.2%
Dismissal	16.0%	14.8%	13.6%	16.8%	16.1%	15.6%	16.6%	15.4%
Others	0.2%	0.3%	0.6%	0.5%	0.4%	0.6%	0.3%	0.3%
General Civil: # Resolved	7680	7610	7280	7652	7866	7293	6905	6502
Resolved by Jury Trial	0.3%	0.5%	0.5%	0.5%	0.4%	0.4%	0.5%	0.5%
Resolved by Non-Jury Trial	0.3%	0.5%	0.4%	0.4%	0.4%	0.3%	0.3%	0.4%
Summary Judgment Default/ Uncontested	2.3% 40.2%	2.0% 41.7%	2.3% 39.6%	1.7% 38.9%	1.8% 42.2%	1.7% 43.6%	1.9% 40.5%	2.3% 42.5%
Arbitration	1.7%	1.9%	2.1%	1.8%	2.0%	2.3%	2.5%	2.3%
Settlement/Dismissal	51.1%	50.3%	50.9%	52.5%	49.5%	48.4%	50.1%	48.7%
Closure by Clerk	3.0%	2.2%	3.5%	3.4%	2.8%	2.6%	3.6%	2.3%
Others	1.1%	0.9%	0.8%	0.9%	0.8%	0.7%	0.7%	1.0%
Asbestos Cases (civil): # Resolved	26	11	10	4	21	8	18	12
Resolved by Jury Trial	0.0%	0.0%	10.0%	0.0%	0.0%	0.0%	5.6%	0.0%
Resolved by Non-Jury Trial	0.0%	0.0%	0.0%	0.0%	0.0%	0.0%	0.0%	0.0%
Summary Judgment	3.9%	9.1%	10.0%	25.0%	0.0%	0.0%	5.6%	0.0%
Default/ Uncontested	0.0%	9.1%	30.0%	25.0%	4.8%	25.0%	0.0%	25.0%
Arbitration	0.0%	0.0%	0.0%	0.0%	0.0%	0.0%	0.0%	0.0%
Settlement/Dismissal	96.2%	81.8%	40.0%	50.0%	95.2%	75.0%	88.9%	75.0%
Closure by Clerk Others	0.0% 0.0%	0.0% 0.0%	0.0% 10.0%	0.0% 0.0%	0.0% 0.0%	0.0% 0.0%	$0.0\% \\ 0.0\%$	0.0% 0.0%
	2021	2030	1966	1991	2002	2004	2024	1838
Domestic: # Resolved			4.7%	4.4%	4.9%	3.5%	3.7%	4.2%
Resolved by Trial Default/ Uncontested	4.8% 8.8%	4.0% 9.8%	4.1% 7.9%	4.4% 8.4%	4.9% 9.5%	3.3% 9.8%	3.1% 9.0%	4.2% 8.6%
Settlement /Dismissal	85.3%	84.8%	85.0%	86.0%	84.4%	85.1%	85.7%	85.6%
Closure by Clerk	0.7%	0.8%	1.8%	0.7%	0.8%	1.3%	1.5%	1.0%
Others	0.5%	0.6%	0.6%	0.5%	0.5%	0.3%	0.1%	0.7%
Probate: # Resolved	1348	1356	1274	1495	1497	1265	1200	1355
Personal Rep. Appointed	74.4%	72.6%	74.2%	72.2%	71.1%	72.2%	72.5%	72.3%
Dismissal	3.6%	2.7%	2.8%	2.1%	3.3%	2.3%	2.56%	2.2%
Closure by Clerk	0.2%	0.2%	0.6%	0.2%	0.0%	0.1%	0.1%	0.0%
Others	21.7%	24.6%	22.5%	25.5%	25.5%	25.5%	24.8%	25.5%
Guardianship: # Resolved	256	241	225	207	203	222	190	180
Guardian Appointed	51.2%	60.6%	60.4%	53.1%	55.2%	47.8%	52.6%	52.2%
Dismissal	48.8%	39.0%	38.7%	45.9%	44.3%	52.3%	46.8%	46.7%
Closure by Clerk	0.0%	0.0%	0.0%	0.0%	0.0%	0.0%	0.0%	0.0%
Others	0.0%	0.4%	0.9%	1.0%	0.5%	0.0%	0.5%	1.1%
Adoption: # Resolved	196	164	186	154	173	151	237	83
Resolved by Trial	0.0%	0.6%	0.0%	0.0%	0.0%	0.7%	0.0%	0.0%
Uncontested Settlement /Dismissal	2.6%	3.7%	0.5%	9.7%	2.3%	2.0%	3.0%	9.6%
Closure by Clerk	96.9% 0.0%	95.7% 0.0%	98.9% 0.0%	88.3% 0.0%	94.8% 1.2%	96.7% 0.7%	96.6% 0.4%	90.4% 0.0%
Others	0.0%	0.0%	0.5%	2.0%	1.2%	0.7%	0.4%	0.0%
Paternity: # Resolved	374	332	352	332	250	270	256	257
Resolved by Trial	2.1%	0.9%	0.6%	1.2%	0.4%	1.1%	0.4%	0.4%
Summary Judgment	36.6%	42.8%	50.3%	45.2%	40.0%	42.6%	43.0%	36.6%
Default/ Uncontested	31.8%	23.8%	21.9%	21.4%	21.2%	21.9%	23.1%	28.0%
Settlement/Dismissal	29.4%	32.5%	27.3%	32.2%	38.0%	34.1%	33.2%	34.6%
Closure by Clerk	0.0%	0.0%	0.0%	0.0%	0.0%	0.4%	0.4%	0.4%
Others	0.0%	0.0%	0.0%	0.0%	0.4%	0.0%	0.0%	0.0%

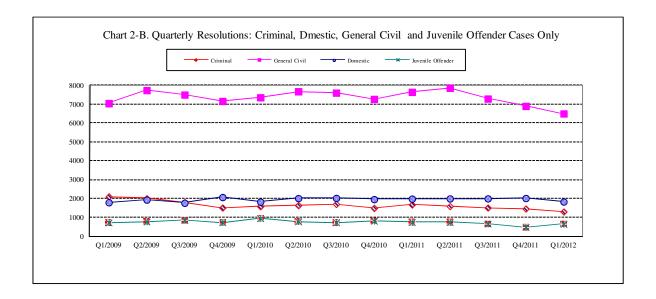
Reflecting all documents received by 04/15/2012.

Table 2 (cont.). Number of Cases Resolved and Resolution Category (%)

Reporting Category	Q2/10	Q3/10	Q4/10	Q1/11	Q2/11	Q3/11	Q4/11	Q1/12*
Mental Illness: # Resolved	813	801	738	829	865	841	895	865
Court Decision to Commit	65.3%	69.5%	71.3%	65.9%	67.5%	70.1%	64.0%	74.2%
Closed by Court	0.0%	0.1%	0.0%	0.0%	0.0%	0.0%	0.0%	0.0%
Dismissal	27.1%	21.7%	21.1%	19.8%	22.1%	23.2%	21.7%	15.4%
Others	7.6%	8.6%	7.6%	14.4%	10.4%	6.4%	14.3%	10.4%
Juvenile Dependency: # Resolved	284	336	217	305	227	277	272	228
Finding of Dependency	58.8%	58.0%	58.1%	72.5%	58.6%	74.0%	68.8%	70.2%
Dismissal	40.1%	41.7%	41.9%	26.9%	40.5%	26.0%	30.9%	28.5%
Others	1.1%	0.3%	0.0%	0.7%	0.9%	0.0%	0.4%	1.3%
Juvenile ARY/CHINS: # Resolved	99	88	165	92	82	76	58	67
Approve of Petition	30.3%	36.4%	55.8%	41.3%	40.2%	46.1%	53.5%	56.7%
Dismissal	69.7%	63.6%	44.3%	58.7%	59.8%	54.0%	43.1%	43.3%
Others	0.0%	0.0%	0.0%	0.0%	0.0%	0.0%	3.5%	0.0%
Juvenile Truancy: # Resolved	751	1061	147	282	514	743	219	282
Approve of Petition	4.8%	0.0%	15.0%	26.6%	16.7%	0.0%	5.5%	21.3%
Dismissal	95.2%	99.8%	83.0%	73.4%	82.5%	38.2%	94.5%	78.4%
Others	0.0%	0.2%	2.0%	0.0%	0.8%	61.8%	0.0%	0.4%
Juvenile Offender: # Resolved	789	736	815	754	747	664	492	651
Resolved by Trial (Fact Finding)	5.7%	9.0%	6.4%	5.6%	7.1%	3.3%	5.7%	7.8%
Resolved by Guilty Plea	38.0%	43.9%	33.9%	40.2%	39.2%	35.2%	38.0%	40.6%
Dismissal	53.0%	44.6%	56.4%	49.7%	45.5%	42.3%	39.0%	36.9%
Deferred Disposition (DDSP)	NA	NA	NA	NA	4.7%	15.5%	11.8%	11.7%
Others (including Deferred Prosecution)	3.3%	2.6%	3.3%	4.5%	3.5%	3.6%	5.5%	3.1%
Criminal RALJ: # Resolved	47	56	61	50	46	47	46	46
RALJ Decision	70.2%	64.3%	57.4%	56.0%	73.9%	70.2%	80.4%	73.9%
Dismissal	23.4%	26.8%	39.3%	28.0%	19.6%	27.7%	15.2%	26.1%
Others	6.4%	8.9%	3.3%	16.0%	6.5%	2.1%	4.4%	0.0%
Civil RALJ: # Resolved	25	18	21	15	13	13	13	8
RALJ Decision	48.0%	55.6%	47.6%	40.0%	53.9%	69.2%	23.1%	62.5%
Dismissal	44.0%	33.3%	47.6%	60.0%	46.1%	30.8%	38.5%	25.0%
Others	8.0%	11.1%	4.8%	0.0%	0.0%	0.0%	38.5%	12.5%

^{*} Reflecting all documents received by 04/15/2012.





* Note: "General Civil" is specifically defined in this report. The category of "General Civil" does <u>not</u> include the following case types: domestic, probate, guardianship, adoption, paternity, mental illness, juvenile cases (dependency, at-risk youth, child-in-need of service), civil RALJ, and tax filings that don't require judicial resources ("matters filed with clerk"). Please check the Appendix for the cause codes in the "General Civil" category.

Table 3. Age of Resolved Cases King County Superior Court

			Aş	ge of Cases a	at Resolution	1		
Reporting Category	Q2/10	Q3/10	Q4/10	Q1/11	Q2/11	Q3/11	Q4/11	Q1/12*
Criminal (excl. RALJ)								
Age (days)								
50% Cases Resolved by Day	95	97 245	89	105	93	105	105	109
90% Cases Resolved by Day 98% Cases Resolved by Day	367 946	345 945	298 811	357 867	302 777	361 1097	347 722	380 752
Comparison with Court Standard of	940	243	011	807	777	1097	122	132
90% in 4 months	60%	61%	61%	57%	63%	56%	56%	55%
98% in 6 months	74%	77%	78%	73%	77%	72%	72%	69%
100% in 9 months	84%	87%	88%	85%	88%	84%	85%	83%
General Civil (1)								
Age (days) 50% Cases Resolved by Day	35	26	28	28	22	26	34	28
90% Cases Resolved by Day	525	476	518	518	494	491	502	481
98% Cases Resolved by Day	777	667	742	713	702	672	705	674
Comparison with Court Standard of								
90% in 12 months	82%	87%	82%	84%	85%	86%	83%	85%
98% in 18 months	92% 97%	95% 99%	92%	93%	94%	95% 99%	93%	91%
100% in 24 months Domestic	91%	99%	98%	98%	98%	99%	98%	99%
Domestic Age (days)								
50% Cases Resolved by Day	158	150	169	182	166	162	158	172
90% Cases Resolved by Day	370	375	424	394	385	390	384	395
98% Cases Resolved by Day	591	581	600	579	599	2641	628	657
Comparison with Court Standard of	6701	6901	(501	(20)	6 401	(70)	600	(50)
90% in 8 months 98% in 10 months	67% 75%	68% 75%	65% 74%	63% 72%	64% 73%	67% 74%	69% 76%	65% 73%
100% in 14 months	94%	93%	90%	92%	91%	92%	92%	92%
Probate								
Age (days)								
50% Cases Resolved by Day	0	0	0	0	0	0	0	0
90% Cases Resolved by Day	13	16	6	15	15	12	6	4
98% Cases Resolved by Day Comparison with Court Standard of	659	630	282	283	401	281	165	87
90% in 8 months	95%	96%	97%	98%	97%	97%	98%	99%
98% in 18 months	97%	97%	99%	99%	99%	99%	99%	99%
100% in 36 months	99%	99%	100%	99%	99%	100%	100%	100%
Guardianship								
Age (days)	(2)	(2)	(1	64	(2)	(2)	(0	75
50% Cases Resolved by Day 90% Cases Resolved by Day	62 393	62 244	61 197	64 237	63 469	62 191	60 203	75 213
98% Cases Resolved by Day	1355	665	728	576	800	535	644	521
Comparison with Court Standard of								
90% in 8 months	87%	89%	92%	90%	82%	92%	92%	92%
98% in 18 months 100% in 36 months	94% 97%	98% 99%	99% 100%	98% 100%	94% 99%	98% 100%	97% 100%	98% 100%
Adoption	9170	9970	10070	100 /0	9970	100 /0	100 /	100 /
Adoption Age (days)								
50% Cases Resolved by Day	36	58	48	67	46	70	31	75
90% Cases Resolved by Day	259	518	221	658	259	260	259	178
98% Cases Resolved by Day	647	890	556	1421	735	829	332	362
Comparison with Court Standard of 90% in 8 months	90%	9201	0001	80%	89%	90%	0001	95%
90% in 8 months 98% in 10 months	90% 94%	82% 85%	90% 92%	80% 82%	89% 91%	90% 92%	88% 89%	95% 95%
100% in 14 months	95%	87%	96%	83%	95%	93%	93%	100%
Paternity								
Age (days)								
50% Cases Resolved by Day	170	161	169	160	121	128	117	134
90% Cases Resolved by Day	298	297	280	287	253	290	244	245
98% Cases Resolved by Day Comparison with Court Standard of	505	444	447	435	346	441	441	470
90% in 8 months	80%	79%	80%	84%	89%	85%	89%	89%
98% in 10 months	90%	90%	93%	91%	97%	92%	94%	93%
100% in 14 months	95%	97%	96%	98%	100%	97%	97%	96%

Table 3 (cont.) Age of Resolved Cases

	Age of Cases at Resolution									
Reporting Category	Q2/10	Q3/10	Q4/10	Q1/11	Q2/11	Q3/11	Q4/11	Q1/12*		
Mental Illness**										
Age (days)										
50% Cases Resolved by Day	3	3	2	3	3	2	3	3		
90% Cases Resolved by Day	29	14	9	15	11	8	14	10		
98% Cases Resolved by Day	356	346	22	324	29	16	449	81		
Juvenile Dependency										
Age (days)										
50% Cases Resolved by Day	122	106	82	133	99	91	129	107		
90% Cases Resolved by Day 98% Cases Resolved by Day	1337 2906	1029 3716	759 2187	495 1704	470 3421	329 648	573 1553	328 889		
Comparison with Court Standard of	2900	3/10	2107	1704	3421	046	1333	009		
90% in 8 months	68%	73%	81%	62%	82%	88%	75%	85%		
98% in 10 months	71%	74%	83%	69%	84%	89%	77%	88%		
100% in 14 months	74%	75%	87%	83%	88%	93%	86%	92%		
Juvenile ARY/CHINS										
Age (days)										
50% Cases Resolved by Day	38	49	151	26	26	35	36	27		
90% Cases Resolved by Day	262	242	342	257	226	310	231	111		
98% Cases Resolved by Day	1585	300	1317	1037	330	644	646	199		
Comparison with Court Standard of	0.601	000	900	076	0.164	026	0.464	0001		
90% in 8 months 98% in 10 months	86% 93%	88% 98%	80% 88%	87% 91%	91% 94%	93% 94%	94% 96%	98% 99%		
100% in 14 months	93% 97%	100%	92%	91%	100%	94% 96%	96%	100%		
	2170	100 /c	7270	7670	100 /	7070	70 70	10070		
Juvenile Truancy**										
Age (days) 50% Cases Resolved by Day	56	20	13	13	22	48	19	22		
90% Cases Resolved by Day	1284	644	62	46	70	2401	204	77		
98% Cases Resolved by Day	1640	1546	390	259	148	2775	282	228		
Juvenile Offender										
Age (days)										
50% Cases Resolved by Day	61	59	68	72	69	78	69	75		
90% Cases Resolved by Day	190	175	295	203	220	219	199	228		
98% Cases Resolved by Day	647	408	1901	626	593	869	813	565		
Comparison with Court Standard of										
90% in 4 months	80% 89%	78% 91%	75%	71% 87%	79%	73%	74%	74%		
98% in 6 months 100% in 9 months	89% 94%	91% 95%	84% 89%	81% 93%	86% 93%	86% 92%	88% 89%	86% 92%		
	9470	9370	0970	93 /0	9370	9270	0970	9270		
Criminal RALJ										
Age (days) 50% Cases Resolved by Day	294	272	252	224	245	257	253	244		
90% Cases Resolved by Day	455	431	459	323	423	360	415	347		
98% Cases Resolved by Day	616	590	669	758	834	427	784	373		
Comparison with Court Standard of										
90% in 4 months	0%	5%	3%	20%	7%	13%	0%	2%		
98% in 5 months	0%	5%	3%	22%	7%	13%	4%	4%		
100% in 6 months	0%	7%	5%	26%	14%	15%	6%	4%		
Civil RALJ										
Age (days)										
50% Cases Resolved by Day	171	163	165	172	163	163	179	170		
90% Cases Resolved by Day 98% Cases Resolved by Day	247 325	218 245	315 399	379 504	283 612	210 247	205 210	225 225		
Comparison with Court Standard of	323	243	399	304	012	241	210	225		
90% in 4 months	12%	22%	14%	20%	0%	15%	31%	13%		
98% in 5 months	16%	33%	19%	67%	23%	23%	31%	13%		
100% in 6 months	60%	72%	62%	73%	69%	85%	54%	76%		

^{*} Reflecting all documents received by 04/15/2012. ** No standard yet.

Table 4. Active Pending Caseload Statistics

Reporting Category	Q2/10	Q3/10	Q4/10	Q1/11	Q2/11	Q3/11	Q4/11	Q1/12*
Total (incl. RALJ)								
Previous Pending (+)	22982	22169	21682	21051	20676	20219	20411	19797
New Filing (+)	15314	14962	14340	15403	14972	14437	13473	14229
Resolved (-)	16358	16552	14957	15842	16070	15396	14291	13683
\ \ /	22169	21682	21051	20676	20219	20411	19797	20235
End Pending Resolution Rate**	1.068	1.106	1.043	1.023	1.073	20411 1.066	1.061	0.962
	1.000	1.100	1.043	1.023	1.073	1.000	1.001	0.902
Criminal (excl. RALJ)								
Previous Pending (+)	2595	2837	2660	2791	2730	2671	2661	2549
New Filing (+)	1716	1630	1708	1655	1480	1518	1332	1538
Resolved (-)	1649	1712	1500	1680	1599	1522	1466	1309
End Pending	2837	2660	2791	2730	2671	2661	2549	2715
Resolution Rate**	0.961	1.050	0.878	1.015	1.080	1.003	1.101	0.851
General Civil								
Previous Pending (+)	10779	10117	10059	9883	9594	9279	9597	9153
New Filing (+)	6891	7148	6734	6984	7115	7160	6214	6400
Resolved (-)	7681	7610	7280	7652	7866	7293	6905	6502
End Pending	10117	10059	9883	9594	9279	9597	9153	9243
Resolution Rate**	1.114	1.065	1.081	1.096	1.400	1.143	1.111	1.016
Asbestos Cases (civil) (1)	1,111	11000	1,001	1.0>0	10	111.10	1,111	1.010
Provious Pondin	01	02	05	0.6	01	0.6	00	0.5
Previous Pending (+)	91	83	95	86	91 15	86	90	85
New Filing (+)	6	11	3	9	15	7	8	7
Resolved (-)	26	11	10	4	21	8	18	12
End Pending	83	95	86	91	86	90	85 2.250	81
Resolution Rate**	4.337	1.000	3.333	0.444	1.106	1.019	2.250	1.714
Domestic								
Previous Pending (+)	4624	4650	4673	4453	4479	4532	4538	4421
New Filing (+)	2033	2045	1731	1993	2015	1988	1865	1961
Resolved (-)	2021	2030	1966	1991	2002	2004	2024	1838
End Pending	4650	4673	4453	4479	4532	4538	4421	4556
Resolution Rate**	0.994	0.993	1.136	0.999	0.994	1.008	1.085	0.937
Probate								
Previous Pending (+)	657	614	616	579	555	515	531	559
New Filing (+)	1333	1327	1268	1490	1462	1261	1204	1405
Resolved (-)	1348	1356	1274	1495	1497	1265	1200	1355
End Pending	614	616	579	555	515	531	559	579
Resolution Rate**	1.011	1.022	1.005	1.003	1.024	1.003	0.997	0.964
Guardianship	1,011			000		_,,,,,,		3,,,,,
_	308	277	269	248	242	250	250	261
	236	277	209	248	209	220	203	201
			207 225	204 207		220		
Resolved (-)	256	241			203		190	180
End Pending Resolution Rate**	277 1.085	269 1.062	248 1.087	242	250	250 1.009	261 0.936	276
	1.083	1.002	1.08/	1.015	0.971	1.009	0.936	0.882
Adoption								. =
Previous Pending (+)	250	232	242	215	224	226	211	192
New Filing (+)	177	172	164	163	173	134	218	119
Resolved (-)	196	164	186	154	173	151	237	83
End Pending	232	242	215	224	226	211	192	226
Resolution Rate**	1.107	0.953	1.134	0.945	1.000	1.127	1.087	0.697
Paternity								
Previous Pending (+)	622	572	560	436	369	372	401	377
New Filing (+)	308	314	234	264	247	298	230	334
Resolved (-)	374	332	352	332	250	270	256	257
End Pending	572	560	436	369	372	401	377	456
Resolution Rate**	1.214	1.057	1.504	1.258	1.012	0.906	1.113	0.769
21. DOIMNON 21WIL	1,217	1.037	1,007	1.230	1.012	0.700	1,113	9.767

^{*} Reflecting all documents received by 04/15/2012.

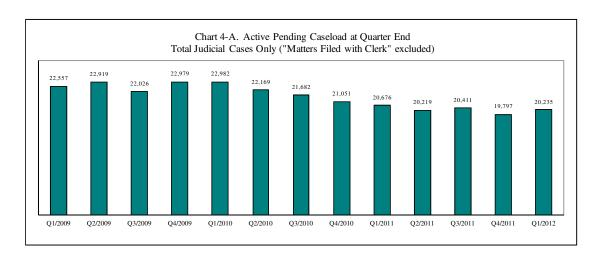
** A value of "Resolution Rate" less than one indicates the resolution pace is slower than the filing pace.

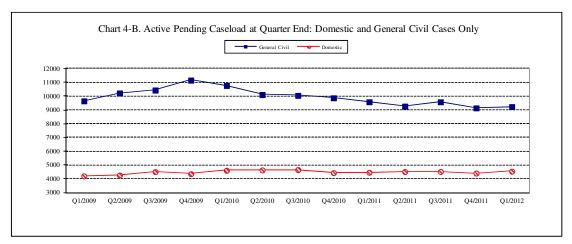
Table 4 (cont.) Active Pending Caseload Statistics

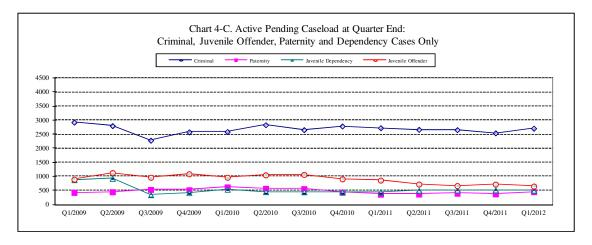
Reporting Category	Q2/10	Q3/10	Q4/10	Q1/11	Q2/11	Q3/11	Q4/11	Q1/12*
Mental Illness								
Previous Pending (+)	487	436	447	463	454	463	548	530
New Filing (+)	769	805	754	827	873	926	878	888
Resolved (-)	813	801	738	829	865	841	895	865
End Pending	436	447	463	454	463	<i>548</i>	530	540
Resolution Rate**	1.057	0.995	0.979	1.002	0.991	0.908	1.019	0.974
Juvenile Dependency								
Previous Pending (+)	542	459	453	446	442	503	518	522
New Filing (+)	264	236	259	288	271	261	240	255
Resolved (-)	284	336	217	305	227	277	272	228
End Pending	459	453	446	442	503	518	522	503
Resolution Rate**	1.076	1.424	0.838	1.059	0.838	1.061	1.133	0.894
Juvenile ARY/CHINS								
Previous Pending (+)	160	156	149	68	71	90	92	94
New Filing (+)	105	68	65	89	90	62	62	70
Resolved (-)	99	88	165	92	82	76	58	67
End Pending	156	149	68	71	90	92	94	91
Resolution Rate**	0.943	1.294	2.538	1.034	0.911	1.226	0.935	0.957
Juvenile Truancy								
Previous Pending (+)	692	475	219	313	398	329	129	165
New Filing (+)	474	14	529	606	311	16	414	451
Resolved (-)	751	1061	147	282	514	763	219	282
End Pending	475	219	313	<i>398</i>	329	129	165	145
Resolution Rate**	1.584	75.79	0.278	0.465	1.653	46.438	0.529	0.625
Juvenile Offender								
Previous Pending (+)	967	1055	1070	913	863	726	670	723
New Filing (+)	932	914	625	762	642	527	554	538
Resolved (-)	789	736	815	754	743	664	492	651
End Pending	1055	1070	913	865	726	670	723	653
Resolution Rate**	0.847	0.805	1.304	0.990	1.164	1.260	0.888	1.210
Criminal RALJ								
Previous Pending (+)	160	161	141	126	131	144	145	132
New Filing (+)	49	39	46	54	55	49	33	47
Resolved (-)	47	56	61	50	46	47	46	46
End Pending	161	141	126	131	144	145	132	132
Resolution Rate**	0.959	1.436	1.326	0.926	0.836	0.959	1.394	0.979
Civil RALJ					<u> </u>	<u> </u>	<u> </u>	
Previous Pending (+)	48	45	39	31	31	33	30	34
New Filing (+)	21	12	13	15	14	10	18	12
Resolved (-)	25	18	21	15	13	13	13	8
End Pending	45	39	31	31	33	30	34	39
Resolution Rate**	1.190	1.550	1.615	1.000	0.929	1.300	0.702	0.667

^{*} Reflecting all documents received by 04/15/2012.

** A value of "Resolution Rate" less than one indicates the resolution pace is slower than the filing pace.







* Note: "General Civil" is specifically defined in this report. The category of "General Civil" does <u>not</u> include the following case types: domestic, probate, guardianship, adoption, paternity, mental illness, juvenile cases (dependency, at-risk youth, child-in-need of service), civil RALJ, and tax filings that don't require judicial resources ("matters filed with clerk"). Please check the Appendix for the cause codes in the "General Civil" category.

Table 5. Age of Pending Cases

King County Superior Court

		Age of P	ending Ca	ses and # o	f Cases in	Each Age I	nterval	
Reporting Category	Q2/10	Q3/10	Q4/10	Q1/11	Q2/11	Q3/11	Q4/11	Q1/12*
Criminal (excl. RALJ): # of Cases	2837	2660	2791	2730	2671	2661	2549	2715
Age (days)								
Median (50 percentile)	79	100	95	95	106	109	116	103
95 percentile	687	711	694	596	570	577	601	648
# of Cases in Age Interval								
0 - 60 days (0 - 2 months)	1208	933	962	997	876	854	814	980
61 - 120 days (3 - 4 months)	566	605	624	569	571	541	474	487
121 - 180 days (5 - 6 months)	326	366	374	383	396	348	343	348
181 - 270 days (7 - 9 months) > 270 days (> 9 months)	229 508	277 479	336 459	293 488	312 516	354 564	310 608	288 612
• • • • • • • • • • • • • • • • • • • •								
General Civil: # of Cases	10117	10059	9883	9594	9279	9597	9153	9243
Age (days)								
Median (50 percentile)	163	176	177	171	164	166	173	173
95 percentile	548	571	575	567	575	576	578	597
# of Cases in Age Interval 0 - 120 days (0 - 4 months)	4123	3965	3776	3884	3724	3858	3508	3671
121 - 240 days (5 - 8 months)	2094	2143	2232	3884 1964	1976	2191	2089	1903
241 - 360 days (9 - 12 months)	1625	1565	1545	1574	1463	1411	1548	1513
361 - 540 days (13 - 18 months)	1738	1726	1676	1582	1538	1514	1397	1479
541 - 720 days (19 - 24 months)	371	472	489	410	404	438	425	468
> 720 days (> 24 months)	166	188	165	180	174	185	186	209
Asbestos Cases (civil) (1) : # of Cases	83	85	86	91	86	90	85	81
Age (days)								
Median (50 percentile)	566	519	618	701	542	550	485	522
95 percentile	2239	2326	2418	2513	2599	2416	1802	1893
# of Cases in Age Interval								
0 - 120 days (0 - 4 months)	10	15	16	10	23	13	7	7
121 - 240 days (5 - 8 months)	9	8	9	6	1	17	14	8
241 - 360 days (9 - 12 months)	13	7	7	6	7	3	16	16
361 - 540 days (13 - 18 months)	9	15	14	12	12	11	9	11
541 - 720 days (19 - 24 months)	9	7	8	14	10	11	12	9
> 720 days (> 24 months)	33	33	32	43	33	35	27	30
Domestic: # of Cases	4650	4673	4453	4479	4532	4538	4421	4556
Age (days)								
Median (50 percentile)	114	119	128	115	107	114	122	122
95 percentile	457	477	484	473	490	487	527	491
# of Cases in Age Interval								
0 - 120 days (0 - 4 months)	2444	2354	2127	2312	2443	2379	2188	2258
121 - 240 days (5 - 8 months)	1149	1291	1245	1114	1056	1226	1250	1244
241 - 360 days (9 - 12 months) 361 - 540 days (13 - 18 months)	652 246	570 283	688 214	629 241	603 243	514 227	579 201	653 211
> 540 days (> 18 months)	159	283 175	214 179	183	187	192	201	190
	*	616	579	555	515	531	559	579
Probate: # of Cases	614	010	5/9	333	515	531	229	5/9
Age (days)	260	206	400	500	600	(50	706	((2
Median (50 percentile) 95 percentile	368 1655	386	428	508	602	659	706	663
# of Cases in Age Interval	1655	1696	1836	1926	2040	2112	2201	2175
0 - 120 days (0 - 4 months)	114	108	95	109	99	100	104	119
121 - 240 days (5 - 8 months)	111	97	65	33	28	44	54	74
241 - 360 days (9 - 12 months)	79	90	80	47	31	20	37	38
361 - 540 days (13 - 18 months)	80	93	105	113	70	47	29	32
> 540 days (> 18 months)	230	228	234	253	287	320	335	316
> 540 days (> 18 months)	230	228	234	253	287	320	333	316

Reflecting all documents received by 04/15/2012.

Table 5 (cont.). Age of Pending Cases

King County Superior Court

		Age of P	ending Cas	ses and # o	f Cases in	Each Age l	Interval	
Reporting Category	Q2/10	Q3/10	Q4/10	Q1/11	Q2/11	Q3/11	Q4/11	Q1/12*
Guardianship: # of Cases	277	269	248	242	250	250	261	276
Age (days)								
Median (50 percentile)	63	63	71	71	67	60	80	60
95 percentile	609	632	613	679	617	652	507	550
# of Cases in Age Interval 0 - 120 days (0 - 4 months)	173	164	159	153	165	162	158	173
121 - 240 days (5 - 8 months)	35	41	21	33	39	38	46	48
241 - 360 days (9 - 12 months)	30	22	23	12	22	22	29	21
361 - 540 days (13 - 18 months)	22	23	26	24	8	13	16	20
> 540 days (> 18 months)	17	19	19	20	16	15	12	14
Adoption: # of Cases	232	242	215	224	226	211	192	226
Age (days)								
Median (50 percentile)	163	129	162	123	119	150	141	150
95 percentile	2724	2751	2963	2998	2900	2731	1619	1431
# of Cases in Age Interval	100	116	0.0	100	112	00	02	102
0 - 120 days (0 - 4 months) 121 - 240 days (5 - 8 months)	100 42	116 37	88 39	108 39	113 31	99 30	92 25	102 41
241 - 360 days (9 - 12 months)	42 16	26	39 17	39 19	24	22	23	19
361 - 540 days (13 - 18 months)	26	22	22	23	16	16	12	22
> 540 days (> 18 months)	48	41	49	35	42	44	40	42
Paternity: # of Cases	572	560	436	369	372	401	377	456
Age (days)								
Median (50 percentile)	99	102	107	85	90	74	94	59
95 percentile	328	345	288	277	312	269	277	264
# of Cases in Age Interval								
0 - 120 days (0 - 4 months)	338	317	239	240	246	281	225	318
121 - 240 days (5 - 8 months) 241 - 360 days (9 - 12 months)	159 57	193 30	152 32	102 22	88 28	96 13	119 22	106 25
361 - 540 days (9 - 12 months)	18	30 19	12	3	20 7	10	9	6
> 540 days (> 18 months)	0	1	1	2	3	1	2	1
Mental Illness: # of Cases	436	447	463	454	463	548	530	540
Age (days)								
Median (50 percentile)	535	590	665	757	836	770	894	962
95 percentile	1785	1869	1957	2051	2138	2153	2246	2337
# of Cases in Age Interval								
0 - 120 days (0 - 4 months)	74 59	82	63	76 10	62	124	100	95
121 - 240 days (5 - 8 months) > 240 days (> 8 months)	303	47 318	42 358	19 359	27 374	32 392	63 367	49 396
	459	453	446	442	503	518	522	503
Juvenile Dependency: # of Cases	439	433	440	442	303	310	322	303
Age (days) Median (50 percentile)	91	122	94	71	100	131	129	110
95 percentile	275	367	459	529	560	652	711	788
# of Cases in Age Interval	2,5	507	,	02)	200	002	,	700
0 - 60 days (0 - 2 months)	166	148	142	204	182	166	148	156
61 - 120 days (3 - 4 months)	121	78	112	96	22	79	91	102
121 - 180 days (5 - 6 months)	83	47	39	36	90	61	69	58
181 - 270 days (7 - 9 months)	57 22	100	38	41	45	97 115	36	48
> 270 days (> 9 months)	32 156	140	115	65	77 90	115 92	178 94	139 91
Juvenile ARY/CHINS: # of Cases	156	149	68	71	90	92	94	91
Age (days) Median (50 percentile)	127	214	454	401	136	217	222	244
95 percentile	127 1582	214 1674	454 1782	1872	136 1947	2039	2131	2222
# of Cases in Age Interval	1302	10/4	1/04	10/4	174/	2039	2131	2222
0 - 60 days (0 - 2 months)	40	30	18	26	29	19	26	29
61 - 120 days (3 - 4 months)	31	15	4	6	14	11	11	6
121 - 180 days (5 - 6 months)	26	19	0	2	6	15	8	6
181 - 270 days (7 - 9 months)	10	33	2	0	5	6	7	7
> 270 days (> 9 months)	49	52	44	37	36	41	42	43

 $[\]ensuremath{^{*}}$ Reflecting all documents received by 04/15/2012.

Table 5 (cont.). Age of Pending Cases

			Age of P	ending Cas	ses and # of	f Cases in I	Each Age In	nterval	
Reporting	g Category	Q2/10	Q3/10	Q4/10	Q1/11	Q2/11	Q3/11	Q4/11	Q1/12*
Juvenile Truancy	: # of Cases	475	219	313	398	329	129	165	145
Age (days)									
Median (50 perc	entile)	398	1977	561	110	561	137	46	11
95 percentile	•	2290	2537	2587	2662	2768	298	381	472
# of Cases in Age Inte	rval								
0 - 60 days	(0 - 2 months)	58	13	115	180	79	16	96	97
61 - 120 days	(3 - 4 months)	79	2	5	24	38	5	4	4
121 - 180 days	(5 - 6 months)	41	11	1	7	17	64	1	13
181 - 270 days	(7 - 9 months)	20	14	9	0	11	32	41	0
> 270 days	(> 9 months)	277	179	183	187	184	12	23	31
Juvenile Offender	:: # of Cases	1055	1070	913	865	726	670	723	653
Age (days)									
Median (50 perc	entile)	55	68	88	63	73	78	66	59
95 percentile		442	535	628	613	629	735	657	682
# of Cases in Age Inte	rval								
0 - 60 days	(0 - 2 months)	555	500	343	429	315	289	344	332
61 - 120 days	(3 - 4 months)	234	221	214	145	151	118	132	129
121 - 180 days	(5 - 6 months)	70	117	111	55	70	62	59	50
181 - 270 days	(7 - 9 months)	64	74	95	71	46	54	38	34
> 270 days	(>9 months)	132	158	150	165	144	147	150	108
Criminal RALJ:	# of Cases	161	141	126	131	144	145	132	132
Age (days)									
Median (50 perc	entile)	153	151	128	140	139	136	162	141
95 percentile		479	508	373	351	311	368	334	424
# of Cases in Age Inte									
0 - 60 days	(0 - 2 months)	34	23	29	34	38	30	21	31
61 - 120 days	(3 - 4 months)	29	13	27	26	28	33	25	25
121 - 180 days	(5 - 6 months)	26	24	27	25	32	29	28	23
181 - 270 days	(7 - 9 months)	34	22	31	30	25	35	36	31
> 270 days	(> 9 months)	38	18	12	16	21	18	22	22
Civil RALJ:	# of Cases	45	39	31	31	33	30	34	39
Age (days)									
Median (50 perc	entile)	102	140	157	107	94	152	120	125
95 percentile		356	1107	1199	1289	1380	1472	1564	1655
# of Cases in Age Inte									
0 - 60 days	(0 - 2 months)	15	5	10	12	7	7	10	7
61 - 120 days	(3 - 4 months)	14	11	2	8	12	3	7	10
121 - 180 days	(5 - 6 months)	7	12	9	3	6	12	5	7
181 - 270 days	(7 - 9 months)	5	4	3	1	2	1	2	3
> 270 days	(>9 months)	4	7	7	7	6	7	10	12

^{*} Reflecting all documents received by 04/15/2012.

 $Table\ 6.\ Seattle\ vs.\ Regional\ Justice\ Center\ (KNT):\ Filing,\ Resolution,\ Pending\ Caseload\ (\%)$

	Q1	/11	Q2	/11	Q3	/11	Q4	/11	Q1	/12
	SEA	KNT								
Filings Total	64%	36%	64%	36%	65%	35%	64%	36%	65%	35%
(excl. filings with clerk)										
Criminal (excl. RALJ)	56%	44%	55%	45%	56%	44%	54%	46%	59%	41%
General Civil (excl. RALJ)	58%	42%	57%	43%	59%	41%	58%	42%	59%	41%
Domestic	60%	40%	63%	37%	64%	36%	64%	36%	62%	38%
Probate	79%	21%	77%	23%	79%	21%	79%	21%	79%	21%
Guardianship	68%	32%	63%	37%	60%	40%	65%	35%	57%	43%
Adoption	74%	26%	75%	25%	81%	19%	73%	27%	81%	19%
Paternity	50%	50%	42%	58%	47%	53%	45%	55%	48%	52%
Mental Illness	100%		100%		100%		100%		100%	
Juvenile Dependency	54%	46%	44%	56%	43%	57%	50%	50%	52%	48%
Juvenile ARY/CHINS	64%	36%	54%	46%	42%	58%	42%	58%	46%	54%
Juvenile Truancy	46%	54%	49%	51%	31%	69%	32%	68%	40%	60%
Juvenile Offender	100%		100%		100%		100%		100%	
Criminal RALJ	93%	7%	95%	5%	92%	8%	88%	12%	96%	4%
Civil RALJ	87%	13%	79%	21%	90%	10%	89%	11%	67%	33%
Resolution Total	65%	35%	64%	36%	65%	35%	65%	35%	65%	35%
(excl. filings with clerk)										
Criminal (excl. RALJ)	63%	37%	61%	39%	60%	40%	59%	41%	56%	44%
General Civil (excl. RALJ)	57%	43%	57%	43%	59%	41%	59%	41%	59%	41%
Domestic	64%	36%	62%	38%	62%	38%	65%	35%	60%	40%
Probate	79%	21%	78%	22%	79%	21%	78%	22%	79%	21%
Guardianship	56%	44%	69%	31%	60%	40%	61%	39%	62%	38%
Adoption	75%	25%	70%	30%	80%	20%	70%	30%	81%	19%
Paternity	55%	45%	48%	52%	50%	50%	45%	55%	49%	51%
Mental Illness	100%		100%		100%		100%		100%	
Juvenile Dependency	66%	34%	37%	63%	39%	61%	47%	53%	40%	60%
Juvenile ARY/CHINS	57%	43%	52%	48%	38%	62%	55%	45%	43%	57%
Juvenile Truancy	47%	53%	37%	63%	60%	40%	56%	44%	38%	62%
Juvenile Offender	100%		100%		100%		100%		100%	
Criminal RALJ	80%	20%	98%	2%	92%	8%	96%	4%	94%	6%
Civil RALJ	100%		100%		77%	23%	100%		75%	25%
Pending Total	68%	32%	67%	33%	67%	33%	66%	34%	67%	33%
(excl. filings with clerk)										
Criminal (excl. RALJ)	53%	47%	52%	48%	50%	50%	48%	52%	51%	49%
General Civil (excl. RALJ)	70%	30%	70%	30%	70%	30%	70%	30%	69%	31%
Domestic	60%	40%	60%	40%	61%	39%	60%	40%	61%	39%
Probate	88%	12%	85%	15%	85%	15%	85%	15%	86%	14%
Guardianship	66%	34%	61%	39%	61%	39%	64%	36%	61%	39%
Adoption	71%	29%	74%	26%	74%	26%	78%	22%	78%	22%
Paternity	52%	48%	47%	53%	46%	54%	45%	55%	45%	55%
Mental Illness	100%		100%		100%		100%		100%	
Juvenile Dependency	65%	35%	60%	40%	58%	42%	56%	44%	65%	35%
Juvenile ARY/CHINS	85%	15%	76%	24%	72%	28%	64%	36%	69%	31%
Juvenile Truancy	66%	34%	76%	24%	63%	37%	49%	51%	46%	54%
Juvenile Offender	100%		100%		100%		100%		100%	
Criminal RALJ	93%	7%	92%	8%	92%	8%	89%	11%	90%	10%
Civil RALJ	94%	6%	85%	15%	90%	10%	88%	12%	85%	15%

Reflecting all documents received by 04/15/2012.

Table 7. Quarterly Utilization of Pro Tem Judges/Commissioners (1)

Category	Q3/09	Q4/09	Q1/10	Q2/10	Q3/10	Q4/10	Q1/11	Q2/11	Q3/11	Q4/11	Q1/12
Grand Total	1246	1407	884	1466	1029	1337	932	1354	850	1157	869
Paid hours	1246	1407	884	1466	1029	1337	932	1354	850	1157	869
Donated hours											
Judge FTE Equivalent (3)	2.8	3.1	2.0	3.3	2.3	3.0	2.1	3.0	1.9	2.6	1.9
By Work Type											
On Trial/Hearings	1077	1133	757	1282	859	1103	773	1110	552	856	367
On Preparation	169	274	127	184	168	235	159	200	151	250	231
Other or Unspecified Activity	0	0	0	0	2	0	0	43	147	51	272
By Case Type											
Criminal	1	43	6	20	0	62	43	23	0	14	17
Civil	807	767	397	570	541	692	590	654	487	501	266
Domestic	264	238	97	331	162	297	129	414	220	409	426
Probate	0	0	0	0	0	0	0	0	0	0	0
Guardianship	0	0	0	0	0	0	0	0	0	0	0
Adoption	0	0	0	0	0	0	0	0	0	0	0
Paternity	0	0	0	0	0	0	0	0	0	0	0
Mental Illness	0	0	0	0	0	0	0	0	0	0	0
Juvenile Dependency	48	90	78	59	69	47	34	34	79	178	138
Juvenile Truancy	20	24	108	87	43	30	54	84	24	0	0
Juvenile Offender	107	246	199	204	214	211	83	139	39	54	23
Other or Unspecified	0	0	0	195	0	0	0	7	0	0	0
By Calendar Type											
Criminal Plea	0	0	0	0	0	0	35	19	0	14	17
Criminal Trial	1	0	0	0	0	0	52	0	0	0	0
Civil Trial	190	113	28	29	30	66	0	22	83	20	25
Individual Calendar	0	0	0	0	0	0	0	0	0	0	0
Family Law	310	543	173	392	290	429	279	426	227	405	426
Ex Parte	323	163	186	292	273	316	234	343	312	206	133
Mental Illness	131	64	51	55	51	81	66	145	45	262	108
Juvenile Dependency	89	117	104	158	118	109	89	147	95	192	131
Juvenile CHINS/ARY	0	0	0	0	0	0	0	0	0	0	0
Juvenile Truancy	20	24	108	87	43	30	54	80	30	0	7
Juvenile Offender	107	246	199	204	214	211	83	139	39	44	23
Other or Unspecified	76	139	37	249	9	96	41	33	21	0	0
By Reason											
Congestion	287	283	67	612	222	303	227	164	159	306	125
Medical Coverage	195	240	180	134	132	215	255	91	114	134	73
Vacation	649	599	425	529	547	623	319	672	314	603	451
Training	95	213	135	424	129	196	131	155	227	85	191
Judicial Conference	0	0	0	12	0	0	0	272	0	0	0
Others	20	73	78	0	0	0	0	0	36	27	29

The statistics on Pro Tem judge/commissioner use provide information on the external help the court has obtained in order to handle the workload. The data are collected on the time sheet for compensation (therefore it does not include unpaid volunteering or visiting judges/commissioners). The database on Pro Tem judges/commissioners is managed by the Administrative Services Department (ASD) of King County Superior Court. The Pro Tem total hours presented in this section are provided quarterly by ASD.

 ⁽¹⁾ This table is based on the time sheet for compensation
 (2) Judge FTE Equivalent = # of hours / [7.5 hours/day * 20 days/month * 3 months] = # of hours/450.

Table 8. Family Law Activity

	1			П			1							
	3RD Q	TR, 2010	4TH Q	TR, 2010	1ST QT	R, 2011	2ND Q	TR, 2011	3RD Q	ΓR, 2011	4TH Q	R, 2011	1ST QT	R, 2012
SEATTLE	HRGS	ORDS	HRGS	ORDS	HRGS	ORDS	HRGS	ORDS	HRGS	ORDS	HRGS	ORDS	HRGS	ORDS
FAM.LAW	911	2366	938	2091	958	2169	869	2152	769	2220	765	2096	686	2255
DAILY AVG.	15	39	15	34	16	36	14	35	13	36	13	34	11	37
PATERNITY	691	1978	775	2036	831	1944	669	1763	465	1900	476	1602	523	1727
DAILY AVG.	11	32	13	33	14	32	11	29	8	31	8	26	9	28
DOM. VIOL.	483	589	474	543	474	571	448	529	354	497	303	477	309	498
DAILY AVG.	8	10	8	9	8	9	7	9	6	8	5	8	5	8
	3RD Q	TR, 2010	4TH Q	TR, 2010	1ST QT	R, 2011	2ND Q	TR, 2011	3RD Q	ΓR, 2011	4TH Q1	R, 2011	1ST QT	R, 2012
KENT	HRGS	HRGS	HRGS	ORDS	HRGS	ORDS	HRGS	ORDS	HRGS	ORDS	HRGS	ORDS	HRGS	ORDS
FAM.LAW	646	1903	552	1568	562	1734	535	1745	519	1913	620	1759	808	1955
DAILY AVG.	11	31	9	26	9	28	9	29	9	31	10	29	13	32
PATERNITY	480	1583	443	1427	414	1340	361	1336	321	1281	380	1247	442	1279
DAILY AVG.	8	26	7	23	7	22	6	22	5	21	6	20	7	21
DOM. VIOL.	402	496	393	477	408	519	360	491	373	571	381	512	373	467
DAILY AVG.	7	8	6	8	7	9	6	8	6	9	6	8	6	8
	3RD Q	TR, 2010	4TH Q	TR, 2010	1ST QT	R, 2011	2ND Q	TR, 2011	3RD Q	ΓR, 2011	4TH QT	R, 2011	1ST QT	R, 2012
	HRGS	ORDS	HRGS	ORDS	HRGS	ORDS	HRGS	ORDS	HRGS	ORDS	HRGS	ORDS	HRGS	ORDS
GRAND														
TOTAL	3613	8915	3575	8142	3647	8277	3242	8016	2801	8382	2925	7693	3141	8181
OVERALL														
DAILY AVG.	59	146	59	133	60	136	53	131	46	137	48	126	51	134

The statistics on family law and Ex Parte activity are obtained directly from SCOMIS using the appropriate docket codes.

Table 9. Ex Parte Activity

SEATTLE	1ST QT	R, 2011	2ND QTR, 2011		3RD QTR, 2011		4TH QT	R, 2011	1ST QTR, 2012	
	HRGS	ORDS	HRGS	ORDS	HRGS	ORDS	HRGS	ORDS	HRGS	ORDS
ADOP/PAT	91	301	120	337	169	328	191	532	86	233
DOM. VIOL.	7	335	9	341	38	330	29	301	21	355
OTH. CIVIL	419	843	361	795	429	552	360	562	327	589
DOMESTIC	891	2392	832	2470	1019	2227	889	2507	762	2163
PROB/GDN	1407	2635	1293	2582	1298	2248	1114	2205	1116	2502
SUBTOTAL	2815	6506	2615	6525	2953	5685	2583	6107	2312	5842
DAILY AVG.	46	107	43	107	48	93	42	100	38	96

SEATTLE VIA CLERK	1ST QTR, 2011		2ND QT	2ND QTR, 2011		3RD QTR, 2011		4TH QTR, 2011		1ST QTR, 2012	
(starting Jan 2009)		ORDS		ORDS		ORDS		ORDS		ORDS	
ADOP/PAT		137		174		161		216		118	
DOM. VIOL.		5		2		3		3		3	
OTH. CIVIL		5990		8377		8644		8168		7957	
DOMESTIC		884		1172		1299		1232		1220	
PROB/GDN		684		666		714		690		715	
SUBTOTAL		7700		10391		10821		10309		10013	
DAILY AVG.		126		170		177		169		164	

SEATTLE	1ST QTR, 2011		2ND QTR, 2011		3RD QTR, 2011		4TH QTR, 2011		1ST QTR, 2012		
MAIL-IN		ORDS									
ADOP/PAT		3		2		4		2		2	
DOM. VIOL.		0		0		0		0		0	
OTH. CIVIL		243		218		189		153		142	
DOMESTIC		50		42		47		55		28	
PROB/GDN		94		116		68		63		84	
SUBTOTAL		390		378		308		273		256	
DAILY AVG.		6		6		5		4		4	

Note: Ex Parte via Clerk started in January 2009.

Table 9 (cont). Ex Parte Activity

KENT	1ST QT	R, 2011	2ND QT	2ND QTR, 2011		3RD QTR, 2011		R, 2011	1ST QTR, 2012	
	HRGS	ORDS	HRGS	ORDS	HRGS	ORDS	HRGS	ORDS	HRGS	ORDS
ADOP/PAT	40	136	46	141	38	124	84	221	19	72
DOM. VIOL.	2	437	1	378	3	486	3	382	3	432
OTH. CIVIL	328	901	314	1091	291	628	311	520	272	411
DOMESTIC	441	1478	482	1683	481	1596	437	1548	425	1432
PROB/GDN	418	951	425	873	427	874	435	855	375	837
SUBTOTAL	1229	3903	1268	4166	1240	3708	1270	3526	1094	3184
DAILY AVG.	20	64	21	68	20	61	21	58	18	52

KENT VIA CLERK	1ST QT	R, 2011	2ND QT	R, 2011	3RD QT	R, 2011	4TH QT	R, 2011	1ST QT	R, 2012
(starting Jan 2009)		ORDS		ORDS		ORDS		ORDS		ORDS
ADOP/PAT		74		39		40		37		37
DOM. VIOL.		1		0		2		3		1
OTH. CIVIL		3566		1654		1242		1104		1196
DOMESTIC		446		350		336		363		331
PROB/GDN		269		252		234		242		118
SUBTOTAL		4356		2295		1854		1749		1683
DAILY AVG.		71		38		30		29		28
KENT	1ST QT	R, 2011	2ND QTR, 2011		3RD QTR, 2011		4TH QT	R, 2011	1ST QTR, 2012	
MAIL-IN		ORDS		ORDS		ORDS		ORDS		ORDS
ADOP/PAT		2		1		2		1		0
DOM. VIOL.		0		0		0		1		0
OTH. CIVIL		62		60		63		32		64
DOMESTIC		23		28		16		18		25
PROB/GDN		48		26		29		33		25
SUBTOTAL		135		115		110		85		114
DAILY AVG.		2		2		2		1		2

ALL SEATTLE	ALL SEATTLE 1ST QTR, 2011		2ND QTR, 2011		3RD QT	R, 2011	4TH QT	R, 2011	1ST QTR, 2012	
KENT and EASTSIDE	HRGS	ORDS	HRGS	ORDS	HRGS	ORDS	HRGS	ORDS	HRGS	ORDS
GRAND										
TOTAL	4044	22991	3883	23871	4193	22487	3853	22050	3406	21093
DAILY										
AVERAGE	66.3	376.9	63.7	391.3	68.7	368.6	63.2	361.5	55.8	345.8

Note: Ex Parte via Clerk started in January 2009.

Appendix Glossary and Definition

General Definition

Active Status

A case is active if it is not on suspense status (see Suspense Status).

Case

A case is defined as a filing with an assigned case number (or a case number plus a defendant connection code in pre-1990 criminal filings).

Completion

A case is completed when dispositive document is filed with the court following resolution.

Jury Trial

A hearing is reported as a jury trial if the jury is impaneled.

New Case

A new case is an original filing with new case number assigned.

Non-Jury Trial

A hearing is reported as a non-jury trial if an opening statement is made, waived, or reserved. A juvenile fact finding hearings is reported as a non-jury trial.

Pending Case

A case is defined as pending if it is unresolved and active (not in suspense).

Reactivated Case

A case returns to active status from suspense status during the reporting period.

Re-opened Cases

A case is re-opened if it has been previously completed but returns to the court for supplement or change of the original case resolution. A re-opened case does not have a new case number. Only resolved cases can be "re-opened". (Note: measurement not available as of July 1996. SCOMIS capacity may exist after conversion to DB2 in the future).

Resolution

A case is resolved if all issues in the complaint are fully adjudicated.

Suspended Case

A case is placed in suspense status from active status during the reporting period.

Suspense Status

A case is on suspense status if it is on warrant, appeal, stay, mediation, arbitration ("Deferred Prosecution" is not a suspense status, but is treated as a resolution).

Trial

A hearing set before a judge or jury in which all the issues in the case are meant to be resolved . A trial normally includes opening statements to the court or jury stating what the evidence will show, introduction of witnesses and exhibits for direct and cross examination, final arguments to the court or jury in which counsel argue both the evidence and the law, and judgment by the court or jury stating what the facts of the case are and what law applies to the facts. In a jury case, it also includes the selection of the jury. A trial can be held

for one or more cases. A single trial may be held to adjudicate more than one case (as defined above).

Post-resolution Modifications

In this report, we also report the post-resolution modifications for case type 3 (domestic) and 5 (paternity). These numbers are based on the tracks (DMOD and DTBA) opened after the original resolution date (i.e., if the track beginning date is after the resolution date).

Section I. Filing Activity

Additional Filings with Clerk

Filings with clerk without assigning a SCOMIS case number. This reporting category consists of search warrants, wire taps, extradition, oaths and orders pertaining to Pro Tem judge/commissioners/Court

Reporters/Bailiffs, and other "non-case" filings as recorded under 12050 system.

Annual Filings

Total number of new case filings during the calendar year (January 1 to December 31).

Adoption Cases

This reporting category includes the following "cause-of-action" codes within SCOMIS case type 5:

Relinquishment (REL)

Termination of Parent/Child Relationship (TER)

Adoption (ADP)

Miscellaneous (MSC)

Name Change - Confidential (CHN)

Initial Pre-Placement Report Filed with Clerk (PPR)

General Civil Cases

"General Civil" cases include all civil matters other than Domestic, Probate, Guardianship, Adoption, Paternity and appeals from courts of limited jurisdiction and "Matters Filed with Clerk". "Genera civil" cases include small claims as identified by the "Small Claim Track". This reporting category includes the following "cause-of-action" codes within SCOMIS case type 2:

Administrative Law Review (ALR)

Change of Name - Non-Confidential (CHN)

Collection (COL)

Commercial (COM)

Condemnation (CON)

Domestic Violence Protection (DVP)

Emancipation of Minor (EOM)

Foreclosure (FOR)

Civil Harassment (HAR)

Injunction (INJ)

Other Malpractice (MAL)

Medical Malpractice (MED)

Meretricious Relationship (MER)

Malicious Harassment (MHA)

Miscellaneous (MSC)

Minor Settlement (MST) - as of 10/1/96, under Guardianship

Petition of Civil Commitment- Sexual Predator (PCC)

Property Fairness (PFA)

Personal Injury (PIN)

Property Damage (PRP)

Quiet Title (QTI)

Small Claims (LCA/LCI on "Small Claim Track")

Seizure of Property from the Commission of a Crime (SPC)

Seizure of Property Resulting from a Crime (SPR)

Tort Motor Vehicle (TMV)

Tort Other (TTO)

Unlawful Detainer (UND)

Wrongful Death (WDE)

Writ of Habeas Corpus (WHC)

Miscellaneous Writ (WMW)

Writ of Mandamus (WRM)

Writ of Restitution (WRR)

Writ of Review (WRV)

Civil RALJ Cases

Civil appeals from courts of limited jurisdiction (excluding small claims as identified by the "Small Claim Track"). Civil RALJ includes the following "cause-of-action" reporting categories:

Lower Court Appeal - Civil and "Not a Small Claim" Lower Court Appeal - Infraction and "Not a Small Claim"

Note: The Civil RALJ cases are determined based on both SCOMIS "cause-of-action" code (LCA and LCI) within SCOMIS case type 2 and the "Small Claim Track".

Criminal Cases (excl. RALJ)

Adult criminal cases, excluding appeals from courts of limited jurisdiction. This reporting category includes the following crime categories within SCOMIS case type 1:

Homicide

Sex Crime

Robbery

Assault

Theft/Burglary

Motor Vehicle Theft

Controlled Substance

Other Felony

Others (Misdemeanor, Non-charge Case)

Criminal RALJ Cases

Criminal appeals from courts of limited jurisdiction. This reporting category includes all SCOMIS case type 1 cases that have an appeal from lower court field of "Yes"

Domestic Cases

This reporting category includes the following "cause-ofaction" codes within SCOMIS case type 3:

Annulment – Invalidity (INV)

Child Custody (CUS)

Dissolution With Children Of The Marriage (DIC)

Dissolution With No Children Of The Marriage (DIN)

Dissolution of Domestic Partnership - With Children (DPC)

Dissolution of Domestic Partnership - With No Children (DPN)

Foreign Judgment (FJU)

Invalidity - Domestic Partnership (INP)

Mandatory Wage Assignment (MWA)

Miscellaneous (MSC)

Modification (MOD)

Modification – Support Only (MDS) Out-Of-State Child Custody (OSC)

Parenting Plan / Child Support (PPS)
Reciprocal, Respondent In-County (RIC)

Reciprocal, Respondent Out-of-County (ROC)

Legal Separation (SEP)

Legal Separation - Domestic Partnership (SPD)

Guardianship Cases

This reporting category includes the following "cause-ofaction" codes within SCOMIS case type 4:

Guardianship/Estate (G/E)

Guardianship (GND)

Limited Guardianship (LGD) Minor Settlement (MST)

Juvenile ARY/CHINS Cases

Juvenile dependency cases, excluding truancy cases and DEP cause code. This reporting category includes following "cause-of-action" codes within SCOMIS case type 7:

Alternative Residential Placement (ARP)

At-Risk Youth (ARY)

Child in Need of Service (CNS)

Termination (TER)

Juvenile Dependency Cases

This reporting category includes following "cause-of-action" codes within SCOMIS case type 7:

Dependency (DEP)

Juvenile Offender Cases

This reporting category includes the following crime categories in SCOMIS case type 8:

Homicide

Sex Crime

Robbery

Assault

Theft/Burglary

Motor Vehicle Theft

Controlled Substance

Other Felony

Others (Misdemeanor, Non-charge Case)

Juvenile Truancy Cases

Mandatory truancy filings started on 10/01/1995. This reporting category includes the following "cause-of-action" code within SCOMIS case type 7:

Truancy (TRU)

Matters Filed with Clerk

Filings with clerk (case numbers assigned), but requiring little or no judicial action. This reporting category includes the following "cause-of-action" codes within SCOMIS case type 2:

Abstract of Judgment (ABJ)

Foreign Judgment (FJU)

Tax Warrant (TAX)

Transcripts of Judgment (TRJ)

Mental Illness Cases

This reporting category includes all "cause-of-action" codes within SCOMIS case type 6:

Alcoholic Treatment (ALT)

Mental Illness - Adult (MI)

Mental Illness - Juvenile (MIJ)

Paternity Cases

This reporting category includes the following "cause-ofaction" codes within SCOMIS case type 5:

Modification (MOD)

Paternity (PAT)

Paternity/URESA/UIFSA (PUR)

Probate Cases

This reporting category includes the following "cause-ofaction" codes within SCOMIS case type 4:

Absentee (ABS)

Disclaimer (DSC)

Estate (EST)

Foreign Will (FNW) Miscellaneous (MSC)

Non-Probate Notice to Creditors (NNC)

Will Only (WLL)

Total Cases

New cases with case numbers assigned, excluding "Matters Filed with Clerk" and "Additional Filings with Clerk".

Year-to-Date Filings

Total number of new filings since the beginning of calendar year (January 1) to the end of reporting period.

Section II. Resolution Category

Adoption - Resolved by Trial

Court Decision after Non-Jury Trial (CDAT)

Adoption - Uncontested

Consolidated Case (CONS) Uncontested Resolution (UNDS)

Adoption - Settlement/Dismissal

Closed by Court Order after a Hearing (CLCO) Dismissal without Trial (DSM) Dismissal after Non-Jury Trial Commencement (DAT) Settled after Non-Jury Trial Commencement (SAT) Settled by Parties/Agreed Judgment (STPR)

Adoption - Closure by Clerk

Dismissal/Closure by Clerk (DSCK)

Adoption - Others

Change of Venue/Jurisdiction (CHV) Other Non-specified Resolutions

Civil - Resolved by Jury Trial

Jury Verdict after Trial (JVAT)

Civil - Resolved by Non-Jury Trial

Court Decision after Non-Jury Trial (CDAT)

Civil - Summary Judgment

Summary Judgment (SMJG)

Civil - Default/Uncontested

Consolidated Case (CONS) Default Judgment (DFJG) Uncontested Resolution (UNDS)

Civil - Arbitration

Settle by Arbitration (ARBA)

Civil - Settlement/Dismissal

Closed by Court Order after a Hearing (CLCO)
Dismissal after Non-Jury Trial (DAT)
Dismissal after Jury Trial (DJT)
Dismissal (DSM)
Settled after Non-Jury Trial Commencement (SAT)
Settled after Jury Trial Commencement (SJT)
Settled by Parties/Agreed Judgment (STPR)

Civil - Closure by Clerk

Dismissal/Closure by Clerk (DSCK)

Civil - Others

Transferred to Federal bankruptcy Court (BANK) Change of Venue/Jurisdiction (CHV) Other Non-specified Resolutions

Civil RALJ - RALJ Decision

Court Decision to Affirm Appeal/review (CDTA) Court Decision to Modify Appeal/Review (CDTM) Court Decision to Reverse Appeal/review (CDTR)

Civil RALJ - Dismissal

Dismissal and Remand of Appeal/Review (DSRM)

Civil RALJ - Others

Other Non-specified Resolutions

Comparison with Court Standard

Percentage of cases actually falling within the Court's standard benchmark.

Court Standard

Benchmarks set by a state advisory committee and adopted by the court indicating percentage of cases to be resolved at certain age (in months, 1 month = 30 days as used in the Advisory Case Processing Time Standard as published in the Court Rule).

Court standard is based on timelines as suggested by State Advisory Committee. For a case type with no time standard, the standard for a similar case type is adopted if appropriate.

Criminal: 90% by 4 months, 98% by 6 months, 100% by 9 months.

Civil: 90% by 12 months, 98% by 18 months, 100% by 24 months

Domestic: 90% by 8 months, 98% by 10 months, 100% by 14 months.

Probate/Guardianship: 90% by 8 months, 98% by 18 months, 100% by 36 months.

Adoption/Paternity: 90% by 8 months, 98% by 10 months, 100% by 14 months.

Mental Illness/Juvenile Truancy: No standard yet.

Juvenile Dependency: 90% by 8 months, 98% by 10 months, 100% by 14 months.

Juvenile Offender: 90% by 4 months, 98% by 6 months, 100% by 9 months.

Criminal RALJ/Civil RALJ: 90% by 4 months, 98% by 5 months, 100% by 6 months.

Criminal - Resolved by Jury Trial

Acquittal by Jury (AQJV) Convicted - Jury Verdict after Trial (CVJV)

Criminal - Resolved by Non-Jury Trial

Acquittal by Court (AQCT)

Convicted - Court Decision after Non-Jury Trial (CVCT)

Criminal - Resolved by Guilty Plea

Guilty Plea (GP)

Guilty Plea after Non-Jury Trial Commencement (GPAT)
Guilty Plea after Jury Trial Commencement (GPJT)

Criminal - Dismissal

Dismissal after Non-Jury Trial Commencement (DAT) Dismissal after Jury Trial Commencement (DJT) Dismissal (DSM)

Criminal - Others

Change of Venue (CHV)
Consolidated Case (CONS)
Continued Order of Prosecution with Completion (CTOP)*
Deferred Prosecution (DFPD)
Dismissal/Closure by Clerk (DSCK)
Governor's warrant (GW)
Not Guilty by Reason of Insanity (NGRI)
Uncontested Resolution (UNDS)
Waiver of Extradition (WE)
Other Non-specified Resolutions

* Note: For adult criminal cases, "CTOP" does not necessarily constitute resolution. An adult criminal case with a "CTOP" as resolution code is counted as a resolved case only if a completion code exists along with the "CTOP". If the resolution code is CTOP and there is no completion code, then the case is treated as unresolved. The primary reason for combining "CTOP" with a completion code is to determine

resolution for drug court cases (CTOP is entered in the SCOMIS resolution field as soon as a defendant enrolls in Drug Court). This rule on "CTOP" applies to adult criminal cases only.

Criminal RALJ - RALJ Decision

Court Decision to Affirm Appeal/review (CDTA) Court Decision to Modify Appeal/Review (CDTM) Court Decision to Reverse Appeal/review (CDTR)

Criminal RALJ - Dismissal

Dismissal and Remand of Appeal/Review (DSRM)

Criminal RALJ - Others

Other Non-specified Resolutions

Domestic - Resolved by Trial

Court Decision after Non-Jury Trial (CDAT)

Domestic - Default/Uncontested

Consolidated Case (CONS) Default Judgment (DFJG) Uncontested Resolution (UNDS)

Domestic - Settlement/Dismissal

Settled by Arbitration (ARBA) Closed by Court Order after a Hearing (CLCO) Dismissal after Non-Jury Trial Commencement (DAT) Dismissal (DSM) Settled after Non-Jury Trial Commencement (SAT) Settled by Parties/Agreed Judgment (STPR)

Domestic - Closure by Clerk

Dismissal/Closure by Clerk (DSCK)

Domestic - Others

Change of Venue/Jurisdiction (CHV) Summary Judgment (SMJG) Other Non-specified Resolutions

Guardianship - Guardian Appointed

Guardian Appointed (PRGA)

Guardianship - Dismissal

Closed by Court Order after a Hearing (CLCO) Dismissal (DSM)

Guardianship - Closure by Clerk

Dismissal/Closure by Clerk (DSCK)

Guardianship - Others

Change of Venue/Jurisdiction (CHV) Consolidated Case (CONS) Uncontested Resolution (UNDS) Other Non-specified Resolutions

Juvenile Dependency - Finding of Dependency

Approved Petition (APP)

Juvenile Dependency - Dismissal

Dismissal (DSM)

Juvenile Dependency - Others

Change of Venue/Jurisdiction (CHV) Consolidated Case (CONS) Transfer of Jurisdiction (TRJU) Other Non-specified Resolutions

Juvenile Offender - Resolved by Trial

Acquittal by Court (AQCT)

Convicted - Court Decision after Adjudictory Hearing

Juvenile Offender - Resolved by Guilty Plea

Guilty Plea before Adjudictory Hearing Commencement (GP)
Guilty Plea after Adjudictory Hearing Commencement (GPAT)

Juvenile Offender - Dismissal

Dismissal after Adjudictory Hearing Commencement (DAT) Dismissal (DSM)

Juvenile Offender - Others

Change of venue (CHV)
Dismissal/Closure by Clerk (DSCK)
Consolidated Case (CONS)

Continued Prosecution (CTOP) Decline of Jurisdiction (DECL) Uncontested Resolution (UNDS) Other Non-specified Resolutions

Juvenile Truancy - Finding of Truancy

Approved Petition (APP)

Juvenile Truancy - Dismissal

Dismissal (DSM)

Juvenile Truancy - Others

Change of Venue (CHV) Consolidated Case (CONS) Transfer of Jurisdiction (TRJU) Other Non-specified Resolutions

Mental Illness - Court Decision to Commit

Court Decision to Commit (CDTC)

Mental Illness - Closed by Court

Closed by Court (CLCO)

Mental Illness - Dismissal

Dismissal (DSM)

Mental Illness - Others

Change of Venue/Jurisdiction (CHV) Uncontested Resolution (UNDS) Other Non-specified Resolutions

Paternity - Resolved by Trial

Court Decision after Non-Jury Trial (CDAT)

Paternity - Summary Judgment

Summary Judgment (SMJG)

Paternity - Default/Uncontested

Consolidated Case (CONS) Default Judgment (DFJG) Uncontested Resolution (UNDS)

Paternity - Settlement/Dismissal

Settled by Arbitration (ARBA)
Closed by Court Order after a Hearing (CLCO)
Dismissal after Non-Jury Trial Commencement (DAT)
Dismissal (DSM)
Settled after Non-Jury Trial Commencement (SAT)
Settled by Partied/Agreed Judgment (STPR)

Paternity - Closure by Clerk

Dismissal/Closure by Clerk (DSCK)

Paternity - Others

Change of Venue (CHV)
Other Non-specified Resolutions

Percentile

Percent of cases resolved at a given age. For example, if resolved cases had a 98 percentile of 12 months, it means that 98% of the cases were resolved within the age of 12 months, or conversely 2% of the cases were resolved after 12 months, not counting suspense time.

Probate - Personal Representative Appointed

Non-Intervention Probate (NIP) Personal Representative Appointed (PRGA)

Probate - Dismissal

Closed by Court Order after a Hearing (CLCO) Dismissal (DSM)

Probate - Closure by Clerk

Dismissal/Closure by Clerk (DSCK)

Probate - Others

Change of Venue (CHV) Consolidated Case (CONS) Uncontested Resolution (UNDS) Other Non-specified Resolutions

Section III. Pending Caseload

Adjustment

Adjustment made because of vacating of resolutions, or change in suspense status between two reporting period.

End Pending

Total number of pending cases at the end of reporting period.

Previous Pending

Total number of pending cases at the beginning of reporting period.

Resolution Rate

Resolution rate is defined as the ratio of number of resolutions to number of new filings (i.e., number of resolutions divided by number of new filings) during the reporting period. The resolution rate measures the relative pace of resolution in relation to the pace of new filings. A resolution rate of greater than 1 indicates the number of resolutions exceeds the number of new filings.

On-review Status

Cases that have been resolved (post-resolution) but still need court resources for periodic review and other remaining outstanding issues.

Probate (EST), Paternity (PAT) and Dependency (DEP): Resolved and not completed (paternity or dependency established, but outstanding issues remain).

Guardianship (GDN,LGD,G/E): Resolved and on tracks of G1,G2,G3,GE or GD; Minor Settlement (MST): Resolved with a future hearing date.

Section IV. Age of Pending Cases

Case Age

The age of a case is the time (number of days) since the filing date, less any suspense time if applicable.

Median Age

The median age is the time that 50% of the cases are under and 50% are above the given age. For example, if pending cases have a median age of 12 months, it means that 50% of the pending cases are within the age of 12 months, and 50% of pending cases are over 12 months. The median age is more robust to cases with extreme age values than the average age.

Suspense Time

Time (days) that a case is on suspense status before its resolution. If a case has more than one suspense between filing and resolution, the suspense time is the total from all suspenses. Time on suspense status after resolution (e.g., appeals) is not counted.

Backlogged Cases

Active pending cases with an age exceeding the courtadopted time standard for each specific case type (recommended by the State Advisory Committee, see definition for *Court Standard*).