Walking Tips

Walkers have the right of way, but cars are bigger. When walking, keep these safety tips in mind:

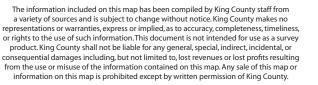
- Do your part and follow basic traffic rules.
- Make eye contact with drivers this is the best way to make sure they see you.
- Stay on sidewalks.
- Only cross at marked crosswalks or corners and do not cross if you can't make it to the other side before the light changes.
- Finally, watch out for cars and bicycles – some drivers and riders may not see or obey traffic signs or signals. Don't assume you're safe because you're in a crosswalk.

Walk 1.4 mile round trip Degree of difficulty: •00

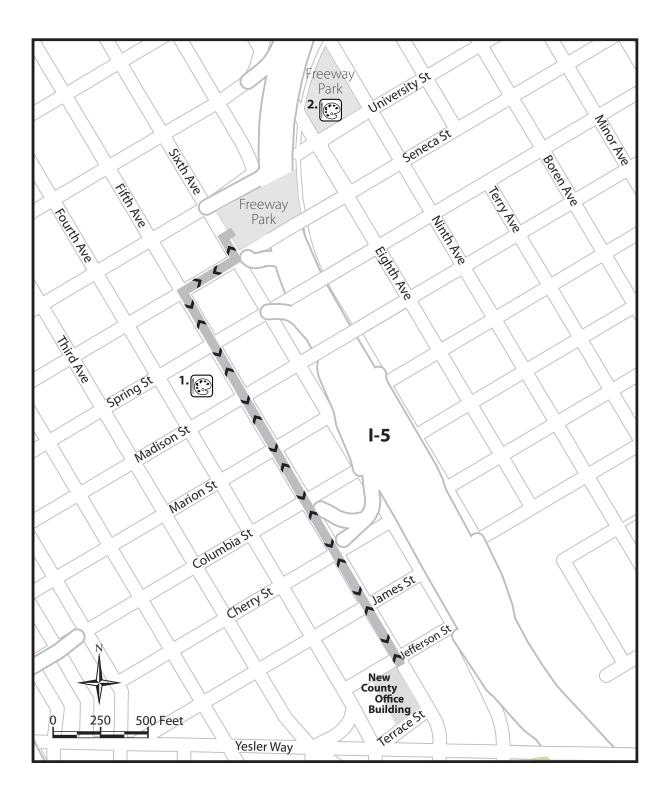


Freeway

Park








Freeway Park Walk

1.4 mile round trip Degree of difficulty:●○○

Walk location and direction



One Way Directions:

Head (N) on Fifth Ave, 7 blocks (R) on Seneca St, 1 blocks (L) into Freeway Park

Points of Interest:

- 1. Seattle Public Library, 2004 designed by Rem Koolhaas
- 2. Freeway Park Courtyard of Washington State Convention and Trade Center. "Seattle George" art in aluminum, ivy, and concrete by Lewis "Buster" Simpson in 1989.



Map created by KC DNRP/WLR GIS, Visual Communications & Web Unit File name: 0706walkFWYpark.ai wgab