FIREARM VIOLENCE IN KING COUNTY: A LOOK AT THE DATA

Tony Gomez

Violence and Injury Prevention Manager



Presentation Outline

Background

Youth firearm violence

Firearm suicide

Firearm domestic violence

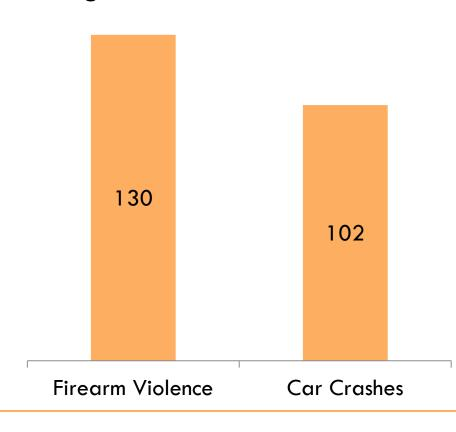
Data needs



Firearm violence is a public safety and public health issue

- More people in King County are killed each year by gun violence than car crashes
- On average, 130 people die from gun violence
- \$177 million each year in medical costs & lost productivity in King County

Average annual number of King County deaths from gun violence, 2006-2010





Firearm deaths in King County: Twice as many firearm suicides as homicides

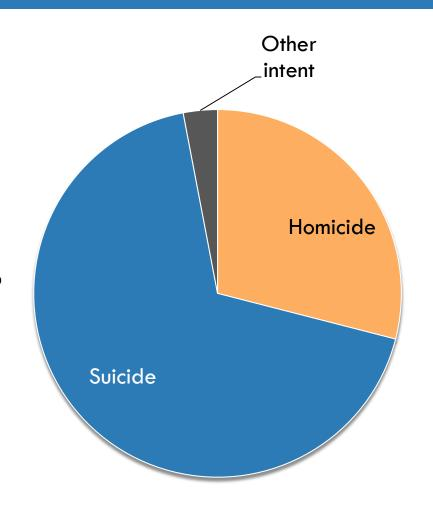
□ Homicide: 29%

□ Suicide: 68%

Other Intent: 3%

Unintentional: 0.3%

Legal intervention/undetermined: 2.7%





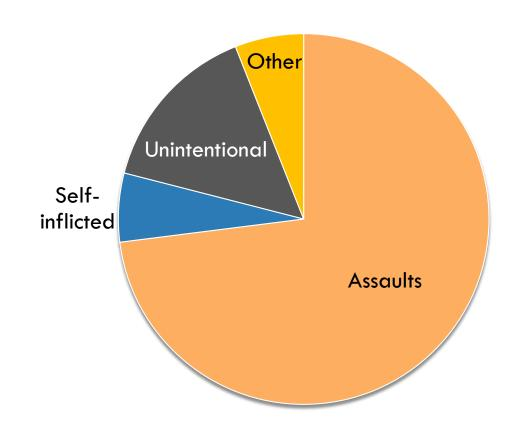
Firearm hospitalizations in King County: About 3 out of 4 due to assaults

Assaults: 73%

Self-inflicted: 6%

□ Unintentional: 15%

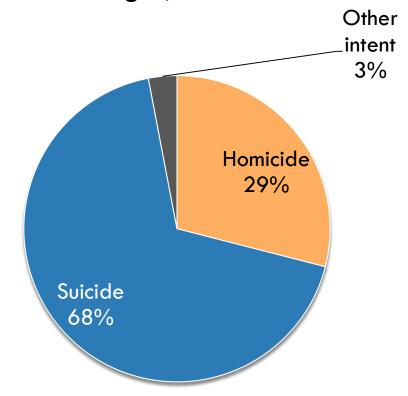
Other intent: 6%



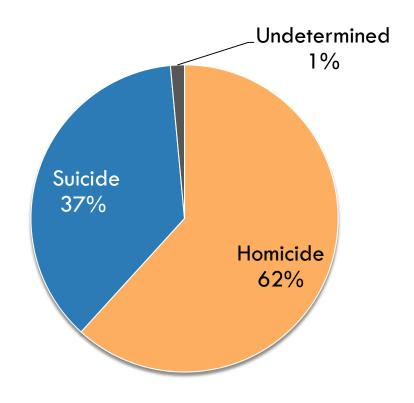


Among children, firearm homicides are more common than suicides

King County Firearm Deaths – All Ages, 2006-2010

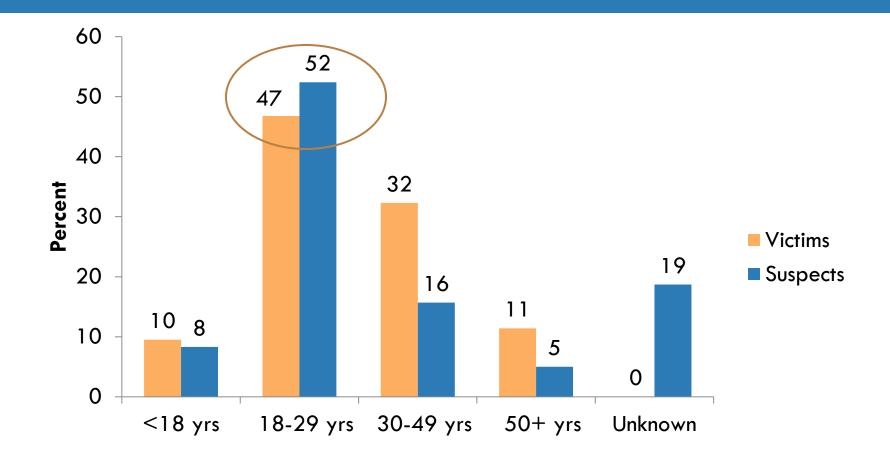


King County Firearm Deaths – Children (<18 yrs.), 1999-2012





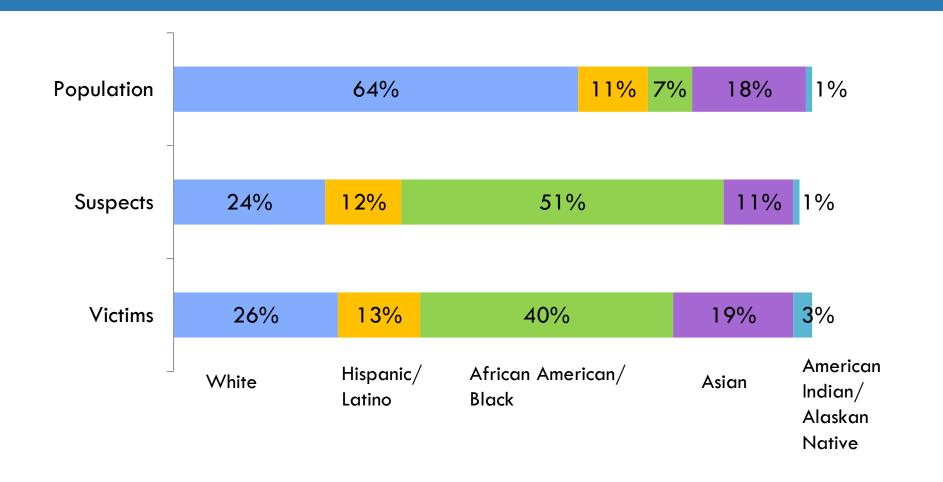
Young adults, ages 18-29, comprise about half of both firearm homicide victims and suspects





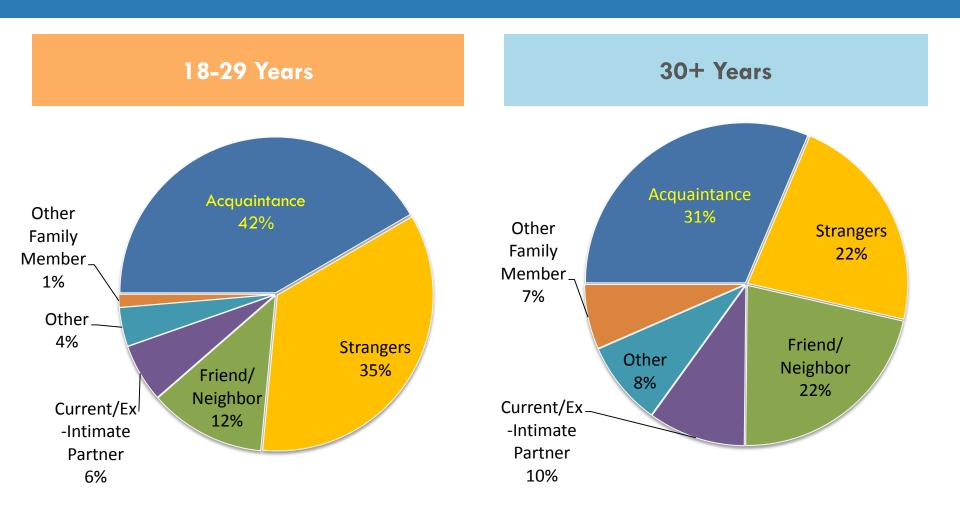
Youth Firearm Violence

Firearm homicides of 18-29 year olds disproportionately affect African American/Black and American Indian/Alaska Native young adults





Young victims more often strangers or acquaintances of suspects; closer relationships with suspects for older victims





Youth firearm homicides summary

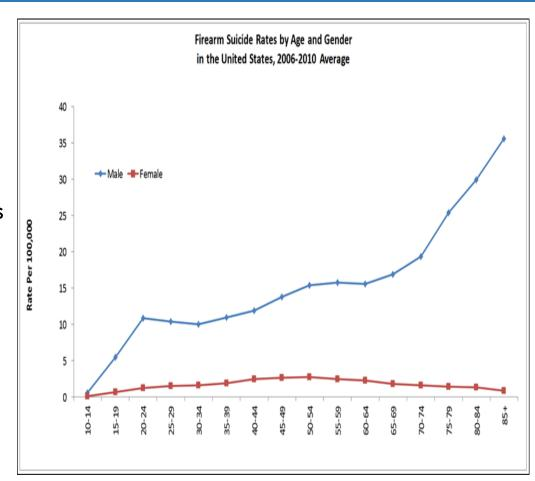
 Among children (<18 yrs), firearm homicides are more common than firearm suicides

- Young males are more likely to die from firearm homicides than young females
- Young victims more often strangers or acquaintances with suspects
- African Americans of all ages face firearm homicide rates seven times higher than whites



Pattern of firearm suicides differs from firearm homicides

- In the U.S. and King County, firearm suicide rates increase with age and are the highest among elderly men
- King County firearm suicide rates for males are eight times higher than for females
- In King County, whites &
 American Indian/Alaska Natives
 have the highest firearm suicide
 rates

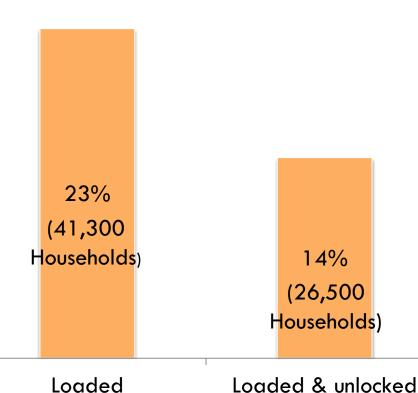




Firearm ownership and storage practices

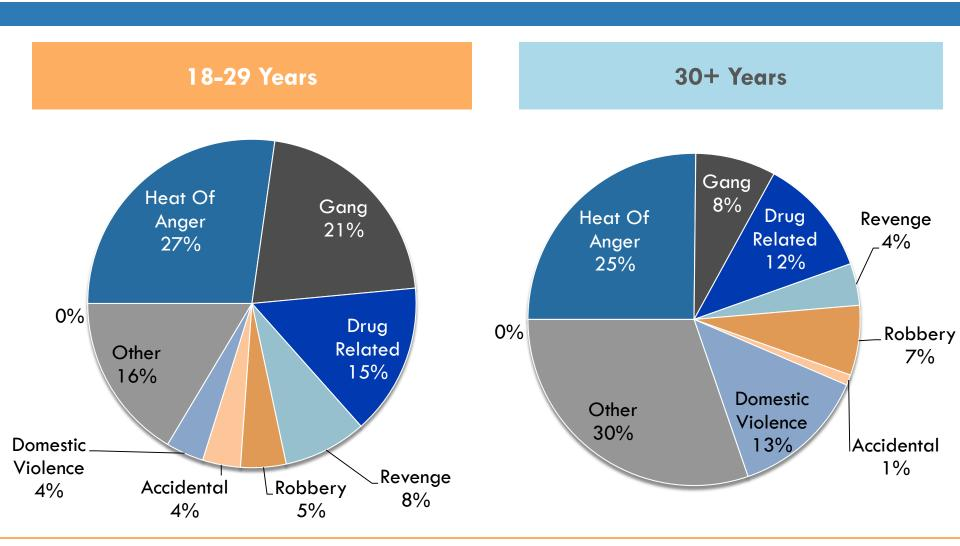
- Nearly one-quarter of King County households have firearms
- Firearms valued at over \$4 million were reported stolen in Washington in 2012
- Statewide 84 incidents involving a firearm in school system during 2011-2012 school year
- Risk of completed firearm suicide among King County youth <18 years is 9.2 times higher when firearms are stored unlocked







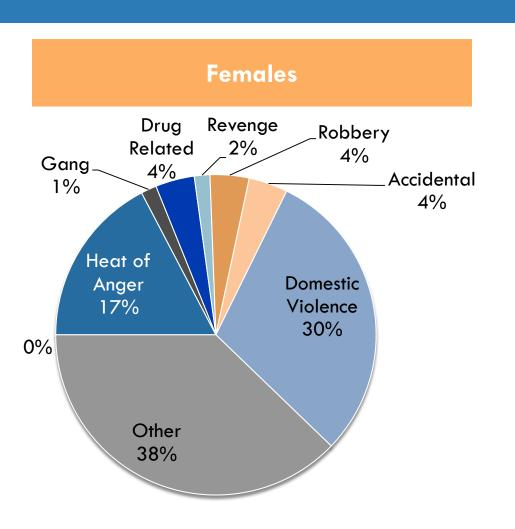
Total motives/crime classifications of firearm homicides by victim age

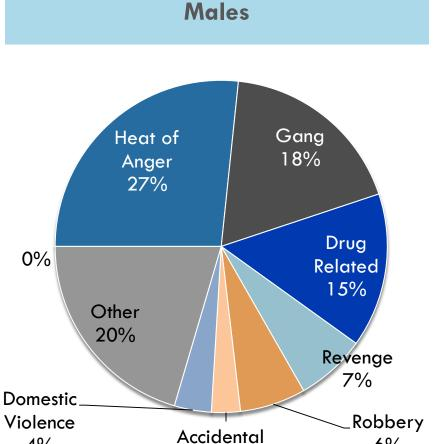




Total motives/crime classifications of firearm homicides by victim gender

4%





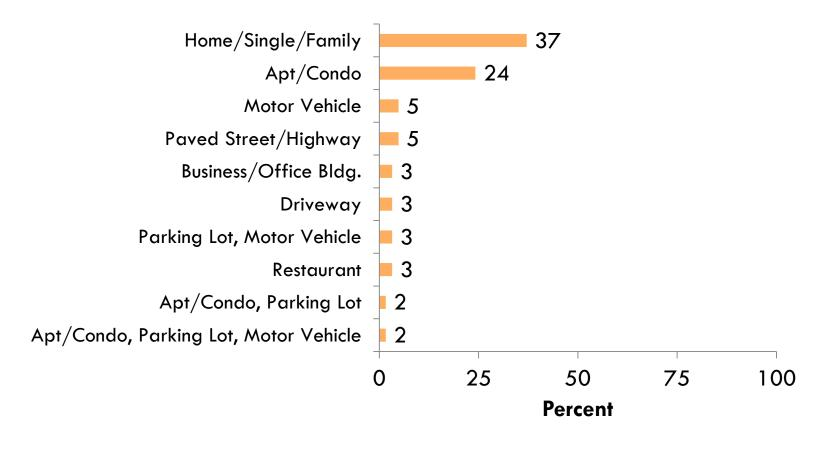
3%



6%

Over 60% of domestic violence firearm homicides occurred in a private residence

10 Leading Locations - Domestic Violence Firearm Homicides





Domestic violence firearm homicides summary

- □ Domestic violence was reported as a motive 3 times more often among victims older (≥ 30 yrs.) than younger victims
- Domestic violence is reported as a motive more often in incidents involving female than male firearm homicide victims
- Majority (~60%) of domestic violence firearm homicides occurred in a private residence



Data needs for prevention efforts

- Contextual information to understand circumstances of incidents and identify risk factors
 - What individual- and community-level factors lead to patterns of suicide and homicide?
- Details on prior histories of violence or interactions with law enforcement
 - Individual information may be available through law enforcement or court records; often cannot be shared due to legal restrictions
- Systematic, standardized data collection and sharing mechanisms



Key findings – firearm violence in King County

- Magnitude and pattern of firearm homicide and suicide deaths are different
 - Rate of firearm suicide is two times higher than firearm homicides
- Firearm homicides impact male youth of color
- Firearm suicide affect older adult white males
- "Heat of Anger" is the leading firearm homicide motivation for all ages, while domestic violence is an increased factor among victims 30 years and older
- Domestic violence is reported as the motive more commonly among female firearm homicide victims and primarily occurred in a private residence
- Limited contextual information to understand circumstances of incident and presence of risk factors (e.g. suspect criminal history or firearm ownership)



Thank You.

Acknowledgements

Washington State Attorney General's Office

Homicide Investigation Tracking System Program Staff

Public Health – Seattle & King County

Prevention Division, Injury and Violence Prevention Unit

Assessment, Policy Development and Evaluation Unit



Data sources for this presentation

Data Source	Provider	Limitations
Death Certificates	WA State Department of Health	Limited information on perpetrator or incident circumstances
Comprehensive Hospital Abstract Reporting System (CHARS)	WA State Department of Health	Emergency department visits not included; inpatient discharge information (not medical record)
Medical Examiner Data	King County Medical Examiner's Office	Deaths based on occurrence rather than residence; includes non-residents of King County
Homicide Investigation Tracking System (HITS)	WA State Attorney General's Office	Limited information on suicides
Child Death Review	Public Health — Seattle & King County	Case series; limited to deaths under 18 years of age



Seattle PD and King County Sheriff's Office cover over 70% of firearm homicide occurrences

Firearm Homicide Occurrences by Law Enforcement Agency Jurisdiction — King County, WA, 2001-2012

